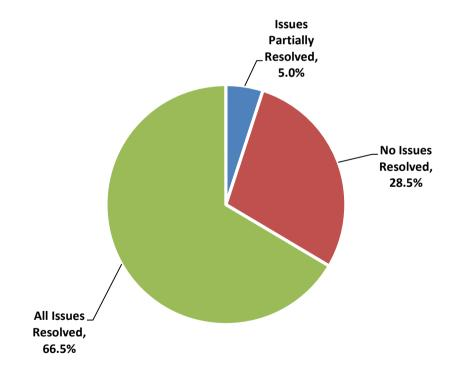
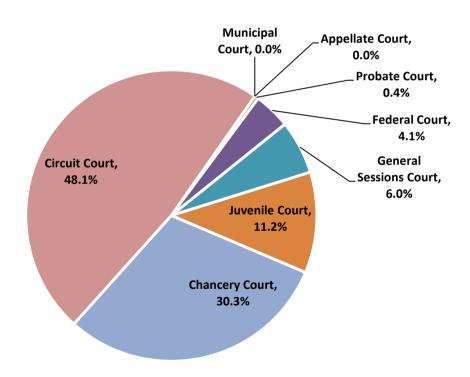
Issues Resolved Apr. 1, 2019 - Jun. 30, 2019

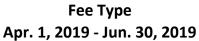
Issues Resolved	%	No. of Mediations		
Issues Partially Resolved	5.0%	80		
No Issues Resolved	28.5%	455		
All Issues Resolved	66.5%	1061		
Total		1,596		



Court Type Apr. 1, 2019 - Jun. 30, 2019

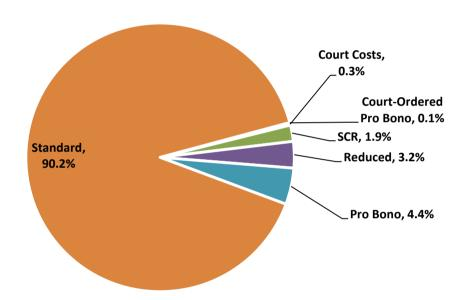
Court Type	%	No. of Mediations
Municipal Court	0.0%	0
Appellate Court	0.0%	0
Probate Court	0.4%	7
Federal Court	4.1%	65
General Sessions Court	6.0%	95
Juvenile Court	11.2%	179
Chancery Court	30.3%	483
Circuit Court	48.1%	767
Total		1,596





Updated: 7/9/2019

Fee Type	%	No. of Mediations
Court-Ordered Pro Bono	0.1%	1
Court Costs	0.3%	4
SCR	1.9%	31
Reduced	3.2%	51
Pro Bono	4.4%	70
Standard	90.2%	1,439
Total		1,596





Dispute Type	%	No. of Mediations
Appeal from Administrative Hearing	0.0%	0
Juvenile Appeal	0.1%	1
Adoption/Surrender	0.1%	2
Product Liability	0.1%	2
Conservatorship/Guardianship	0.1%	2
Workers Compensation	0.1%	2
Domestic Relations - Child Support Only	0.3%	4
Probate/Trust	0.5%	8
Wrongful Death	0.5%	8
Legitimation/Paternity	0.7%	11
Damages/Torts Other Than Personal Injury	0.8%	12
Real Property	0.9%	14
Medical Malpractice	1.4%	22
Landlord/Tenant	2.2%	35
Contract/Debt/Specific Performance	3.6%	57
Other	7.3%	117
Domestic Relations - Post Divorce Issue	8.1%	130
Domestic Relations - Divorce without Children	12.0%	192
Domestic Relations - Child Custody/Visitation Only	15.4%	246
Domestic Relations - Divorce with Children	21.9%	350
Personal Injury	23.9%	381
Total		1,596

County Apr. 1, 2019 - Jun. 30, 2019

Updated: 7/9/2019

		No. of			No. of			No. of
County	%	Mediations	County	%	Mediations	County	%	Mediations
Anderson	0.8%	13	Hamilton	4.3%	68	Morgan	0.2%	3
Bedford	0.5%	8	Hancock	0.1%	1	Obion	0.1%	1
Benton	0.2%	3	Hardeman	0.1%	2	Overton	0.6%	10
Bledsoe	0.1%	2	Hardin	0.3%	5	Perry	0.0%	0
Blount	3.4%	53	Hawkins	0.9%	15	Pickett	0.0%	0
Bradley	0.6%	9	Haywood	0.0%	0	Polk	0.0%	0
Campbell	0.3%	4	Henderson	0.2%	3	Pre-Suit	1.9%	30
Cannon	0.2%	3	Henry	0.6%	10	Putnam	1.8%	29
Carroll	0.4%	6	Hickman	0.2%	3	Rhea	0.6%	9
Carter	1.5%	24	Houston	0.1%	1	Roane	0.4%	7
Cheatham	0.6%	10	Humphreys	0.3%	5	Robertson	0.4%	7
Chester	0.2%	3	Jackson	0.3%	5	Rutherford	6.1%	97
Claiborne	0.3%	4	Jefferson	0.8%	12	Scott	0.1%	1
Clay	0.1%	1	Johnson	0.1%	2	Sequatchie	0.3%	4
Cocke	0.4%	6	Knox	10.7%	170	Sevier	0.8%	13
Coffee	0.2%	3	Lake	0.0%	0	Shelby	10.9%	172
Crockett	0.1%	2	Lauderdale	0.1%	1	Smith	0.3%	4
Cumberland	0.4%	6	Lawrence	0.4%	6	Stewart	0.2%	3
Davidson	13.7%	217	Lewis	0.0%	0	Sullivan	3.7%	58
DeKalb	0.4%	6	Lincoln	0.1%	1	Sumner	2.0%	31
Decatur	0.1%	2	Loudon	0.4%	7	Tipton	0.4%	7
Dickson	0.8%	13	Macon	0.3%	4	Trousdale	0.1%	1
Dyer	0.5%	8	Madison	1.6%	25	Unicoi	0.1%	2
Fayette	0.3%	5	Marion	0.2%	3	Union	0.1%	2
Fentress	0.0%	0	Marshall	0.6%	10	Van Buren	0.1%	1
Franklin	0.1%	2	Maury	1.2%	19	Warren	0.2%	3
Gibson	0.6%	9	McMinn	0.1%	1	Washington	4.7%	74
Giles	0.1%	1	McNairy	0.3%	4	Wayne	0.1%	1
Grainger	0.3%	4	Meigs	0.1%	1	Weakley	0.2%	3
Greene	2.1%	34	Monroe	0.1%	2	White	0.5%	8
Grundy	0.0%	0	Montgomery	2.0%	32	Williamson	6.0%	95
Hamblen	1.7%	27	Moore	0.0%	0	Wilson	0.9%	14

Total No. of Mediations: 1,596