



State of Tennessee Annual Juvenile Court Statistical Report

TENNESSEE COUNCIL OF JUVENILE AND FAMILY COURT JUDGES

JUDGE NOLAN GOOLSBY, PRESIDENT

2012

ANNUAL JUVENILE COURT STATISTICAL REPORT

PUBLISHED MAY 2013

We appreciate the juvenile court staff and clerks who provided the juvenile court statistical data necessary for the production of this report. We also acknowledge the Tennessee Commission on Children and Youth for their continued support and encouragement.

Supreme Court of Tennessee
Administrative Office of the Courts
511 Union Street, Suite 600
Nashville, Tennessee 37219

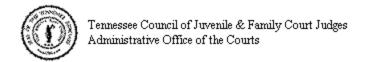
Any portion of this publication may be reproduced.

TABLE OF CONTENTS

	Page
The Juvenile Court	
The Tennessee Council of Juvenile and Family Court Judges	1
The Administrative Office of the Courts	2
Overview	3
Court Process	4
The Juvenile Court Referral Process	5
The Court Data Collection Process	6
Units of Court	7
Tennessee Regional and Metropolitan Area Maps	8
Children Information	9
Children Referred to Juvenile Court by Geographical Region and Major Metropolitan Area	10
Children Referred to Juvenile Court by Race	11
Children Referred to Juvenile Court by Age	12
Hispanic Origin	13
Children of Hispanic Origin Referred to Juvenile Court by Race	13
Living Arrangement of Child at Time of Referral	14
Last Grade Completed by Child at Time of Referral	15
Children Enrolled in School	15
Children Enrolled in Special Education	15
Detention Statistics at Time of Referral by Child	16
Detention Statistics at Time of Referral by Case	16
Placement after Secure Detention Hearing by Child	17
Placement after Secure Detention Hearing by Case	17
Children with Delinquent, Neglect/Dependent/Abuse, Status/Unruly Referrals	18
Children with Delinquent Referrals by Sex	19
Children with Status/Unruly Referrals by Sex	19
Children with Dependency/Neglect/Abuse Referrals	19
Children Referred for Unlawful Carrying/Possession of a Weapon by Age	20
Children Referred for Carrying Weapons on School Property by Age	20
Children Transferred to Adult Court by Age	21
Referral Information	22
Intake Action by Type	23
Intake Actions at Referral	26
Source of Referral by Type	27
Six Most Frequent Referral Reasons by Source	30
Source of Referrals	33
Referral Reasons by Type	34
Referrals by Type	37
Referrals for Status/Unruly Offenses	38



	Page
Delinquent Referrals by Sex	39
Status/Unruly Referrals by Sex	39
Dependency/Neglect/Abuse Referrals by Sex	39
Breakdown of Referrals by the Person Executing the Action	40
Dispositional Actions/Case Outcomes	41
Dispositional Actions	42
Dispositional Actions by Type	43
Formal and Informal Actions by Type	44
Case Outcomes	49
Case Outcomes by Type	50
Individual Court Information	52
Cases Transferred to Adult Court by Court	53
Children Transferred to Adult Court by Court	54
Children Referred to Juvenile Court by Court	55
Child, Case, and Referral Counts by Court	57
Referral and Court Counts by Type	59
Trends	62
Referrals for Aggravated Assault, Burglary, Homicide, Larceny, Rape, Robbery	63
Children Referred for Aggravated Assault, Burglary, Homicide, Larceny, Rape, Robbery	64
Crime Index by Individual Children and Referrals (Homicide, Robbery, Aggravated Assault, Rape, Larceny, and Burglary	65
Violent Crime Index by Individual Children and Referrals (Homicide, Robbery, Aggravated Assault and Rape)	65
Neglected, Dependent and Abused Referrals and Individual Children Referred	66
Delinquent Referral Reasons and Individual Children Referred	67
Status/Unruly Referral Reasons and Individual Children Referred	67
Cases in Juvenile Court	68
Referrals to Juvenile Court	69
Children Referred to Tennessee Juvenile Courts	70
Commitments to Dept of Children Services (DCS, DHS, DYD) for Secure or Non-Secure Placement with Referrals of Delinquent, Status, Dependency or Neglect	71
Children Referred to Juvenile Court with Violation of Probation or Violation of Aftercare	71
Appendix	72
Children Under Age 18 Transferred to Adult Court by Court	73
Children Under Age 18 at Time of Referral by Court	74
Referrals by Type and Age	76
Referrals by Age	78
Top 4 Referral Reasons by Sex, Race, and Type	79
Cases for Children Under Age 18 Transferred to Adult Court	82
Glossary	83



The Tennessee Council of Juvenile and Family Court Judges

The Tennessee Council of Juvenile and Family Court Judges (TCJFCJ), was created by the Tennessee General Assembly through legislation that was effective July 1, 1982. The TCJFCJ is the official organization of Tennessee judges having juvenile court jurisdiction.

Throughout its history the Council has represented juvenile court judges and court staff, providing an independent voice regarding issues affecting children, youth, families and communities. The Council meets semi-annually to consider matters concerning their members' official duties and obligations. The Council promotes best court practices and seeks a clearer understanding of what problems and specific challenges dependent, neglected, unruly, and delinquent children face when they come before the courts. The Council strives to increase the court's resources and legal options so they may better meet the needs of Tennessee's children and their families.

TCJFCJ Executive Committee

President:Honorable Nolan GoolsbyPutnam CountyVice-President:Honorable Robert LincolnWashington CountySecretary/Treasurer:Honorable Dennis HumphreyRoane County

Directors

Immediate Past President: Honorable Ray Grimes Montgomery County

Honorable Tim Brock

Coffee County

Honorable Tim Irwin

Knox County

Honorable Christy Little

Honorable Jeff D. Rader

Honorable Vicki Snyder

Honorable John Whitworth

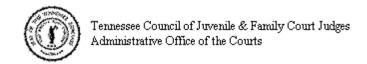
Coffee County

Knox County

Madison County

Henry County

Benton County



The Administrative Office of the Courts

The Administrative Office of the Courts (AOC) assumed administrative support responsibility for the TCJFCJ in April 2005. Among the staff serving the TCJFCJ are the AOC's general counsel, a juvenile court program specialist, and a juvenile data collection team. The AOC collects juvenile court statistical data and publishes quarterly and annual statistical reports on the activities of the state's juvenile courts as part of the services they provide to the TCJFCJ. The juvenile courts and the clerks of the courts provide juvenile court data, including cases, informal adjustments, pretrial diversions and special proceedings as set out in the Tennessee Code Annotated § 37-1-106(b)(3) and § 37-1-506.

AOC Staff

Executive Director: Elizabeth A. Sykes

General Counsel: David Haines

Juvenile Court Program Specialist: Jeana Hendrix

Director, Information Technology: Ann Lynn Walker

Juvenile Team

Technology Manager: Juvenile Data Analyst:Tammy Hawkins

Beverly Edmonds



Overview

The Annual Juvenile Statistical Report for calendar year 2012 marks the ninth TCJFCJ annual report compiled and published by the AOC. Please call the AOC, or the specific juvenile court, for any data related questions. Additional statistics and juvenile court information can be found at http://www.tncourts.gov/courts/juvenile-family-courts/statistics.

Tennessee has a non-unified court system which means that each court has its own methods of conducting court business. Collecting the same categories of juvenile data across all courts is a challenge. Caution should be exercised when comparing courts with each other.

There has been an increase in the number of referrals and cases handled in some juvenile courts. The Administrative Office of the Courts attributes these increases to changes in the way these courts are processing child support cases. Overall, there has been a slight increase in the number of children, cases and referrals reported in 2012 from the prior year.

Please note that data from 2005 has not been included in the trend information charts. One of the larger juvenile courts submitted its 2005 data in a summarized format. The summarized data could not be included in the database or in the reports that used demographic information to break the data down into reportable categories. The absence of this court's information would have biased the data and given a false representation of juvenile trend factors within the State. To address this challenge, the AOC chose the trend range of 2002 through 2004 and 2006 through 2012, which shows 10 years of accumulated statistics that depict the juvenile court data in the most meaningful way.

Court Process

The basic juvenile court process in Tennessee is comprised of three central phases:

Referral/Intake

Referral begins when a complaint is filed. The complaints are filed by law enforcement, parents or other individuals or agencies requesting that the court exercise its authority. Intake is a process during which the court reviews information to determine whether it has the authority to intervene in a child's life and in what manner it will administer its authority. If the complainant requests that the juvenile be detained, the intake officer performs a detention screening to determine if there is probable cause (legal sufficiency) that the child committed the alleged offense and is subject to detention in accordance with the statute. The intake officer then determines if the complaint should be excluded, informally adjusted (a voluntary agreement between the intake officer, the child and the parents), or if a petition should be filed.

Adjudication

In most instances, if a petition is filed the case goes into the adjudicatory phase. The juvenile court judge or magistrate hears the case to determine if the allegations in the petition have merit. The court considers only formally admitted evidence in making its decision. When the allegations are substantiated, the judge will either proceed immediately or will set a later hearing date to determine the appropriate case disposition or outcome. If the allegations are not substantiated or cannot be proven, the petition will be dismissed.

Disposition/Outcome

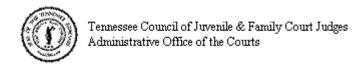
The purpose of the dispositional phase is to determine an appropriate course of action for the child while taking into consideration his or her circumstances. The disposition occurs when an attempt is made to meet the child's social and rehabilitative needs through an appropriate course of treatment or action.

The Juvenile Court Referral Process Chart on the next page is a graphic depiction of the referral process and shows how many referrals were disposed state-wide in 2012.

The Juvenile Court Referral Process

Other

Dependency Special **Court Action** Delinquent Status **Parentage** Other and Neglect **Proceedings Violations** 61,146 26,247 14,922 292 46,068 30,144 13,923 Parents, Victims, School, Law Enforcement Relatives, State Dept, etc. 132,677 60,065 Pretrial Diversion, Transfer to Court **Adult Court Hearing Informal Adjustment Actions** 27,567 498 192,742 **Charges Cleared By Transfer to Adult Court** 60 **Special Proceeding** 37,158 **Formal Adjudications** 68,529 **Review Concluded** 8,692 Case Held Open 33,425 Other 16,813 **Juvenile Court System Outcomes / Dispositions** 289,597 **Special Formal** General Other **Proceedings** 68,360 45,081 15,668 160,488



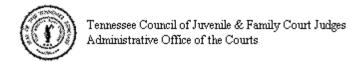
The Court Data Collection Process

All 98 Tennessee juvenile courts reported data to the TCJFCJ in 2012. The courts used either JIF98, a data collection software program provided by the TCJFCJ, or other data collection software that they obtained for their court. Those courts using other data collection software are required to adhere to the data validation standards developed by the AOC staff to insure data accuracy. The courts submit their data on computer readable media, data upload to our website, or as electronic mail attachments. Tennessee juvenile courts have reported data to the TCJFCJ for the past 19 years.

Data Collected

The basic data collected in this process falls within the following categories:

- Child Information
 - o Demographics
 - Detentions
- Referral Information
 - o Reasons
 - Sources
 - Intake Actions
 - o Actions Executed By
- Case Outcome/Dispositional Information
 - o Formal adjudicatory actions
 - Informal actions
- Individual Court Information
- Trends



Units of Count

The statistical reports contained in this document are broken down into the following:

Number of Children

Counting children is accomplished by using the unique identification number that the court assigns to each child. This identification method insures that each child will be counted only once for statistical purposes.

Number of Cases

Each child may have one (1) or more cases. A case is defined as: "All referral reasons/charges reported to the court (via complaint, petition, motion, etc.) on a given day for a given child". This means that one case on an individual child may contain up to five referral reasons. The top five (5) referral reasons or charges on one referral date in each case are collected for statistical purposes.

Number of Referrals

A referral is defined as a complaint, offense, or reason that the juvenile court is involved with the child. Each case or referral has at least one (1) or more dispositions or outcomes, so the number of dispositions or outcomes may exceed the number of referrals.

Number of Dispositions/Outcomes

The disposition or outcome is the definitive action taken, or treatment plan decided, regarding a particular case. The disposition date, which is the date that the case is disposed, is used to determine when the case will be counted and reported for statistical purposes.



Tennessee Regional and Metropolitan Area Maps

Tennessee Regional and Metropolitan Area Map

Tennessee is divided into eight (8) major regions and four (4) metropolitan areas. The Regions are shown on the map below.



East Region: (Counties) Anderson, Blount, Campbell, Claiborne, Cocke, Grainger, Hamblen, Jefferson, Loudon, Monroe, Morgan, Roane, Scott, Sevier and Union

Mid-Cumberland Region: (Counties) Cheatham, Dickson, Houston, Humphreys, Montgomery, Robertson, Rutherford, Stewart, Sumner, Trousdale, Williamson and Wilson

Northeast Region: (Counties) Bristol City, Carter, Greene, Hancock, Hawkins, Johnson, Johnson City, Sullivan Division 1, Sullivan Division 2, Unicoi and Washington

Northwest Region: (Counties) Benton, Carroll, Crockett, Dyer, Gibson, Henry, Lake, Obion and Weakley

South Central Region: (Counties) Bedford, Coffee, Franklin, Giles, Hickman, Lawrence, Lewis, Lincoln, Marshall, Maury, Moore, Perry and Wayne

Southeast Region: (Counties) Bledsoe, Bradley, Grundy, McMinn, Marion, Meigs, Polk, Rhea and Sequatchie

Southwest Region: (Counties) Chester, Decatur, Fayette, Hardeman, Hardin, Haywood, Henderson, Lauderdale, McNairy, Madison and Tipton

Upper Cumberland Region: (Counties) Cannon, Clay, Cumberland, DeKalb, Fentress, Jackson, Macon, Overton, Pickett, Putnam, Smith, Van Buren, Warren and White

Davidson County/Nashville
Shelby County/Memphis
Hamilton County/Chattanooga
Knox County/Knoxville

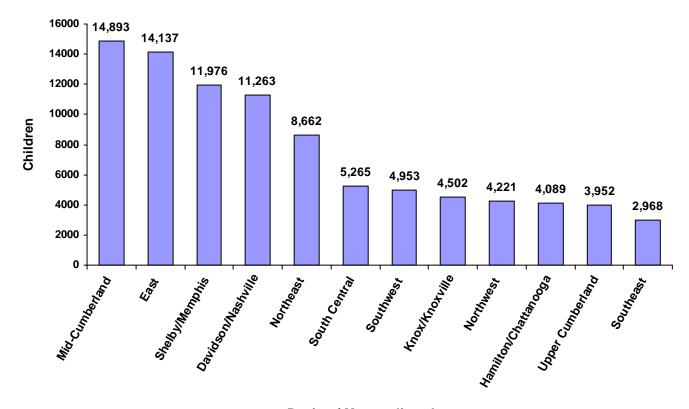


Children Information

Children Referred to Juvenile Court

(by Geographical Region and Major Metropolitan Area)

	White Male	African American Male	Other Race Male	White Female	African American Female	Other Race Female	Unknown Race or Sex	Total	% of All Children Referred
Davidson/Nashville	1,619	3,270	204	1,480	2,852	161	1,677	11,263	12.39%
East	7,294	396	170	5,541	209	164	363	14,137	15.56%
Hamilton/Chattanooga	1,081	1,132	51	892	822	61	50	4,089	4.50%
Knox/Knoxville	1,636	381	132	1,404	271	117	561	4,502	4.95%
Mid-Cumberland	6,077	1,415	287	3,870	756	217	2,271	14,893	16.39%
Northeast	4,262	171	92	3,164	112	52	809	8,662	9.53%
Northwest	1,556	781	115	1,062	563	81	63	4,221	4.64%
Shelby/Memphis	1,161	5,867	128	730	3,978	112	0	11,976	13.18%
South Central	2,714	305	89	1,723	205	55	174	5,265	5.79%
Southeast	1,691	118	53	1,027	38	26	15	2,968	3.27%
Southwest	1,601	1,149	73	1,029	723	55	323	4,953	5.45%
Upper Cumberland	2,255	69	37	1,511	35	21	24	3,952	4.35%
Totals	32,947	15,054	1,431	23,433	10,564	1,122	6,330	90,881	



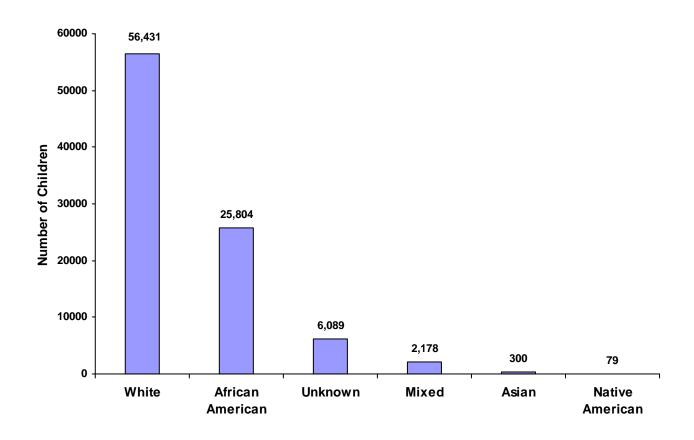
Region / Metropolitan Area

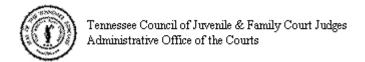


Children Referred to Juvenile Court

(by Race)

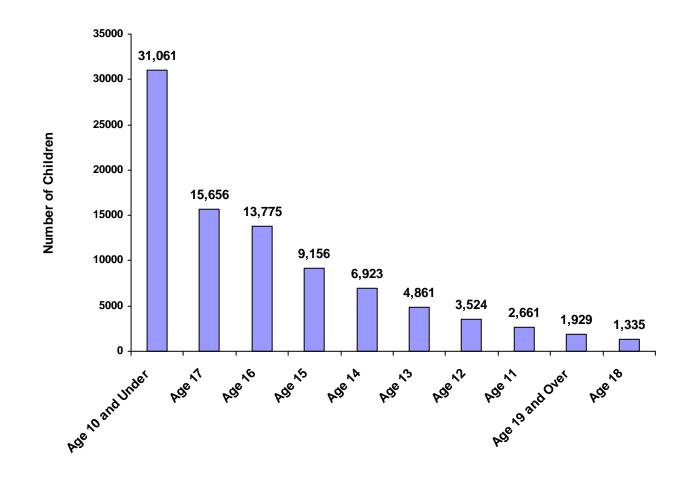
Race	Male	Female	Unknown	Total	Percent
White	32,947	23,433	51	56,431	62.09%
African American	15,054	10,564	186	25,804	28.39%
Native American	43	36	0	79	0.09%
Asian	162	136	2	300	0.33%
Mixed	1,226	950	2	2,178	2.40%
Unknown	2,742	2,410	937	6,089	6.70%
Total	52,174	37,529	1,178	90,881	100.00%

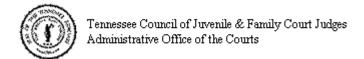




Children Referred to Juvenile Court (by Age)

	White Male	African American	Other Race	White Female	African American Female	Other Race	Unknown Race or Sex	Total	% of All Children
Age 10 and Under	9,616	4,257	649	8,618	3,772	565	3,584	31,061	34.18%
Age 11	868	466	42	696	334	33	222	2,661	2.93%
Age 12	1,181	713	72	823	501	44	190	3,524	3.88%
Age 13	1,695	943	69	1,170	663	58	263	4,861	5.35%
Age 14	2,434	1,377	99	1,656	993	72	292	6,923	7.62%
Age 15	3,175	1,899	122	2,145	1,271	106	438	9,156	10.07%
Age 16	5,654	2,323	167	3,599	1,395	124	513	13,775	15.16%
Age 17	6,940	2,485	178	4,025	1,395	106	527	15,656	17.23%
Age 18	615	237	27	283	104	11	58	1,335	1.47%
Age 19 and Over	769	354	6	418	136	3	243	1,929	2.12%
Total	32,947	15,054	1,431	23,433	10,564	1,122	6,330	90,881	





Hispanic Origin

All racial categories may contain juveniles who are considered to be of Hispanic origin or ethnicity. Please note that some court case management systems classify Hispanic origin as a race while others treat Hispanic origin as an ethnicity and categorize these juveniles as white. Some courts do not report this data at all which means the data reported by the Administrative Office of the Courts for Hispanic ethnicity or Hispanic origin is potentially underreported in Tennessee.

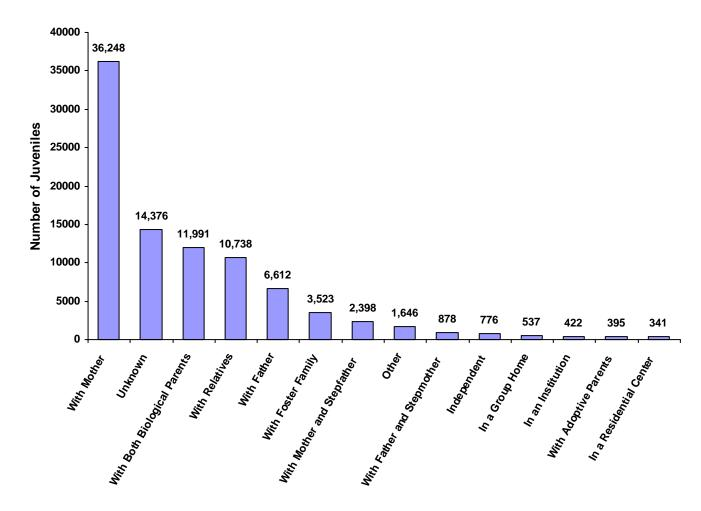
The National Center for Juvenile Justice (NCJJ) defines Hispanic origin and how it should be reported. The Standards for Maintaining, Collecting, and Presenting Federal Data on Race and Ethnicity (excerpt from the Federal Register on October 30, 1997) defines Hispanic origin as follows: A person of Cuban, Mexican, Puerto Rican, South or Central American, or other Spanish culture or origin, regardless of race. The term, "Spanish Origin" can be used in addition to "Hispanic" or "Latino".

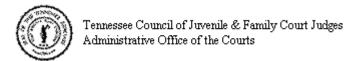
Children of Hispanic Origin Referred to Juvenile Court (by Race)

Race	Male	Female	Unknown	Total	% of All Children
White	869	610	1	1,480	1.63%
African American	55	45	1	101	0.11%
Native American	3	4	0	7	0.01%
Asian	4	2	0	6	0.01%
Mixed	179	124	0	303	0.33%
Unknown	324	208	2	534	0.59%
Total	1,434	993	4	2,431	2.67%

Living Arrangement of Child at Time of Referral

	White Male	African American Male	Other Race Male	White Female	African American Female	Other Race Female	Unknown Race or Sex	Total	% of All Children Referred
With Both Biological Parents	6,532	837	142	3,616	422	83	359	11,991	13.19%
With Father and Stepmother	437	107	10	255	48	3	18	878	0.97%
With Mother and Stepfather	1,106	323	42	688	166	29	44	2,398	2.64%
With Mother	11,229	7,870	568	8,451	5,599	448	2,083	36,248	39.89%
With Father	3,067	863	99	1,795	483	75	230	6,612	7.28%
With Relatives	3,718	1,655	190	3,227	1,379	153	416	10,738	11.82%
With Adoptive Parents	175	45	9	120	32	5	9	395	0.43%
With Foster Family	1,367	285	70	1,352	234	84	131	3,523	3.88%
In a Group Home	270	119	10	87	34	5	12	537	0.59%
In a Residential Center	175	63	4	65	17	2	15	341	0.38%
In an Institution	119	140	7	66	79	6	5	422	0.46%
Independent	295	113	6	233	84	0	45	776	0.85%
Unknown	3,885	2,339	247	3,068	1,753	206	2,878	14,376	15.82%
Other	572	295	27	410	234	23	85	1,646	1.81%
Totals	32,947	15,054	1,431	23,433	10,564	1,122	6,330	90,881	





Last Grade Completed by Child at Time of Referral

	White Male	African American Male	Other Race Male	White Female	African American Female	Other Race Female	Unknown Race or Sex	Total	% of All Children Referred
Too Young for School	3,580	933	216	3,185	844	183	599	9,540	10.50%
Preschool	234	163	23	232	157	16	12	837	0.92%
Kindergarten	609	215	40	560	217	32	37	1,710	1.88%
1st Grade	565	213	27	570	185	36	53	1,649	1.81%
2nd Grade	522	210	28	473	175	29	48	1,485	1.63%
3rd Grade	569	249	29	476	171	23	32	1,549	1.70%
4th Grade	643	297	28	441	182	14	58	1,663	1.83%
5th Grade	747	420	41	530	299	28	53	2,118	2.33%
6th Grade	1,119	703	56	756	458	42	73	3,207	3.53%
7th Grade	1,586	914	56	1,017	616	52	111	4,352	4.79%
8th Grade	2,496	1,617	121	1,626	1,015	76	218	7,169	7.89%
9th Grade	3,364	1.893	107	1,992	1.090	74	237	8,757	9.64%
10th Grade	4,137	1,615	109	2,434	1,012	78	177	9,562	10.52%
11th Grade	3,476	1,022	94	2,146	624	61	133	7,556	8.31%
12th Grade	773	230	17	501	132	15	68	1,736	1.91%
Non-Graded Special Ed	34	37	2	9	11	0	0	93	0.10%
GED	92	15	0	44	2	1	2	156	0.17%
Graduated	275	115	6	199	88	5	10	698	0.77%
Never Attended School	676	308	31	637	306	25	189	2,172	2.39%
Unknown	7,049	3,776	394	5,320	2,937	328	4,183	23,987	26.39%
Other	365	60	3	256	18	2	37	741	0.82%
Totals	32,911	15,005	1,428	23,404	10,539	1,120	6,330	90,737	

Children Enrolled in School

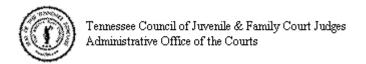
	Children	% of All Children
Enrolled	58,503	64.37%
Not Enrolled	13,310	14.65%
Unknown	19,068	20.98%

Children Enrolled in Special Education

90,881

	Children	% of All Children
Enrolled	3,245	3.57%
Not Enrolled	56,533	62.21%
Unknown	31,103	34.22%

90,881



Detention Statistics at Time of Referral (by Child)

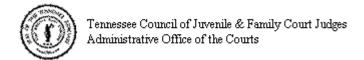
	White Male	African American Male	Other Race Male	White Female	African American Female	Other Race Female	Unknown Race or Sex	Total	% of Total Children
Dana Nat Arrah	00.000	44.705	4.000	04.400	0.004	4.040	0.000	70.400	07.400/
Does Not Apply	28,868	11,795	1,266	21,120	9,034	1,012	6,088	79,183	87.13%
Juvenile Detention Facility	1,870	2,107	84	804	781	38	69	5,753	6.33%
Unknown	886	945	52	681	646	55	46	3,311	3.64%
Non-Secure Placement	1,028	196	19	646	99	12	8	2,008	2.21%
Other	275	5	9	175	4	5	26	499	0.55%
Psychiatric Hospital	2	2	0	0	0	0	92	96	0.11%
Jail - Complete Separation	7	2	0	4	0	0	0	13	0.01%
Jail - No Separation	7	2	1	3	0	0	0	13	0.01%
Jail - Partial Separation	4	0	0	0	0	0	1	5	0.01%
Totals	32,947	15,054	1,431	23,433	10,564	1,122	6,330	90,881	

Detention Statistics at Time of Referral (by Case)

	Cases	% of Total Cases
Does Not Apply	147,369	86.92%
Juvenile Detention Facility	10,974	6.47%
Unknown	7,114	4.20%
Non-Secure Placement	3,099	1.83%
Other	825	0.49%
Psychiatric Hospital	112	0.07%
Jail - No Separation	28	0.02%
Jail - Complete Separation	17	0.01%
Jail - Partial Separation	8	0.01%
	169,546	100.00%

Detention Statistics above are reported separately by Child and by Case. One child may have multiple cases.

Does Not Apply: Refers to cases not eligible for detention due to the type of Referral or the decision not to detain.



Placement after Secure Detention Hearing (by Child)

	White Male	African American Male	Other Race Male	White Female	African American Female	Other Race Female	Unknown Race or Sex	Total	% of Total Children
Does Not Apply	29,668	13,031	1,309	21,744	9,819	1,056	6,127	82,754	91.06%
Returned to Prior Living Arr	2,450	1.017	83	1,286	408	40	150	5,434	5.98%
Unknown	369	446	20	204	227	17	28	1,311	1.44%
Juvenile Detention Facility	336	524	14	125	99	5	10	1,113	1.22%
Shelter / Group Home	49	23	2	19	8	2	1	104	0.11%
Other	32	9	1	26	2	2	8	80	0.09%
Foster Family Home	33	1	2	24	1	0	6	67	0.07%
Jail	4	3	0	4	0	0	0	11	0.01%
Psychiatric Hospital	6	0	0	1	0	0	0	7	0.01%
Totals	32,947	15,054	1,431	23,433	10,564	1,122	6,330	90,881	

Placement after Secure Detention Hearing (by Case)

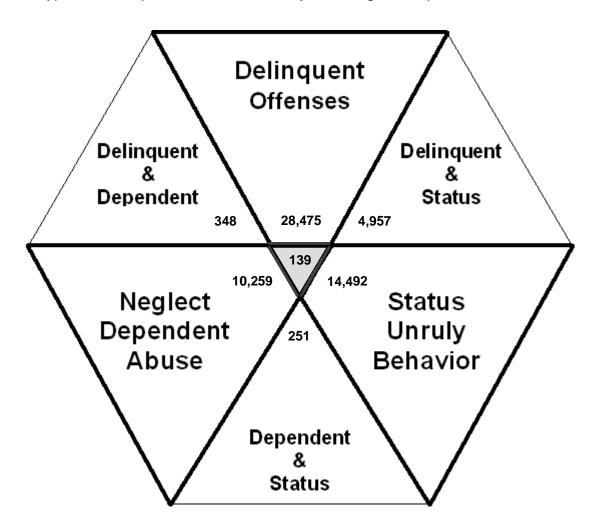
	Cases	% of Total Cases
Does Not Apply	153,562	90.57%
Returned to Prior Living Arrangement	9,561	5.64%
Juvenile Detention Facility	2,887	1.70%
Unknown	2,866	1.69%
Shelter / Group Home	279	0.17%
Foster Family Home	206	0.12%
Other	139	0.08%
Jail	23	0.01%
Psychiatric Hospital	23	0.01%
	169,546	100.00%

Detention Statistics above are reported separately by Child and by Case. One child may have multiple cases.

Does Not Apply: Refers to cases not eligible for detention due to the type of Referral or the decision not to detain.

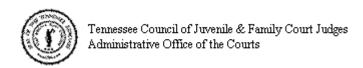
Children with Delinquent, Neglect/Dependent/Abuse, Status/Unruly Referrals

Children can have referrals in multiple categories. The drawing below shows that in the year 2012 there were 28,475 children with referrals to juvenile courts in Tennessee with only delinquent offenses, 14,492 for those with only status/unruly behavior, and 10,259 for children with neglect, dependent or abuse referrals during the calendar year. There were 4,957 children that had a delinquent AND a status/unruly referral. There were 348 children with both delinquent behavior AND a neglect, dependent or abuse referral. There were 251 children that had both a status/unruly referral AND a neglect, dependent or abuse referral. And finally, there were 139 children with all three referral types of delinquent AND status/unruly AND neglect, dependent or abuse.



Total number of individual children with a referral in any of the categories listed above of Delinquent, Status/Unruly, and Neglect/Dependent/Abuse equals 58,921 Each child is counted only once in this chart

Total number of individual children for ALL referrals disposed by juvenile courts in 2012 equals 90,881



Children* with Delinquent Referrals

(by Sex)

	White	African American	Native American	Asian	Mixed Race	Unknown Race	Total
Male	13,975	7,246	15	70	386	484	22,176
Female	7,414	3,733	13	41	230	227	11,658
Unknown Sex	4	3	0	1	0	77	85
Totals	21,393	10,982	28	112	616	788	33,919

Children* with Status/Unruly Referrals


(by Sex)

	White	African American	Native American	Asian	Mixed Race	Unknown Race	Total
Male	7,652	3,172	13	58	228	406	11,529
Female	5,385	2,222	8	41	166	427	8,249
Unknown Sex	3	7	0	0	0	51	61
Totals	13,040	5,401	21	99	394	884	19,839

Children* with Dependency/Neglect/Abuse Referrals

(by Sex)

	White	African American	Native American	Asian	Mixed Race	Unknown Race	Total
Male	3,638	1,213	8	11	182	331	5,383
Female	3,479	1,254	6	21	155	336	5,251
Unknown Sex	12	2	0	0	0	349	363
Totals	7,129	2,469	14	32	337	1,016	10,997



^{*} A child may be counted in more than one category

Children Referred for Unlawful Carrying/Possession of a Weapon (by Age)

		White Male	African American Male	Other Race Male	White Female	African American Female	Other Race Female	Unknown Race or Sex	Total	% of Total
Age 6		0	0	0	0	1	0	0	1	0.16%
Age 8		0	0	0	0	1	0	0	1	0.16%
Age 9		1	2	0	0	0	0	0	3	0.49%
Age 10		0	1	0	0	0	0	2	3	0.49%
Age 11		2	2	2	0	3	0	0	9	1.47%
Age 12		4	10	2	0	1	0	0	17	2.77%
Age 13		8	25	0	2	2	0	0	37	6.04%
Age 14		24	30	0	2	3	0	2	61	9.95%
Age 15		31	61	3	2	5	0	2	104	16.97%
Age 16		42	99	0	3	4	0	6	154	25.12%
Age 17		51	145	3	4	10	2	6	221	36.05%
Age 18		1	0	0	0	0	0	1	2	0.33%
	Totals	164	375	10	13	30	2	19	613	

Children Referred for Carrying Weapons on School Property (by Age)

		White Male	African American Male	Other Race Male	White Female	African American Female	Other Race Female	Unknown Race or Sex	Total	% of Total
Age 6		0	2	0	0	0	0	0	2	0.62%
Age 7		2	4	0	0	0	0	0	6	1.87%
Age 8		1	3	0	1	0	0	0	5	1.56%
Age 9		1	6	0	1	1	0	0	9	2.80%
Age 10		4	13	0	1	0	0	1	19	5.92%
Age 11		6	6	0	3	3	0	0	18	5.61%
Age 12		12	14	0	1	3	0	0	30	9.35%
Age 13		19	10	0	2	2	0	0	33	10.28%
Age 14		39	11	0	1	3	0	1	55	17.13%
Age 15		26	9	2	2	8	1	1	49	15.26%
Age 16		22	11	1	1	4	0	0	39	12.15%
Age 17		22	16	2	5	9	1	0	55	17.13%
Age 18		0	1	0	0	0	0	0	1	0.31%
	Totals	154	106	5	18	33	2	3	321	

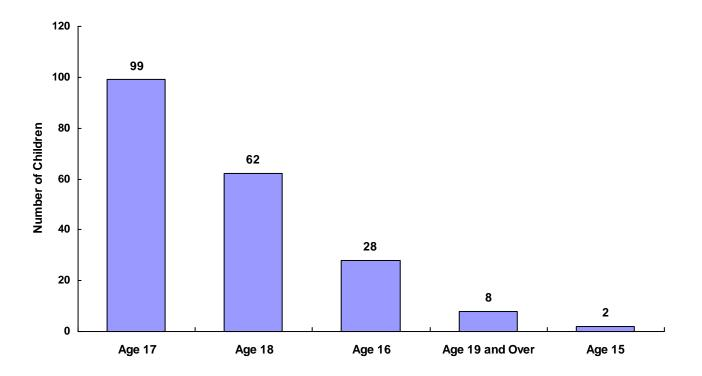
#Error



^{*} A child may be counted in both categories

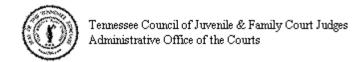
Children Transferred to Adult Court (by Age)

	White Male	African American Male	Other Race Male	White Female	African American Female	Other Race Female	Unknown Race or Sex	Total	% of All Children Referred
Age 15	0	2	0	0	0	0	0	2	1.01%
Age 16	3	23	0	1	0	0	1	28	14.07%
Age 17	18	77	0	4	0	0	0	99	49.75%
Age 18	22	35	2	2	0	0	1	62	31.16%
Age 19 and Over	6	1	0	1	0	0	0	8	4.02%
Totals	s 49	138	2	8	0	0	2	199	



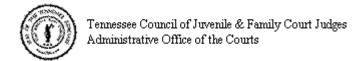
^{*} Age calculated at time of case disposition

Referral Information



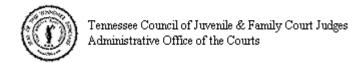
Intake Actions (by Type)

	White Male	African American Male	Other Race Male	White Female	African American Female	Other Race Female	Unknown Race or Sex	Tota
elinquent								
Offenses Against Persons								
Petition Filed	2,499	1,441	110	1,024	530	57	141	5,802
Citation Processed	331	1,783	16	134	945	15	16	3,240
Scheduling of Judicial Review	23	18	4	10	2	0	4	6
Motion Filed	19	9	1	9	1	1	1	4
Does Not Apply	12	1	0	8	4	0	0	2
Other	9	4	0	3	2	0	0	18
Unknown	2	6	0	2	0	0	0	1
Scheduling of Administrative Review	4	0	0	3	1	0	0	
Notification of Paternity Processed	2	0	0	0	0	0	0	
Scheduling of Foster Care Review	0	0	0	1	0	0	0	
Totals	2,901	3,262	131	1,194	1,485	73	162	9,20
Scheduling of Judicial Review Other Does Not Apply Motion Filed Unknown	21 17 7 8 4	13 1 6 3 2	7 0 0 0	10 5 7 2 5	4 0 1 2 0	0 0 0 0	3 2 0 0	5 2 2 1
Notification of Paternity Processed	2	0	0	1	0	0	0	
Scheduling of Administrative Review	1	0	0	0	0	0	0	
Scheduling of Foster Care Review	0	0	0	0	0	0	0	
Totals	4,507	3,559	162	1,514	1,139	59	220	11,16
Illegal Conduct Petition Filed Citation Processed Does Not Apply	10,136 7,520 182	4,465 4,116 18	476 128 2	4,290 3,947 105	1,895 1,488 15	268 93 1	578 351 3	22,10 17,64
Other	125	20	4	73	8	1	0	23
Motion Filed	89	30	3	76	18	1	8	22
Scheduling of Judicial Review	85	37	0	35	9	1	5	17
Unknown	16	27	1	6	2	0	0	5
Scheduling of Administrative Review	8	1	0	5	1	0	0	1
Notification of Paternity Processed	3	0	0	1	0	0	0	
Scheduling of Foster Care Review	1	0	0	1	0	0	0	
Totals	18,165	8,714	614	8,539	3,436	365	945	40,77



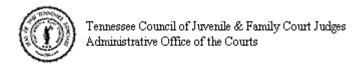
Intake Actions (by Type)

	White Male	African American Male	Other Race Male	White Female	African American Female	Other Race Female	Unknown Race or Sex	Tota
tatus Offenses								
Petition Filed	7,312	2,908	364	5,795	2,448	261	1,001	20,08
Citation Processed	1,961	1,223	42	747	557	23	39	4,59
Other	182	104	5	173	95	5	3	56
Does Not Apply	260	28	11	164	13	12	3	49
Scheduling of Administrative Review	111	39	7	95	24	8	31	3′
Scheduling of Judicial Review	67	17	0	46	8	1	5	14
Unknown	1	14	0	0	5	1	2	2
Motion Filed	6	4	0	6	1	0	0	
Notification of Paternity Processed	3	0	0	2	0	0	1	
Scheduling of Foster Care Review	3	0	0	0	0	0	0	
Totals	9,906	4,337	429	7,028	3,151	311	1,085	26,2
ependency/Neglect Petition Filed	4,921	1,359	254	4,744	1,417	223	1,243	14,1
Motion Filed	154	8	6	148	6	5	22	3
Scheduling of Judicial Review	84	2	3	70	1	10	13	1
Scheduling of Foster Care Review	24	1	4	44	1	2	2	•
Other	45	2	0	21	4	0	6	
Does Not Apply	10	1	0	17	2	5	6	
Citation Processed	3	0	0	6	6	0	0	
Notification of Paternity Processed	8	0	0	3	0	0	0	
Scheduling of Administrative Review	2	0	0	4	0	0	0	
Unknown	0	0	0	0	0	0	0	
Totals	5,251	1,373	267	5,057	1,437	245	1,292	14,9
ther Violation Proceedings								
Petition Filed	142	10	3	82	7	1	1	2
Motion Filed	10	4	0	10	0	0	0	
Scheduling of Judicial Review	13	1	1	2	4	0	1	
Citation Processed	0	0	0	0	0	0	0	
Notification of Paternity Processed	0	0	0	0	0	0	0	
Scheduling of Administrative Review	0	0	0	0	0	0	0	
Scheduling of Foster Care Review	0	0	0	0	0	0	0	
Unknown	0	0	0	0	0	0	0	
Does Not Apply	0	0	0	0	0	0	0	
Other	0	0	0	0	0	0	0	
Totals	165	15	4	94	11	1	2	29



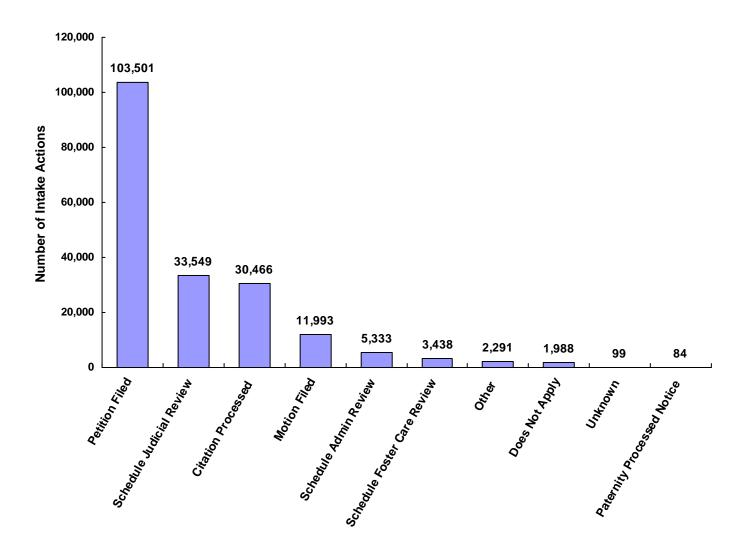
Intake Actions (by Type)

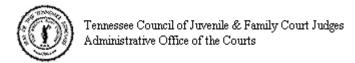
	White Male	African American Male	Other Race Male	White Female	African American Female	Other Race Female	Unknown Race or Sex	Tot
arentage								
Petition Filed	8,052	4,143	480	7,162	3,512	485	3,303	27,13
Motion Filed	569	142	28	487	69	22	73	1,39
Scheduling of Judicial Review	397	108	2	151	14	3	62	7
Other	72	86	3	100	61	6	123	4
Does Not Apply	234	1	0	146	2	0	0	3
Notification of Paternity Processed	7	0	1	8	0	1	0	
Scheduling of Foster Care Review	9	1	0	6	0	0	0	
Citation Processed	5	0	0	1	1	0	0	
Scheduling of Administrative Review	5	0	0	1	0	0	0	
Unknown	0	0	0	0	0	0	0	
Totals	9,350	4,481	514	8,062	3,659	517	3,561	30,1
Scheduling of Judicial Review Scheduling of Administrative Review	14,677 2,544	2,209 288	539 78	10,052 1,602	918 216	387 82	2,966 169	31,7 4,9
-	14,677	2,209	539		918	387	2,966	31,7
•	•							
Scheduling of Foster Care Review Petition Filed	1,140	432	131	983	269	121	248	3,3
	707	637	44	524	603	45	116	2,6
Motion Filed	849	103	25	786	71	30	185	2,0
Does Not Apply	396	12	7	251	0	3	0	6
Other Citation Research	105	57	5	79	26	10	13	2
Citation Processed	189	12	1	76	5	3	6	2
Notification of Paternity Processed	12	2	4	13	0	1	3	
Unknown	1	0	0	0	0	0	0	
Totals	20,620	3,752	834	14,366	2,108	682	3,706	46,0
II Other Referrals								
Motion Filed	2,213	1,336	198	1,729	1,009	160	1,238	7,8
Petition Filed	1,531	431	67	1,072	252	49	239	3,6
Citation Processed	247	547	13	114	355	12	4	1,2
Other	315	23	25	205	9	20	29	6
Scheduling of Judicial Review	227	12	10	155	8	2	10	4
Does Not Apply	22	3	1	6	0	0	0	
Scheduling of Foster Care Review	6	1	1	6	0	0	0	
Notification of Paternity Processed	2	0	0	3	0	1	0	
Scheduling of Administrative Review	1	0	0	2	0	0	0	
Unknown	2	0	0	0	0	0	0	
Totals	4,566	2,353	315	3,292	1,633	244	1,520	13,9



Intake Actions at Referral

	White Male	African American Male	Other Race Male	White Female	African American Female	Other Race Female	Unknown Race or Sex	Total	% of Total Referrals
Petition Filed	39,179	17,078	1,929	25,897	11,160	1,440	6,818	103,501	53.70%
Motion Filed	3,917	1,639	261	3,253	1,177	219	1,527	11,993	6.22%
Citation Processed	10,824	9,531	224	5,305	3,993	154	435	30,466	15.81%
Paternity Processed Notice	39	2	5	31	0	3	4	84	0.04%
Schedule Judicial Review	15,594	2,417	566	10,531	968	404	3,069	33,549	17.41%
Schedule Admin Review	2,676	328	85	1,712	242	90	200	5,333	2.77%
Schedule Foster Care Review	1,183	435	136	1,041	270	123	250	3,438	1.78%
Unknown	26	49	1	13	7	1	2	99	0.05%
Does Not Apply	1,123	70	21	704	37	21	12	1,988	1.03%
Other	870	297	42	659	205	42	176	2,291	1.19%
Totals	75,431	31,846	3,270	49,146	18,059	2,497	12,493	192,742	





Source of Referral

(by Type)


		White Male	African American Male	Other Race Male	White Female	African American Female	Other Race Female	Unknown Race or Sex	Total
<u>Delinquent</u>									
Law Enforcement		20,136	12,824	600	8,194	4,628	262	1,091	47,735
Court Staff		1,989	1,168	93	1,074	347	59	76	4,806
District Attorney's Office		438	550	86	418	533	89	6	2,120
Victim		648	216	19	490	215	34	52	1,674
DCS		847	311	37	319	49	15	22	1,600
School		550	108	19	248	75	11	12	1,000
Parents		296	132	19	204	136	16	9	812
Other		149	99	8	71	45	8	24	404
Other State Department		188	99 24	4	71		2	12	317
Other Court		115	66	8	79 72	8	0	4	274
						9			
Social Agency Relatives		140	26	9	31	5	0	12	223
Child & Parent		37	6	2	20	6	0	2	73
Self		11	2	0	16	1	1	0	31
		15	1	2	7	2	0	3	30
Unknown		7	0	1	1	0	0	1	10
CSA		3	2	0	2	0	0	1	3
Hospital		4	0	0	1	1	0	0	6
	Totals	25,573	15,535	907	11,247	6,060	497	1,327	61,146
Status/Unruly									
School		4,535	882	152	3,325	760	100	343	10,097
Law Enforcement		3,346	2,295	139	1,954	1,374	90	507	9,705
Parents		970	579	55	965	574	70	154	3,367
Court Staff		579	152	32	336	108	22	34	1,263
DCS		226	265	28	218	168	10	20	935
Other		68	85	8	95	84	9	18	367
Relatives		83	52	10	80	66	9	3	303
Other State Department		36	7	0	13	4	0	0	60
Other Court		22	6	1	15	1	0	0	45
Victim		11	5	0	4	3	0	0	23
Social Agency		12	3	0	3	2	0	1	21
Hospital		3	4	1	5	5	1	1	20
Unknown		7	1	3	4	2	0	2	19
Self		2	1	0	4	0	0	1	8
Child & Parent		2	0	0	5	0	0	0	7
CSA		3	0	0	2	0	0	1	6
District Attorney's Office		3 1	0	0	0	0	0		
District Attorney's Office	Totals	9,906	4,337		7,028	3,151	311	0 1,085	26,247
				429					



Source of Referral

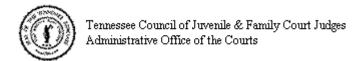
(by Type)

Dependency and Neglect DCS	Total	Unknown Race or Sex	Other Race Female	African American Female	White Female	Other Race Male	African American Male	White Male	
DCS									dency and Neglect
Parents	0.067	1.007	156	420	2 774	176	200	2.040	deficy and regicet
Relatives 526 67 18 451 66 16 69 Social Agency 52 241 12 50 248 14 2 School 106 81 3 83 92 1 43 Other 145 39 14 142 22 14 32 Court Staff 71 24 6 80 22 6 17 Law Enforcement 18 3 1 13 3 3 1 CSA 10 0 0 10 0	9,867								
Social Agency 52 241 12 50 248 14 2 School 106 81 3 83 92 1 43 Other 145 39 14 142 22 14 32 Court Staff 71 24 6 80 022 6 17 Law Enforcement 18 3 1 13 3 3 1 CSA 10 0 0 10 0 0 0 0 Other Court 9 0 1 4 0 0 3 1 0	2,067								
School 106 81 3 83 92 1 43 Other 145 39 14 142 22 14 32 Court Staff 71 24 6 80 22 6 17 Law Enforcement 18 3 1 13 3 3 1 CSA 10 0 0 10 0 0 0 Other Court 9 0 1 4 0 0 3 Child & Parent 6 0 0 7 0 0 0 Other State Department 5 0 0 5 0	1,213								
Other 145 39 14 142 22 14 32 Court Staff 71 24 6 80 22 6 17 Law Enforcement 18 3 1 13 3 3 1 CSA 10 0 0 10 0 0 0 Other Court 9 0 1 4 0 0 3 Child & Parent 6 0 0 7 0 0 0 Other State Department 5 0 0 5 0 0 0 District Attorney's Office 3 1 0 1 0	619								gency
Court Staff 71 24 6 80 22 6 17 Law Enforcement 18 3 1 13 3 3 1 CSA 10 0 0 10 0 0 0 Other Court 9 0 1 4 0 0 3 Child & Parent 6 0 0 7 0 0 0 Other State Department 5 0 0 5 0 0 0 District Attorney's Office 3 1 0 1 0 0 0 Unknown 0	409								
Law Enforcement 18 3 1 13 3 3 1 CSA 10 0 0 10 0 0 0 Other Court 9 0 1 4 0 0 3 Child & Parent 6 0 0 7 0 0 0 Child & Parent 5 0 0 5 0 0 0 Child & Parent 5 0 0 5 0 0 0 District Attorney's Office 3 1 0 1 0 0 0 Wichit 0 <td>408</td> <td></td> <td></td> <td></td> <td></td> <td></td> <td></td> <td></td> <td>-44</td>	408								-44
CSA 10 0 0 10 0 0 Other Court 9 0 1 4 0 0 3 Child & Parent 6 0 0 7 0 0 0 Other State Department 5 0 0 5 0 0 0 District Attorney's Office 3 1 0 1 0 0 0 Self 2 1 0 1 0 0 0 Unknown 0 0 0 0 0 0 0 0 Victim 0 <t< td=""><td>226</td><td></td><td></td><td></td><td></td><td></td><td></td><td></td><td></td></t<>	226								
Other Court 9 0 1 4 0 0 3 Child & Parent 6 0 0 7 0 0 0 Other State Department 5 0 0 5 0 0 0 District Attorney's Office 3 1 0 1 0 0 0 Self 2 1 0 1 0 0 0 0 Unknown 0 0 0 0 0 0 0 0 0 Unknown 0	42								orcement
Child & Parent 6 0 0 7 0 0 Other State Department 5 0 0 5 0 0 District Attorney's Office 3 1 0 1 0 0 Self 2 1 0 1 0 0 0 Unknown 0 0 0 0 1 0 0 0 Victim 0	20								
Other State Department 5 0 0 5 0 0 0 District Attorney's Office 3 1 0 1 0 0 0 Self 2 1 0 1 0 0 0 Unknown 0 0 0 0 0 0 0 0 Victim 0	17								
District Attorney's Office	13								
Self 2 1 0 1 0 0 Unknown 0 0 0 1 0 0 0 Victim 0 0 0 0 0 0 0 1 Hospital 0 0 0 0 0 0 0 0 Totals 5,251 1,373 267 5,057 1,437 245 1,292 Other Violations Court Staff 102 6 2 565 11 1 2 DCS 43 4 1 26 0 0 0 District Attorney's Office 11 4 1 6 0 0 0 Law Enforcement 6 0 0 3 0 0 0 Characteristic Attorney's Office 11 4 1 6 0 0 0 Case of Section Active Section Active Section Active	10								
Unknown 0 0 0 1 0 0 0 Victim 0 0 0 0 0 0 0 1 Hospital 0 0 0 0 0 0 0 Totals 5,251 1,373 267 5,057 1,437 245 1,292 Other Violations Court Staff 102 6 2 56 11 1 2 DCS 43 4 1 26 0 0 0 District Attorney's Office 11 4 1 6 0 0 0 Law Enforcement 6 0 0 3 0 0 0 Other Court 1 0 0 2 0 0 0 School 1 0 0 0 0 0 0 School 1 0 0 0 <td>5</td> <td></td> <td>-</td> <td></td> <td></td> <td>_</td> <td></td> <td></td> <td>ttorney's Office</td>	5		-			_			ttorney's Office
Victim 0 0 0 0 0 0 0 1 Hospital 0 0 0 0 0 0 0 0 Totals 5,251 1,373 267 5,057 1,437 245 1,292 Other Violations Court Staff 102 6 2 56 11 1 2 DCS 43 4 1 26 0 0 0 District Attorney's Office 11 4 1 6 0 0 0 Law Enforcement 6 0 0 3 0 0 0 Law Enforcement 1 0 0 2 0 0 0 Other Court 1 0 0 2 0 0 0 School 1 0 0 0 0 0 0 0 Self 0 1	4								
Hospital 0	1		-		-		-	-	1
Other Violations Court Staff 102 6 2 56 11 1 2 DCS 43 4 1 26 0 0 0 District Attorney's Office 11 4 1 6 0 0 0 Law Enforcement 6 0 0 3 0 0 0 Other Court 1 0 0 2 0 0 0 School 1 0 0 1 0 0 0 0 School 1 0 0 1 0	1	-							
Other Violations Court Staff 102 6 2 56 11 1 2 DCS 43 4 1 26 0 0 0 District Attorney's Office 11 4 1 6 0 0 0 Law Enforcement 6 0 0 3 0 0 0 Other Court 1 0 0 2 0 0 0 School 1 0 0 2 0 0 0 School 1 0 0 1 0 0 0 0 Other State Department 1 0 <	0	0	0	0	0	0	0	0	
Court Staff 102 6 2 56 11 1 2 DCS 43 4 1 26 0 0 0 District Attorney's Office 11 4 1 6 0 0 0 Law Enforcement 6 0 0 3 0 0 0 Other Court 1 0 0 2 0 0 0 School 1 0 0 1 0 0 0 0 Other State Department 1 0	14,922	1,292	245	1,437	5,057	267	1,373	5,251	Totals
Court Staff 102 6 2 56 11 1 2 DCS 43 4 1 26 0 0 0 District Attorney's Office 11 4 1 6 0 0 0 Law Enforcement 6 0 0 3 0 0 0 Other Court 1 0 0 2 0 0 0 School 1 0 0 1 0 0 0 0 Other State Department 1 0									Violations
DCS 43 4 1 26 0 0 0 District Attorney's Office 11 4 1 6 0 0 0 Law Enforcement 6 0 0 3 0 0 0 Other Court 1 0 0 2 0 0 0 School 1 0 0 1 0 0 0 0 School 1 0 0 1 0 0 0 0 0 Other State Department 1 0	180	2	1	11	56	2	6	102	
District Attorney's Office 11 4 1 6 0 0 0 Law Enforcement 6 0 0 3 0 0 0 Other Court 1 0 0 2 0 0 0 School 1 0 0 1 0 0 0 0 Other State Department 1 0	74								
Law Enforcement 6 0 0 3 0 0 0 Other Court 1 0 0 2 0 0 0 School 1 0 0 1 0 0 0 0 0 Other State Department 1 0 <td>22</td> <td></td> <td></td> <td></td> <td></td> <td></td> <td></td> <td></td> <td>attorney's Office</td>	22								attorney's Office
Other Court 1 0 0 2 0 0 0 School 1 0 0 1 0	9								
School 1 0 0 1 0 0 0 Other State Department 1 0<	3								
Other State Department 1 0	2								Tall Control of the C
Self 0 1 0 0 0 0 0 Child & Parent 0 0 0 0 0 0 0 CSA 0 0 0 0 0 0 0 0 Hospital 0 0 0 0 0 0 0 0 Other 0 0 0 0 0 0 0 0 0 Parents 0 0 0 0 0 0 0 0 0 Relatives 0 0 0 0 0 0 0 0 0 Unknown 0 0 0 0 0 0 0 0 0 0	1								ate Denartment
Child & Parent 0	1								2.0 2 sparanon
CSA 0 0 0 0 0 0 0 0 0 0 0 0 0 0 0 0 0 0 0	0								Parent
Hospital 0<	0								u. u
Other 0 <td>0</td> <td>ū</td> <td>-</td> <td>-</td> <td>-</td> <td>-</td> <td>-</td> <td>-</td> <td></td>	0	ū	-	-	-	-	-	-	
Parents 0 </td <td>0</td> <td></td> <td></td> <td></td> <td></td> <td></td> <td></td> <td></td> <td></td>	0								
Relatives 0 0 0 0 0 0 0 Social Agency 0 0 0 0 0 0 0 0 Unknown 0 0 0 0 0 0 0 0	0								
Social Agency 0 0 0 0 0 0 0 Unknown 0 0 0 0 0 0 0									
Unknown 0 0 0 0 0 0	0								
	0								
VICUITI U U U U U U U	0								1
Totals 165 15 4 94 11 1 2	292								



Source of Referral (by Type)

		White Male	African American Male	Other Race Male	White Female	African American Female	Other Race Female	Unknown Race or Sex	Total
Special Proceedings									
Court Staff		15,128	2,325	541	10,212	1,228	446	2,845	32,725
DCS		4,438	573	275	3,921	317	227	727	10,478
Parents		2,455	1,855	168	2,311	1,740	176	990	9,695
District Attorney's Office		2,192	1,027	122	1,551	510	127	1,137	6,666
Other		1,603	1,665	89	846	1,280	71	891	6,445
Relatives		1,563	419	99	1,476	374	99	271	4,301
Other State Department		1,329	214	29	1,142	154	30	248	3,146
Social Agency		226	106	7	233	111	5	10	698
Self		330	7	6	252	5	4	7	611
Law Enforcement		290	21	6	126	16	4	24	487
School		203	6	3	130	15	6	2	365
Other Court		87	6	2	109	2	0	2	208
Child & Parent		92	3	0	86	4	2	3	190
Hospital		5	0	0	10	1	0	101	117
Unknown		8	1	0	10	2	0	7	28
Victim		8	2	1	7	6	1	2	27
CSA		13	3	0	6	2	1	0	25
	Totals	29,970	8,233	1,348	22,428	5,767	1,199	7,267	76,212
	. Otalo		-,	.,	,		-,,	- ,	,
All Other Referrals									
Unknown		637	1,008	113	574	832	72	616	3,852
DCS		1,071	113	49	843	67	55	172	2,370
Law Enforcement		671	739	23	200	392	13	49	2,087
Other		563	153	35	506	81	29	332	1,699
Parents		509	141	25	434	116	26	142	1,393
Court Staff		541	76	35	257	37	14	73	1,033
Relatives		101	25	11	114	18	14	48	331
School		80	10	0	156	20	1	11	278
Self		92	31	1	40	6	7	13	190
Other State Department		96	2	6	57	1	0	21	183
Social Agency		57	18	6	44	40	7	5	177
District Attorney's Office		49	10	3	29	3	4	8	106
Other Court		29	18	6	18	15	1	19	106
Child & Parent		38	4	0	11	3	1	5	62
Victim		31	5	2	9	2	0	5	54
CSA		1	0	0	0	0	0	1	2
Hospital		0	0	0	0	0	0	0	0
Ποοριιαι	Tatala								
	Totals	4,566	2,353	315	3,292	1,633	244	1,520	13,923



Six Most Frequent Referral Reasons

(by Source)

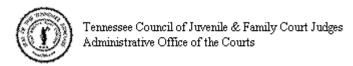
	White Male	African American Male	Other Race Male	White Female	African American Female	Other Race Female	Unknown Race or Sex	Total
Law Enforcement								
1. Traffic	7,184	1,240	129	3,913	530	86	448	13,530
2. Assault	1,453	1,691	66	741	1,170	41	84	5,246
3. Theft of Property	1,772	1,622	55	792	804	30	80	5,155
4. Disorderly Conduct	753	1,440	41	399	1,149	25	83	3,890
5. In-State Runaway	546	646	34	687	700	31	305	2,949
6. Possession of Controlled Substances	1,359	863	45	367	80	10	70	2,794
<u>Parents</u>								
1. Custody	1,214	680	80	1,155	587	99	163	3,978
2. Dependency / Neglect	439	525	35	425	555	35	26	2,040
3. Visitation	493	370	50	481	376	38	191	1,999
4. Child Support	372	281	13	315	253	5	519	1,758
5. Unruly Behavior	641	249	31	564	182	36	40	1,743
6. In-State Runaway	301	326	22	374	390	34	114	1,561
<u>Relatives</u>								
1. Custody	1,261	387	90	1,166	344	87	154	3,489
2. Dependency / Neglect	507	67	17	434	66	15	65	1,171
3. Child Support	159	16	4	176	15	5	97	472
4. Other	101	25	11	114	18	14	48	331
5. Visitation	75	10	3	76	3	3	10	180
6. Unruly Behavior	54	18	8	42	23	3	2	150
<u>Self</u>								
1. Child Support	263	2	3	167	2	4	4	445
2. Other	92	31	1	40	6	7	13	190
3. Custody	45	4	2	47	3	0	2	103
4. Visitation	13	1	0	24	0	0	0	38
5. Sexual Abuse of a Child	9	0	0	4	0	0	1	14
6. Paternity / Legitimation	5	0	0	7	0	0	1	13
<u>School</u>								
1. Truancy	3,310	764	127	2,993	716	93	321	8,324
2. Possession of Tobacco Products	919	55	9	180	15	1	8	1,187
3. Dependency / Neglect	104	80	3	83	92	1	43	406
4. Unruly Behavior	216	47	13	70	16	2	10	374
5. Disorderly Conduct	120	52	9	68	54	8	4	315
6. Judicial Review	158	6	2	120	13	6	2	307
Community Service Agencies								
1. Dependency / Neglect	9	0	0	10	0	0	0	19
2. Custody	7	1	0	6	1	1	0	16
3. Judicial Review	5	2	0	0	1	0	0	8
4. Unruly Behavior	3	0	0	2	0	0	0	5
5. Violation of Probation	1	1	0	0	0	0	1	3
6. Assault	1	0	0	1	0	0	0	2



Six Most Frequent Referral Reasons

(by Source)

	White Male	African American Male	Other Race Male	White Female	African American Female	Other Race Female	Unknown Race or Sex	Tota
Department of Children's Services	<u>s</u>							
Dependency / Neglect	3,452	348	154	3,319	390	133	1,017	8,813
2. Foster Care Review	1,590	204	111	1,502	137	88	262	3,894
3. Judicial Review	1,661	221	118	1,386	112	90	225	3,813
4. Other	1,071	113	49	843	67	55	172	2,370
5. Custody	572	65	26	547	34	19	92	1,35
6. Violation of Probation	673	193	24	244	42	3	13	1,19
Other State Department								
1. Child Support	1,295	208	29	1,115	148	30	244	3,069
2. Other	96	2	6	57	1	0	21	18
3. Violation of Probation	92	4	1	38	3	0	1	13
4. Contempt of Court	49	4	2	37	3	2	6	10
5. Violation of a Valid Court Order	29	7	0	10	1	0	0	4
6. Paternity / Legitimation	7	6	0	14	5	0	3	3
District Attorney's Office								
1. Child Support	1,708	736	75	1,311	395	99	965	5,28
2. Contempt of Court	435	542	86	414	533	87	4	2,10
3. Judicial Review	338	154	10	147	18	1	93	76
4 . Paternity / Legitimation	117	137	37	81	97	27	75	57
5. Other	49	10	3	29	3	4	8	10
6 . Request for Medical Treatment	24	0	0	10	0	0	2	3
Court Staff								
1 . Judicial Review	12,341	1,760	452	8,518	812	332	2,630	26,84
2. Administrative Review	2,530	207	55	1,498	174	59	5	4,52
3. Violation of Probation	1,237	923	60	482	239	32	45	3,01
4. Contempt of Court	516	78	24	461	31	25	4	1,13
5. Other	541	76	35	257	37	14	73	1,03
6. Foster Care Review	198	272	32	134	183	49	84	95
Social Agency								
1. Dependency / Neglect	52	241	12	49	248	14	0	61
2. Child Support	181	2	2	198	2	0	8	39
3 . Administrative Review	11	91	3	6	96	3	0	21
4. Other	57	18	6	44	40	7	5	17
5. Violation of Probation	108	14	5	28	2	0	11	16
6. Foster Care Review	18	0	0	17	0	1	2	38
Other Court								
1. Judicial Review	75	2	2	92	1	0	2	17
2. Other	29	18	6	18	15	1	19	10
3. Theft of Property	21	9	1	20	4	0	1	5
4. Assault	6 9	20 2	1 2	4 15	0	0	0	3 ⁻ 28
5. Possession / Consumption of Alcohol								



Six Most Frequent Referral Reasons

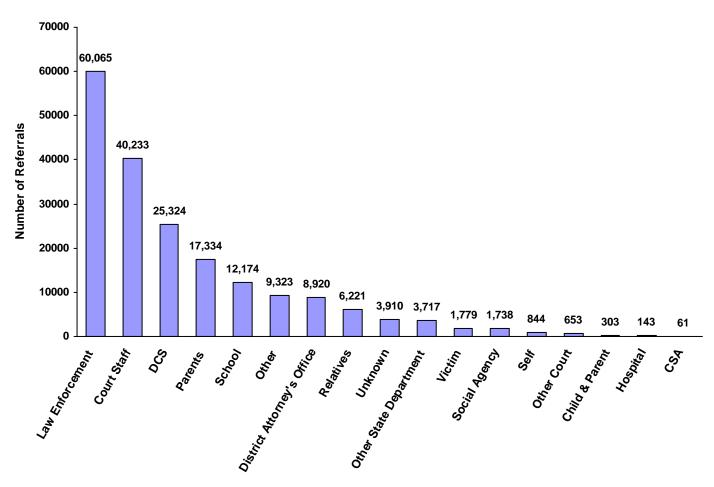
(by Source)

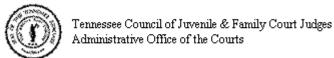
	White Male	African American Male	Other Race Male	White Female	African American Female	Other Race Female	Unknown Race or Sex	Tota
<u>Victim</u>								
1. Theft of Property	224	81	7	275	100	17	31	73
2. Assault	191	80	4	117	61	14	13	48
3. Vandalism	96	22	4	28	16	0	5	17
4. Harassment	45	5	2	45	23	1	1	12
5. Other	31	5	2	9	2	0	5	5
6. Criminal Trespass	28	8	1	6	0	0	1	4
Child & Parent								
1. Child Support	60	0	0	58	2	1	2	12
2. Other	38	4	0	11	3	1	5	6
3. Paternity / Legitimation	11	0	0	18	0	0	1	3
4. Assault	5	2	0	9	1	1	0	1
5. Custody	8	2	0	5	2	1	0	1
6. Visitation	9	0	0	3	0	0	0	1
<u>Hospital</u>								
Request for Medical Treatment	5	0	0	10	1	0	101	11
2. Unruly Behavior	1	1	0	4	4	1	1	1
3 . In-State Runaway	2	2	1	0	1	0	0	
4. Theft of Property	3	0	0	0	0	0	0	
5. Truancy	0	1	0	1	0	0	0	
6. Assault	0	0	0	0	1	0	0	
<u>Unknown</u>								
1. Other	637	1,008	113	574	832	72	616	3,85
2. Child Support	4	1	0	3	1	0	2	1
3. Unruly Behavior	3	0	2	3	2	0	0	1
4. Paternity / Legitimation	0	0	0	1	1	0	3	
5. Custody	1	0	0	2	0	0	1	
6. Judicial Review	3	0	0	1	0	0	0	
<u>Other</u>								
1. Child Support	604	1,049	52	360	924	42	518	3,54
2. Other	563	153	35	506	81	29	332	1,69
3. Judicial Review	595	273	2	147	33	0	152	1,20
4. Paternity / Legitimation	68	234	10	53	229	5	101	70
5. Custody	235	80	19	209	60	21	71	69
6. Dependency / Neglect	130	33	6	124	22	10	20	34



Source of Referrals

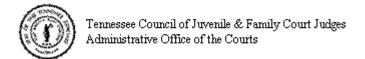
	White Male	African American Male	Other Race Male	White Female	African American Female	Other Race Female	Unknown Race or Sex	Total	% of Total Referrals
Law Enforcement	24,467	15,882	769	10,490	6,413	372	1,672	60,065	31.16%
Parents	4,679	3,234	303	4,352	3,121	323	1,322	17,334	8.99%
Relatives	2,310	569	140	2,141	530	138	393	6,221	3.23%
Self	441	42	9	304	13	11	24	844	0.44%
School	5,475	1,087	177	3,943	962	119	411	12,174	6.32%
CSA	30	5	0	20	2	1	3	61	0.03%
DCS	10,474	1,655	566	9,098	1,030	463	2,038	25,324	13.14%
Other State Department	1,655	247	39	1,296	167	32	281	3,717	1.93%
District Attorney's Office	2,694	1,592	212	2,005	1,046	220	1,151	8,920	4.63%
Court Staff	18,410	3,751	709	12,015	1,753	548	3,047	40,233	20.87%
Social Agency	487	394	34	361	406	26	30	1,738	0.90%
Other Court	263	96	18	220	27	1	28	653	0.34%
Victim	698	228	22	510	226	35	60	1,779	0.92%
Child & Parent	149	9	0	125	8	4	8	303	0.16%
Hospital	12	4	1	16	7	1	102	143	0.07%
Unknown	659	1,010	117	590	836	72	626	3,910	2.03%
Other	2,528	2,041	154	1,660	1,512	131	1,297	9,323	4.84%
Totals	75,431	31,846	3,270	49,146	18,059	2,497	12,493	192,742	





Referral Reasons

			, p ,					
	White Male	African American Male	Other Race Male	White Female	African American Female	Other Race Female	Unknown Race or Sex	Tota
<u> Delinguent</u>								
Offenses Against Persons								
Assault	1,907	1,865	88	1,019	1,282	59	110	6,33
Aggravated Assault	380	396	17	75	1,202	8	21	1,03
00	20	289	3	3	14	0	4	33
Aggravated Robbery Other Sexual Offenses	105	142		25	18	2	3	3
			5					
Reckless Endangerment	120	80	5	13	11	0	8	2
Robbery	30	195	2	2	6	1	0	2
Rape of a Child	97	79	2	9	6	0	3	1
Aggravated Sexual Battery	101	42	3	5	2	1	0	1
Attempted Crime Against a Person	26	60	0	3	3	0	5	
Rape	35	26	1	4	1	0	1	
Esp. Aggravated Robbery	16	13	0	4	0	0	5	
Sexual Abuse of a Child	26	1	0	10	0	0	1	
Aggravated Rape	5	20	3	2	0	0	0	
1st Degree Murder	6	14	0	3	1	0	0	
2nd Degree Murder	3	17	0	1	0	0	1	
Esp. Aggravated Kidnapping	4	10	0	4	1	1	0	
Aggravated Child Abuse / Neglect	5	2	0	8	2	1	0	
Aggravated Kidnapping	7	7	0	2	1	0	0	
Criminal Homicide	4	3	2	1	2	0	0	
Vehicular Homicide	2	1	0	0	0	0	0	
Aggravated Vehicular Homicide	0	0	0	1	0	0	0	
Voluntary Manslaughter	1	0	0	0	0	0	0	
Criminally Negligent Homicide	1	0	0	0	0	0	0	
Totals	2,901	3,262	131	1,194	1,485	73	162	9,2
0" 1 1 1 5								
Offenses Against Property Theft of Property	2,153	1,782	69	1,176	953	53	119	6,3
Vandalism	1,258	720	52	206	124	4	51	2,4
Aggravated Burglary	334	639	18	33	28	0	18	1,0
Burglary	589	286	17	47	14	0	29	9
Unauthorized Use of a Vehicle	56	46	2	19	5	1	2	1
Arson	41	27	1	8	3	0	0	
Illegal Poss/Use of Credit/Debit Cards	40	17	0	12	3 7	1		
•							0	
Forgery	14	18	1	8	4	0	0	
Cruelty to Animals	12	14	2	1	0	0	0	
Aggravated Arson	9	10	0	3	1	0	1	:
Worthless Checks	1	0	0	1	0	0	0	
Totals	4,507	3,559	162	1,514	1,139	59	220	11,10



Referral Reasons (by Type)

		(5)	,pc,					
	White Male	African American Male	Other Race Male	White Female	African American Female	Other Race Female	Unknown Race or Sex	Tota
<u>Delinguent</u>								
Illegal Conduct								
Traffic	7,232	1,242	129	3,928	533	86	451	13,60
Violation of Probation	2,336	1,189	96	876	302	40	76	4,91
Disorderly Conduct	917	1,509	52	490	1,212	33	91	4,30
Contempt of Court	1,180	761	127	1,044	681	128	37	3,95
Possession of Controlled Substances	1,444	882	48	409	86	10	74	2,95
Possession/Consumption of Alcohol	1,387	117	39	752	42	11	46	2,39
Other Drug Offenses	1,316	220	35	361	21	6	39	1,99
Criminal Trespass	407	809	17	88	180	7	16	1,52
Unlawful Carrying / Poss of a Weapon	188	471	11	13	30	4	21	73
Resist Stop/Frisk/Halt/Arrest/Search	184	256	5	52	104	3	10	61
Evading Arrest	188	354	4	31	21	2	12	61
Public Intoxication	235	87	7	94	16	3	4	44
Carrying Weapons on School Property	168	111	6	19	33	2	3	34
Harassment	122	43	4	95	37	4	2	30
Sale of Controlled Substances	92	154	7	17	16	3	4	29
Failure to Appear	61	96	2	50	54	2	18	28
Violation of Aftercare	110	88	6	27	8	9	0	24
Driving Under Influence (DUI)	165	15	4	36	3	1	12	23
Filing a False Police Report	86	19	5	53	20	5	5	19
Criminal Impersonation	45	55	3	35	8	2	5	1
Local Ordinances	63	41	1	25	14	2	2	14
Violation of Wildlife Regulations	138	0	1	6	0	0	2	14
Escape	33	52	1	17	9	1	3	1
Aggravated Criminal Trespass	31	44	3	4	1	0	7	(
Criminal Attempt	37	26	1	15	4	0	4	8
Gambling	0	73	0	2	1	1	1	7
Totals	18,165	8,714	614	8,539	3,436	365	945	40,77
Delinquent Totals	25,573	15,535	907	11,247	6,060	497	1,327	61,14
·	20,0:0	10,000					.,,,,,	V .,.
<u>Status</u> Truancy	3,739	1,185	145	3,269	851	101	344	9,6
In-State Runaway	1,098	1,300	88	1,322	1,361	88	447	5,70
Unruly Behavior	1,781	828	114	1,378	575	75	172	4,92
Possession of Tobacco Products	2,120	265	27	435	45	8	50	2,9
Violation of Curfew	696	662	36	338	274	22	66	2,09
	000	002						
Violation of a Valid Court Order	453	94	19	263	39	17	4	**
Violation of a Valid Court Order Out-of-State Runaway	453 19	94 3	19 0	263 23	39 6	17 0	4 2	88 5



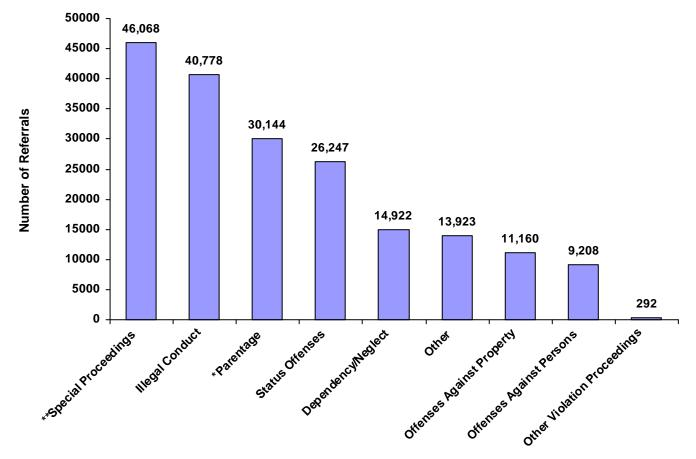
Referral Reasons (by Type)

		(2)	ypc,					
	White Male	African American Male	Other Race Male	White Female	African American Female	Other Race Female	Unknown Race or Sex	Tota
Dependency and Neglect								
Dependency / Neglect	4,801	1,322	235	4,544	1,397	217	1,191	13,707
Termination of Parental Rights	391	32	32	436	27	24	98	1,04
Physically Abused Child	35	18	0	40	13	0	3	10:
Sexually Abused Child	24	1	0	37	0	4	0	6
Total	s 5,251	1,373	267	5,057	1,437	245	1,292	14,92
Other Violations								
Violation of Pretrial Diversion	118	12	2	60	9	1	2	20
Violation of Informal Adjustment	47	3	2	34	2	0	0	8
Total	s 165	15	4	94	11	1	2	29
Child Support Custody Visitation Paternity / Legitimation	4,768 3,395 734 453	2,384 1,233 401 463	179 218 57 60	3,810 3,167 699 386	1,802 1,048 396 413	197 228 44 48	2,503 505 262 291	15,64 9,79 2,59 2,11
Total Other	s 9,350	4,481	514	8,062	3,659	517	3,561	30,14
Judicial Review	15,479	2,444	600	10,601	1,013	437	3,140	33,71
Administrative Review	3,260	827	91	2,057	768	107	112	7,22
Foster Care Review	1,819	478	143	1,665	325	138	350	4,91
Request for Medical Treatment	62	3	0	37	2	0	104	20
Consent to Marry	0	0	0	6	0	0	0	
Total	s 20,620	3,752	834	14,366	2,108	682	3,706	46,06
Special Proceedings Total	s 29,970	8,233	1,348	22,428	5,767	1,199	7,267	76,21
All Other Referrals								
Other	4,566	2,353	315	3,292	1,633	244	1,520	13,92
Total	s 4,566	2,353	315	3,292	1,633	244	1,520	13,92



Referrals (by Type)

	White Male	African American Male	Other Race Male	White Female	African American Female	Other Race Female	Unknown Race or Sex	Total	% of Total Referrals
Delinquent									
Offenses Against Persons	2,901	3,262	131	1,194	1,485	73	162	9,208	4.78%
Offenses Against Property	4,507	3,559	162	1,514	1,139	59	220	11,160	5.79%
Illegal Conduct	18,165	8,714	614	8,539	3,436	365	945	40,778	21.16%
Status Offenses	9,906	4,337	429	7,028	3,151	311	1,085	26,247	13.62%
Dependency/Neglect	5,251	1,373	267	5,057	1,437	245	1,292	14,922	7.74%
Other Violation Proceedings	165	15	4	94	11	1	2	292	0.15%
Parentage*	9,350	4,481	514	8,062	3,659	517	3,561	30,144	15.64%
Special Proceedings**	20,620	3,752	834	14,366	2,108	682	3,706	46,068	23.90%
Other	4,566	2,353	315	3,292	1,633	244	1,520	13,923	7.22%
Totals	75,431	31,846	3,270	49,146	18,059	2,497	12,493	192,742	



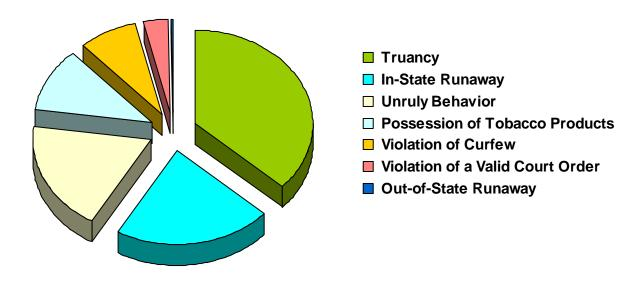
^{*} Parentage includes: Custody, Visitation, Paternity/Legitimation and Child Support

A Status offense is an offense committed by a child that if committed by an adult, would not be considered an offense or unlawful act. An example of this is smoking when not legally an adult.



^{**}Special Proceedings include: Judicial Review, Administrative Review, Foster Care Review, Request for Medical Treatment and Consent to Marry

Referrals for Status/Unruly Offenses



Referral Reason	Count	Percent
Truancy	9,634	36.71%
In-State Runaway	5,704	21.73%
Unruly Behavior	4,923	18.76%
Possession of Tobacco Products	2,950	11.24%
Violation of Curfew	2,094	7.98%
Violation of a Valid Court Order	889	3.39%
Out-of-State Runaway	53	0.20%
Total	26,247	

Delinquent Referrals

(by Sex)

	White	African American	Native American	Asian	Mixed Race	Unknown Race	Total
Male	25,573	15,535	24	107	776	892	42,907
Female	11,247	6,060	15	61	421	324	18,128
Unknown Sex	5	3	0	1	0	102	111
Totals	36,825	21,598	39	169	1,197	1,318	61,146

Status/Unruly Referrals

(by Sex)

	White	African American	Native American	Asian	Mixed Race	Unknown Race	Total
Male	9,906	4,337	14	84	331	493	15,165
Female	7,028	3,151	9	60	242	519	11,009
Unknown Sex	3	9	0	0	0	61	73
Totals	16,937	7,497	23	144	573	1,073	26,247

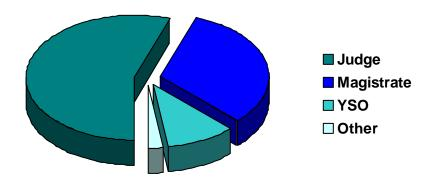
Dependency/Neglect/Abuse Referrals

(by Sex)

	White	African American	Native American	Asian	Mixed Race	Unknown Race	Total
Male	5,251	1,373	11	11	245	421	7,312
Female	5,057	1,437	10	21	214	483	7,222
Unknown Sex	14	3	0	0	0	371	388
Totals	10,322	2,813	21	32	459	1,275	14,922

Breakdown of Referrals by the Person Executing the Action

Juvenile Court cases and referrals can be disposed by either a Judge, Magistrate, Youth Services Officer (YSO) or Probation Officer (PO). All cases involving a formal hearing and an adjudication can only be disposed by judges, magistrates, and special judges. Cases that are handled informally through either an informal adjustment, pre-trial diversion, or any other type of informal, non-judicial action can be disposed by persons designated by the court to take action.



	Referrals	% of Referrals
Judge	106,566	55.29%
Magistrate	62,069	32.20%
YSO	19,728	10.24%
Other	4,379	2.27%
Total	192,742	



Dispositional Actions

Case Outcomes

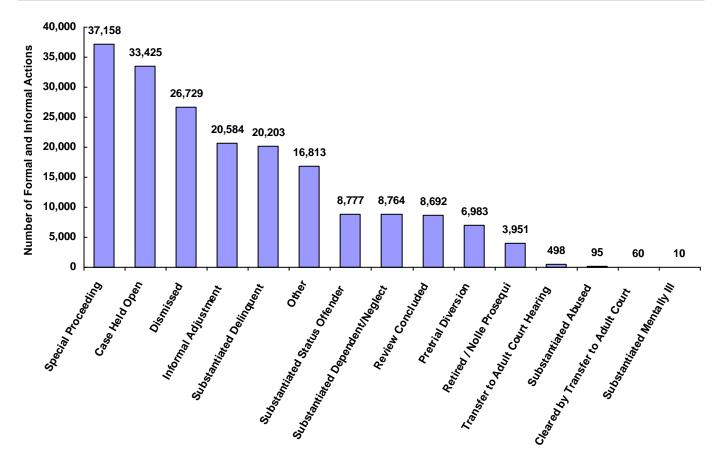
Dispositional Actions

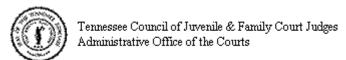
After a referral is made to the juvenile court, decisions are made regarding how the court will proceed. If the decision is made to handle the referral informally, two options are open to the court: Pretrial Diversion and Informal Adjustment. These two procedures are quite similar in that they are both a voluntary agreement between the court officer, the child, and the parents to address the problem but avoid a formal court hearing and an official finding of guilt. The difference between Pretrial Diversion and Informal Adjustment is the extent to which the Judge or Magistrate is involved. Pretrial Diversion requires judicial approval of the voluntary agreement. Informal Adjustment is subject to judicial approval, but does not require it prior to initiation.

When the court believes that it is in the best interest of the child and/or the community, a Formal Adjudicatory Proceeding or Hearing is held regarding the child's referral to juvenile court. The adjudicatory hearing is a formal proceeding in which the Judge or Magistrate determines whether the motion made on behalf of the child (or the complaint made against the child) is substantiated. If substantiation of the motion/complaint occurs, a dispositional hearing must be held; this can happen either immediately or at a later date.

Dispositional Actions (by Type)

	White Male	African American Male	Other Race Male	White Female	African American Female	Other Race Female	Unknown Race or Sex	Total	% of Total Referrals
<u>Formal</u>									
Dismissed	9,495	4,562	480	6,818	3,715	445	1,214	26,729	13.87%
Retired / Nolle Prosequi	1,541	999	75	773	339	31	193	3,951	2.05%
Substantiated Delinquent	8,853	5,898	340	3,097	1,472	162	381	20,203	10.48%
Substantiated Status Offender	3,906	1,064	192	2,365	757	97	396	8,777	4.55%
Substantiated Dependent/Neglect	2,945	1,072	186	2,834	1,029	183	515	8,764	4.55%
Substantiated Abused	24	7	4	34	17	1	8	95	0.05%
Substantiated Mentally III	2	4	0	4	0	0	0	10	0.01%
<u>Informal</u>									
Informal Adjustment	5,853	7,023	155	3,444	3,765	105	239	20,584	10.68%
Pretrial Diversion	2,924	1,434	73	1,580	700	82	190	6,983	3.62%
Transfer to Adult Court Hearing	122	344	6	12	14	0	0	498	0.26%
Cleared by Transfer to Adult Court	39	7	0	14	0	0	0	60	0.03%
Special Proceeding	13,900	3,729	724	11,102	2,645	615	4,443	37,158	19.28%
Review Concluded	3,644	761	162	2,596	439	151	939	8,692	4.51%
Case Held Open	15,458	2,980	667	9,357	1,538	459	2,966	33,425	17.34%
Unknown	0	0	0	0	0	0	0	0	0.00%
Other	6,725	1,962	206	5,116	1,629	166	1,009	16,813	8.72%
Totals	75,431	31,846	3,270	49,146	18,059	2,497	12,493	192,742	





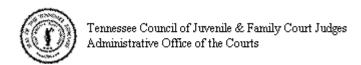
Formal and Informal Actions (by Type)

Offenses Against Persons Substantiated Delinquent Informal Adjustment Case Held Open Dismissed Pretrial Diversion		000							
Substantiated Delinquent Informal Adjustment Case Held Open Dismissed		000							
Substantiated Delinquent Informal Adjustment Case Held Open Dismissed		000							
Case Held Open Dismissed		892	1,022	56	327	268	25	35	2,62
Dismissed		287	1,191	7	139	848	7	7	2,48
Dismissed		573	129	28	244	73	17	30	1,0
Pretrial Diversion		353	237	15	161	89	8	14	8
1 Tetrial Diversion		261	258	8	145	91	9	15	7
Retired / Nolle Prosequi		139	163	7	44	63	6	20	4
Other		131	70	5	41	30	0	7	2
Special Proceeding		142	10	1	52	8	1	29	2
Transfer to Adult Court Hearing		29	158	1	5	2	0	0	_ 1:
Substantiated Status Offender		35	17	0	13	10	0	3	
Review Concluded		28	2	3	16	3	0	1	
Cleared by Transfer to Adult Court		19	3	0	0	0	0	0	
Substantiated Dependent/Neglect		10	2	0	5	0	0	1	
Substantiated Abused		2	0	0	2	0	0	0	
Substantiated Mentally III		0	0	0	0	0	0	0	
Unknown		0	0	0	0	0	0	0	
Cinaban	Total	2,901	3,262	131	1,194	1,485	73	162	9,2
	Total	2,301	3,202	101	1,104	1,700		102	J,
elinguent									
Offenses Against Property Substantiated Delinquent		1,935	1,518	65	493	257	17	65	4,3
Informal Adjustment		456	1,042	20	356	609	10	18	2,5
Pretrial Diversion		494	235	9	244	95	25	43	1,1
Dismissed		460	273	17	143	63	3	27	9
Case Held Open		613	120	21	122	43	3	17	9
Retired / Nolle Prosequi		156	148	8	46	30	1	32	4
Other		136	80	4	43	28	0	8	2
Special Proceeding		106	15	11	35	4	0	1	1
Transfer to Adult Court Hearing		56	92	0	35 1	0	0	0	1
Substantiated Status Offender			13	J	•	•	· ·	·	
Review Concluded		55 20		5	20	6	0	1	1
		29	4	2	6	4	0	7	:
Substantiated Dependent/Neglect		6	17	0	1	0	0	1	:
Cleared by Transfer to Adult Court		4	2	0	4	0	0	0	
Substantiated Abused		1	0	0	0	0	0	0	
Substantiated Mentally III		0	0	0	0	0	0	0	
Unknown	Total	4,507	3, 559	0 162	0 1,514	0 1,139	5 9	2 20	11,1



Formal and Informal Actions (by Type)

	White Male	Millolloan	Other Race Male	White Female	African American Female	Other Race Female	Unknown Race or Sex	Tota
<u>elinquent</u>								
Illegal Conduct								
Substantiated Delinquent	4,315	5 2,646	160	1,440	577	81	192	9,41
Informal Adjustment	2,890	2,972	50	1,582	1,277	27	163	8,96
Dismissed	3,705	860	142	2,007	420	115	110	7,35
Case Held Open	2,400	761	123	1,265	541	63	100	5,25
Pretrial Diversion	1,240	490	25	504	187	15	87	2,54
Substantiated Status Offender	1,102	2 235	43	539	225	24	120	2,28
Other	1,056	173	22	472	73	12	64	1,87
Retired / Nolle Prosequi	670) 444	25	307	107	6	76	1,63
Special Proceeding	623	3 46	23	344	22	21	17	1,09
Review Concluded	122	2 12	0	60	3	1	8	20
Transfer to Adult Court Hearing	18	63	1	1	0	0	0	
Substantiated Dependent/Neglect	19	10	0	11	4	0	8	
Cleared by Transfer to Adult Court	2	0	0	4	0	0	0	
Substantiated Mentally III	1	2	0	2	0	0	0	
Substantiated Abused	C	0	0	1	0	0	0	
Unknown	C	0	0	0	0	0	0	
Т	otal 18,165	8,714	614	8,539	3,436	365	945	40,77
Delinquent T	otal 25,573	15,535	907	11,247	6,060	497	1,327	61,14
<u>atus</u>								
Dismissed	1,684	1,462	0-		4.550			
Substantiated Status Offender		,	85	1,808	1,556	103	569	7,2
	2,568		85 142	1,808 1,708	1,556 488	103 71	569 257	
Informal Adjustment	2,568 1,953	765						5,9
		3 765 3 1,299	142	1,708	488	71	257	5,9 5,2
Informal Adjustment	1,953	765 3 1,299 7 164	142 61	1,708 1,201	488 651	71 50	257 37	5,9 5,2 2,7
Informal Adjustment Case Held Open	1,953 1,367	765 3 1,299 7 164 4 208	142 61 56	1,708 1,201 963	488 651 126	71 50 25	257 37 74	5,9 5,2 2,7 1,4
Informal Adjustment Case Held Open Substantiated Delinquent	1,953 1,367 734	3 765 3 1,299 7 164 4 208 5 115	142 61 56 27	1,708 1,201 963 368	488 651 126 61	71 50 25 19	257 37 74 34	5,9 5,2 2,7 1,4
Informal Adjustment Case Held Open Substantiated Delinquent Other	1,953 1,367 734 505	3 765 3 1,299 7 164 4 208 5 115 9 149	142 61 56 27 9	1,708 1,201 963 368 239	488 651 126 61 87	71 50 25 19	257 37 74 34 22	5,9 5,2 2,7 1,4 9
Informal Adjustment Case Held Open Substantiated Delinquent Other Retired / Nolle Prosequi	1,953 1,367 734 505 329	3 765 3 1,299 7 164 4 208 5 115 9 149 0 115	142 61 56 27 9 17	1,708 1,201 963 368 239 217	488 651 126 61 87 72	71 50 25 19 13 6	257 37 74 34 22 39	5,9 5,2 2,7 1,4 9
Informal Adjustment Case Held Open Substantiated Delinquent Other Retired / Nolle Prosequi Pretrial Diversion	1,953 1,367 734 505 329 270	3 765 3 1,299 7 164 4 208 5 115 9 149 0 115 5 43	142 61 56 27 9 17	1,708 1,201 963 368 239 217 177	488 651 126 61 87 72 73	71 50 25 19 13 6	257 37 74 34 22 39 13	5,9 5,2 2,7 1,4 9 8 6
Informal Adjustment Case Held Open Substantiated Delinquent Other Retired / Nolle Prosequi Pretrial Diversion Special Proceeding	1,953 1,367 734 505 329 270 335	3 765 3 1,299 7 164 4 208 5 115 9 149 0 115 5 43 3	142 61 56 27 9 17 15	1,708 1,201 963 368 239 217 177 202	488 651 126 61 87 72 73 26	71 50 25 19 13 6 14	257 37 74 34 22 39 13	5,99 5,29 2,77 1,44 99 82 60
Informal Adjustment Case Held Open Substantiated Delinquent Other Retired / Nolle Prosequi Pretrial Diversion Special Proceeding Review Concluded	1,953 1,367 734 505 329 270 335	3 765 3 1,299 7 164 4 208 5 115 9 149 0 115 5 43 3 3	142 61 56 27 9 17 15 17	1,708 1,201 963 368 239 217 177 202 106	488 651 126 61 87 72 73 26 3	71 50 25 19 13 6 14 9	257 37 74 34 22 39 13 32	5,99 5,29 2,77 1,44 99 82 60
Informal Adjustment Case Held Open Substantiated Delinquent Other Retired / Nolle Prosequi Pretrial Diversion Special Proceeding Review Concluded Substantiated Dependent/Neglect	1,953 1,367 734 505 329 270 335 131	3 765 3 1,299 7 164 4 208 5 115 9 149 0 115 5 43 3 3	142 61 56 27 9 17 15 17 0	1,708 1,201 963 368 239 217 177 202 106 36	488 651 126 61 87 72 73 26 3	71 50 25 19 13 6 14 9	257 37 74 34 22 39 13 32 5	5,99 5,29 2,77 1,44 99 82 60
Informal Adjustment Case Held Open Substantiated Delinquent Other Retired / Nolle Prosequi Pretrial Diversion Special Proceeding Review Concluded Substantiated Dependent/Neglect Substantiated Mentally III	1,953 1,367 734 505 329 270 335 131 28	3 765 3 1,299 7 164 4 208 5 115 9 149 0 115 5 43 3 11 2 0	142 61 56 27 9 17 15 17 0	1,708 1,201 963 368 239 217 177 202 106 36	488 651 126 61 87 72 73 26 3 8	71 50 25 19 13 6 14 9 1	257 37 74 34 22 39 13 32 5 3	5,99 5,29 2,77 1,49 99 82 67
Informal Adjustment Case Held Open Substantiated Delinquent Other Retired / Nolle Prosequi Pretrial Diversion Special Proceeding Review Concluded Substantiated Dependent/Neglect Substantiated Mentally III Substantiated Abused	1,953 1,367 734 505 329 270 335 131 28	3 765 3 1,299 7 164 4 208 5 115 9 149 0 115 6 43 3 11 2 0	142 61 56 27 9 17 15 17 0 0	1,708 1,201 963 368 239 217 177 202 106 36 1	488 651 126 61 87 72 73 26 3 8 0	71 50 25 19 13 6 14 9 1 0 0	257 37 74 34 22 39 13 32 5 3 0	5,99 5,29 2,77 1,49 99 82 67
Informal Adjustment Case Held Open Substantiated Delinquent Other Retired / Nolle Prosequi Pretrial Diversion Special Proceeding Review Concluded Substantiated Dependent/Neglect Substantiated Mentally III Substantiated Abused Transfer to Adult Court Hearing	1,953 1,367 734 505 329 270 335 131 28	3 765 3 1,299 7 164 4 208 5 115 9 149 0 115 5 43 3 3 1 1 2 0 0 1	142 61 56 27 9 17 15 17 0 0 0	1,708 1,201 963 368 239 217 177 202 106 36 1 1	488 651 126 61 87 72 73 26 3 8 0	71 50 25 19 13 6 14 9 1 0 0	257 37 74 34 22 39 13 32 5 3 0 0	7,26 5,99 5,29 2,77 1,49 82 67 66 24

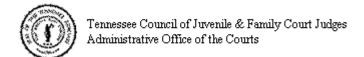


Formal and Informal Actions (by Type)

	White Male	African American Male	Other Race Male	White Female	African American Female	Other Race Female	Unknown Race or Sex	Total
pendency and Neglect								
Substantiated Dependent/Neglect	1,569	688	112	1,472	687	111	254	4,893
Case Held Open	1,358	56	61	1,280	65	54	327	3,20
Special Proceeding	1,151	97	41	1,129	92	36	500	3,04
Dismissed	330	381	27	330	396	34	49	1,54
Other	626	28	9	570	27	3	80	1,34
Pretrial Diversion	51	39	0	84	53	1	10	23
Review Concluded	66	6	4	87	10	1	37	21
Substantiated Delinquent	43	7	4	52	6	1	19	13
Informal Adjustment	6	28	2	8	46	3	0	9
Retired / Nolle Prosequi	18	10	1	15	17	0	5	6
Substantiated Abused	15	7	4	19	17	1	3	6
Substantiated Status Offender	17	16	0	10	12	0	8	6
Transfer to Adult Court Hearing	1	10	2	1	9	0	0	2
Substantiated Mentally III	0	0	0	0	0	0	0	(
Cleared by Transfer to Adult Court	0	0	0	0	0	0	0	
Unknown	0	0	0	0	0	0	0	(
Tot	al 5,251	1,373	267	5,057	1,437	245	1,292	14,92

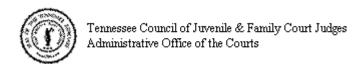
Other Violations

	Total	165	15	4	94	11	1	2	292
Unknown		0	0	0	0	0	0	0	
Cleared by Transfer to Adult Court		0	0	0	0	0	0	0	
Transfer to Adult Court Hearing		0	0	0	0	0	0	0	
Substantiated Mentally III		0	0	0	0	0	0	0	
Substantiated Abused		0	0	0	0	0	0	0	
Substantiated Dependent/Neglect		0	0	0	0	0	0	0	
Review Concluded		1	0	0	0	2	0	0	
Pretrial Diversion		4	0	0	1	0	0	0	
Retired / Nolle Prosequi		3	1	0	1	0	0	0	
Other		5	0	0	2	1	0	0	
Informal Adjustment		7	0	0	3	2	0	0	1
Special Proceeding		12	2	1	5	1	0	0	2
Case Held Open		20	2	0	9	0	1	0	;
Substantiated Status Offender		20	0	0	13	0	0	1	;
Dismissed		29	4	0	26	2	0	0	(
Substantiated Delinquent		64	6	3	34	3	0	1	1



Formal and Informal Actions (by Type)

		White Male	African American Male	Other Race Male	White Female	African American Female	Other Race Female	Unknown Race or Sex	Tota
ecial Proceedings									
<u>Parentage</u>									
Special Proceeding		3,566	1,329	186	3,155	1,065	201	2,039	11,5
Other		1,604	1,237	88	1,597	1,164	76	607	6,3
Dismissed		1,050	811	105	978	742	106	218	4,0
Case Held Open		1,579	496	56	1,006	222	52	386	3,7
Substantiated Dependent/Neglect		710	131	56	663	89	52	198	1,89
Pretrial Diversion		331	211	8	280	172	11	11	1,0
Substantiated Delinquent		199	148	7	169	139	10	3	6
Review Concluded		210	52	3	123	12	4	86	49
Retired / Nolle Prosequi		45	44	3	40	32	4	6	1
Informal Adjustment		53	19	1	45	20	1	5	14
Substantiated Status Offender		3	1	0	6	2	0	2	
Transfer to Adult Court Hearing		0	2	1	0	0	0	0	
Substantiated Abused		0	0	0	0	0	0	0	
Substantiated Mentally III		0	0	0	0	0	0	0	
Cleared by Transfer to Adult Court		0	0	0	0	0	0	0	
		_					-	_	
Unknown		0	0	0	0	0	0	0	
	Total	9, 350	0 4,481	0 514	8, 062	0 3,659	517	0 3,561	30,14
ecial Proceedings Other	Total	9,350	4,481	514	8,062	3,659	517	3,561	
pecial Proceedings Other Case Held Open	Total	9,350 7,234	4,481 1,227	514 308	8,062 4,288	3,659 454	517 241	3,561 1,945	15,69
Decial Proceedings Other Case Held Open Special Proceeding	Total	9,350 7,234 6,018	4,481 1,227 896	308 251	8,062 4,288 4,502	3,659 454 474	517 241 192	3,561 1,945 767	15,69 13,10
Other Case Held Open Special Proceeding Review Concluded	Total	9,350 7,234 6,018 2,868	1,227 896 665	308 251 145	4,288 4,502 2,060	3,659 454 474 382	241 192 141	3,561 1,945 767 676	15,69 13,10 6,9
Decial Proceedings Other Case Held Open Special Proceeding	Total	9,350 7,234 6,018 2,868 1,671	1,227 896 665 167	308 251 145 22	4,288 4,502 2,060 1,543	3,659 454 474 382 150	241 192 141 28	1,945 767 676 96	15,69 13,10 6,99 3,6
Other Case Held Open Special Proceeding Review Concluded Other Dismissed	Total	9,350 7,234 6,018 2,868	1,227 896 665 167 362	308 251 145	4,288 4,502 2,060 1,543 1,088	3,659 454 474 382 150 300	241 192 141	3,561 1,945 767 676	15,6 13,1 6,9 3,6 3,5
Decial Proceedings Other Case Held Open Special Proceeding Review Concluded Other Dismissed Substantiated Dependent/Neglect	Total	9,350 7,234 6,018 2,868 1,671	1,227 896 665 167 362 200	308 251 145 22	4,288 4,502 2,060 1,543	3,659 454 474 382 150	241 192 141 28	1,945 767 676 96 147 36	15,63 13,10 6,9 3,6 3,5 1,4
Case Held Open Special Proceedings Review Concluded Other Dismissed Substantiated Dependent/Neglect Substantiated Delinquent	Total	9,350 7,234 6,018 2,868 1,671 1,517 443 410	1,227 896 665 167 362 200 134	308 251 145 22 66 14 10	4,288 4,502 2,060 1,543 1,088 474 139	3,659 454 474 382 150 300 220 88	241 192 141 28 52 13 2	1,945 767 676 96 147 36 15	15,66 13,10 6,93 3,6 3,5 1,44
Case Held Open Special Proceedings Case Held Open Special Proceeding Review Concluded Other Dismissed Substantiated Dependent/Neglect Substantiated Delinquent Pretrial Diversion	Total	9,350 7,234 6,018 2,868 1,671 1,517 443 410 183	1,227 896 665 167 362 200 134 32	308 251 145 22 66 14	4,288 4,502 2,060 1,543 1,088 474 139 113	3,659 454 474 382 150 300 220 88 16	517 241 192 141 28 52 13 2 4	1,945 767 676 96 147 36 15	15,69 13,10 6,93 3,63 3,53 1,44
Case Held Open Special Proceedings Case Held Open Special Proceeding Review Concluded Other Dismissed Substantiated Dependent/Neglect Substantiated Delinquent Pretrial Diversion Retired / Nolle Prosequi	Total	9,350 7,234 6,018 2,868 1,671 1,517 443 410 183 127	1,227 896 665 167 362 200 134 32 26	308 251 145 22 66 14 10	4,288 4,502 2,060 1,543 1,088 474 139 113 72	3,659 454 474 382 150 300 220 88 16 10	241 192 141 28 52 13 2 4 5	1,945 767 676 96 147 36 15 8 5	15,69 13,10 6,93 3,6 3,53 1,40 79
Decial Proceedings Other Case Held Open Special Proceeding Review Concluded Other Dismissed Substantiated Dependent/Neglect Substantiated Delinquent Pretrial Diversion Retired / Nolle Prosequi Informal Adjustment	Total	9,350 7,234 6,018 2,868 1,671 1,517 443 410 183 127 63	1,227 896 665 167 362 200 134 32 26 26	308 251 145 22 66 14 10 6 7	4,288 4,502 2,060 1,543 1,088 474 139 113 72 40	3,659 454 474 382 150 300 220 88 16 10 8	241 192 141 28 52 13 2 4 5	1,945 767 676 96 147 36 15 8 5	15,69 13,10 6,93 3,6 3,53 1,40 79 30 29
Decial Proceedings Other Case Held Open Special Proceeding Review Concluded Other Dismissed Substantiated Dependent/Neglect Substantiated Delinquent Pretrial Diversion Retired / Nolle Prosequi Informal Adjustment Substantiated Status Offender	Total	7,234 6,018 2,868 1,671 1,517 443 410 183 127 63 69	1,227 896 665 167 362 200 134 32 26 26	308 251 145 22 66 14 10 6 7 4	4,288 4,502 2,060 1,543 1,088 474 139 113 72 40 28	3,659 454 474 382 150 300 220 88 16 10 8 4	241 192 141 28 52 13 2 4 5 2	1,945 767 676 96 147 36 15 8 5	15,69 13,10 6,93 3,6 3,53 1,40 79 30 29
Case Held Open Special Proceedings Case Held Open Special Proceeding Review Concluded Other Dismissed Substantiated Dependent/Neglect Substantiated Delinquent Pretrial Diversion Retired / Nolle Prosequi Informal Adjustment Substantiated Status Offender Substantiated Abused	Total	9,350 7,234 6,018 2,868 1,671 1,517 443 410 183 127 63 69 4	1,227 896 665 167 362 200 134 32 26 26 9	308 251 145 22 66 14 10 6 7 4 1	4,288 4,502 2,060 1,543 1,088 474 139 113 72 40 28 9	3,659 454 474 382 150 300 220 88 16 10 8 4	517 241 192 141 28 52 13 2 4 5 2 2 0	1,945 767 676 96 147 36 15 8 5 1	15,69 13,10 6,93 3,63 3,53 1,40 79 30 29
Case Held Open Special Proceedings Review Concluded Other Dismissed Substantiated Dependent/Neglect Substantiated Delinquent Pretrial Diversion Retired / Nolle Prosequi Informal Adjustment Substantiated Status Offender Substantiated Abused Transfer to Adult Court Hearing	Total	9,350 7,234 6,018 2,868 1,671 1,517 443 410 183 127 63 69 4 7	1,227 896 665 167 362 200 134 32 26 26 9 0	308 251 145 22 66 14 10 6 7 4 1 0	8,062 4,288 4,502 2,060 1,543 1,088 474 139 113 72 40 28 9 3	3,659 454 474 382 150 300 220 88 16 10 8 4 0 2	517 241 192 141 28 52 13 2 4 5 2 0 0	3,561 1,945 767 676 96 147 36 15 8 5 1 5 0	15,69 13,10 6,93 3,63 3,53 1,40 79 30 29
Case Held Open Special Proceedings Case Held Open Special Proceeding Review Concluded Other Dismissed Substantiated Dependent/Neglect Substantiated Delinquent Pretrial Diversion Retired / Nolle Prosequi Informal Adjustment Substantiated Status Offender Substantiated Abused Transfer to Adult Court Hearing Cleared by Transfer to Adult Court	Total	9,350 7,234 6,018 2,868 1,671 1,517 443 410 183 127 63 69 4 7 6	1,227 896 665 167 362 200 134 32 26 26 9 0 6	308 251 145 22 66 14 10 6 7 4 1 0 0	4,288 4,502 2,060 1,543 1,088 474 139 113 72 40 28 9 3 6	3,659 454 474 382 150 300 220 88 16 10 8 4 0 2	517 241 192 141 28 52 13 2 4 5 2 0 0	3,561 1,945 767 676 96 147 36 15 8 5 1 5 0 0	15,69 13,10 6,93 3,63 3,53 1,40 79 30 29
Case Held Open Special Proceedings Case Held Open Special Proceeding Review Concluded Other Dismissed Substantiated Dependent/Neglect Substantiated Delinquent Pretrial Diversion Retired / Nolle Prosequi Informal Adjustment Substantiated Status Offender Substantiated Abused Transfer to Adult Court Hearing Cleared by Transfer to Adult Court Substantiated Mentally III	Total	9,350 7,234 6,018 2,868 1,671 1,517 443 410 183 127 63 69 4 7	1,227 896 665 167 362 200 134 32 26 26 9 0	308 251 145 22 66 14 10 6 7 4 1 0	8,062 4,288 4,502 2,060 1,543 1,088 474 139 113 72 40 28 9 3	3,659 454 474 382 150 300 220 88 16 10 8 4 0 2	517 241 192 141 28 52 13 2 4 5 2 0 0	3,561 1,945 767 676 96 147 36 15 8 5 1 5 0	15,69 13,10 6,93 3,63 3,53 1,40 79 30 29
Case Held Open Special Proceedings Case Held Open Special Proceeding Review Concluded Other Dismissed Substantiated Dependent/Neglect Substantiated Delinquent Pretrial Diversion Retired / Nolle Prosequi Informal Adjustment Substantiated Status Offender Substantiated Abused Transfer to Adult Court Hearing Cleared by Transfer to Adult Court	Total	9,350 7,234 6,018 2,868 1,671 1,517 443 410 183 127 63 69 4 7 6	1,227 896 665 167 362 200 134 32 26 26 9 0 6	308 251 145 22 66 14 10 6 7 4 1 0 0	4,288 4,502 2,060 1,543 1,088 474 139 113 72 40 28 9 3 6	3,659 454 474 382 150 300 220 88 16 10 8 4 0 2	517 241 192 141 28 52 13 2 4 5 2 0 0	3,561 1,945 767 676 96 147 36 15 8 5 1 5 0 0	30,14 15,69 13,10 6,93 3,67 3,53 1,40 79 36 14



Formal and Informal Actions (by Type)

	White Male	African American Male	Other Race Male	White Female	African American Female	Other Race Female	Unknown Race or Sex	Tota
I Other Referrals								
Special Proceeding	1,947	1,291	193	1,678	953	155	1,058	7,27
Other	991	92	47	609	69	34	125	1,96
Dismissed	367	172	23	277	147	24	80	1,09
Informal Adjustment	138	446	10	70	304	5	4	9
Substantiated Delinquent	261	209	8	75	73	7	17	6
Case Held Open	314	25	14	180	14	3	87	6
Review Concluded	189	17	5	138	20	3	119	4
Substantiated Dependent/Neglect	160	13	4	172	21	7	14	3
Pretrial Diversion	90	54	2	32	13	3	3	1
Retired / Nolle Prosequi	54	14	7	31	8	3	10	1:
Substantiated Status Offender	37	8	1	28	10	0	3	
Transfer to Adult Court Hearing	11	12	1	0	1	0	0	
Cleared by Transfer to Adult Court	6	0	0	0	0	0	0	
Substantiated Abused	1	0	0	2	0	0	0	
Substantiated Mentally III	0	0	0	0	0	0	0	
Unknown	0	0	0	0	0	0	0	
Tota	4,566	2,353	315	3,292	1,633	244	1,520	13,9
II Formal and Informal Actions Total	l 75,431	31,846	3,270	49,146	18,059	2,497	12,493	192,7



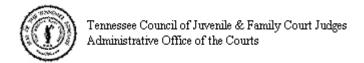
Case Outcomes

The outcomes of a case indicate the type of action(s) and/or service(s) that are to be established as a result of all of the referrals associated with a case. These actions are intended to provide the best chance of rehabilitation while protecting the rights, safety, and well being of each child as well as enforce the laws of the state as it pertains to the type and severity of each offense.

Each case can have up to eight outcomes that can be the result of more than one of the referrals associated with the case. Therefore, the number of outcomes will not correlate to the number of referrals or dispositional actions/procedures involved in a case.

Case Outcomes

	White Male	African American Male	Other Race Male	White Female	African American Female	Other Race Female	Unknown Race or Sex	Tota
General Action Codes								
Held Open For Review	19,208	4,994	701	12,483	2,659	564	3,526	44,13
Case Dismissed	9,550	6,057	480	7,123	4,215	443	1,375	29,24
Warned / Counseled	4,366	4,024	171	2,778	2,662	115	508	14,62
Public Service	5,388	1,484	174	2,590	690	91	240	10,65
Supervision / Probation to Juvenile Court	3,396	1,516	108	1,615	584	73	88	7,38
Fine	3,815	434	71	1,845	235	47	176	6,62
Case Retired or Nolle Prosequi	1,916	1,061	98	1,135	393	42	628	5,27
No Contact Order	2,030	952	83	1,447	377	59	238	5,18
Placement with Relative / Other Individual	878	1,029	60	840	1,021	76	25	3,92
Referred to Defensive Driving School	2,080	124	33	1,459	74	20	102	3,89
Referred for Mental Health Counseling	1,468	684	79	811	343	33	134	3,55
Referred for Alcohol and Drug Counseling	1,915	280	69	854	63	29	146	3,35
Referral to Juvenile Court Educ-Based Pgm	1,371	247	49	697	111	21	167	2,66
Referral to Another Entity for Superv/Servc	981	326	57	678	208	30	57	2,33
Restitution	1,081	648	34	263	105	9	52	2,19
Released from Probation	1,037	207	31	455	93	20	43	1,88
Dismissed from Informal Adjustment	868	122	6	678	118	9	60	1,86
House Arrest	848	418	52	319	101	17	38	1,79
Probation to Parents	798	331	26	388	155	12	77	1,78
Injunction Other than No Contact Order	627	184	30	501	95	28	160	1,62
Court Defined Curfew	836	204	39	356	91	17	19	1,56
Driver's License Held Informally	746	262	9	286	25	10	16	1,35
Placement with City/Cnty Agcy/Facility	388	667	27	98	102	3	2	1,28
Dismissed from Pretrial Diversion	521	93	25	292	53	13	32	1,02
Referred to Alcohol Safety School	366	120	9	140	11	2	16	66
Runaway Returned	43	34	7	76	37	8	3	20
Referred to Alternative School	108	30	5	33	9	0	7	19
Private Mental Health Placement	36	15	2	16	1	1	37	10
Referred to Private Child Agency	27	8	5	31	0	1	0	7:
Voluntary Placement with DMHMR	3	1	0	2	2	0	1	9
Private MR Placement	1	0	0	2	0	0	6	,
Totals	66,696	26,556	2,540	40,291	14,633	1,793	7,979	160,488



Case Outcomes (by Type)

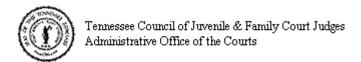
	White Male	African American Male	Other Race Male	White Female	African American Female	Other Race Female	Unknown Race or Sex	Total
Formal Action Codes								
Placed Under a Valid Court Order	2,035	402	120	1,248	183	63	93	4,144
DCS Commitment - Custody	1,541	1,050	90	799	365	66	216	4,127
DCS Probation	1,682	316	61	616	86	21	21	2,803
DCS Commitment - Suspended	437	261	22	168	38	9	18	953
Other Intensive Probation	497	133	28	159	23	13	26	879
Transfer to Another Juvenile Court for Dispo	424	103	20	226	37	14	28	852
Parental Rights Terminated	248	19	29	272	13	15	74	670
Supervision by DCS	234	34	8	171	12	12	115	586
Transferred to Adult Court	65	168	2	8	0	0	2	245
DCS Commitment - Determinate	58	107	2	26	5	1	1	200
DCS Intensive Probation	101	21	1	32	14	0	3	172
Parental Rights Not Terminated	9	0	0	10	1	0	2	22
DMHMR Involuntary Commitment	14	0	0	1	0	0	0	15
Totals	7,345	2,614	383	3,736	777	214	599	15,668
Court Costs Custody Changed Child Support Granted	10,995 3,991 2,182	2,652 522 949	350 209 96	6,480 3,651 2,056	1,481 411 839	281 185 109	902 622 1,683	23,14 9,59 7,91
								-
Visitation Changed	2,745	493	146	2,829	442	135	929	7,719
Foster Care Continued	2,807	712	268	2,638	450	234	564	7,673
Custody Unchanged	2,342	321	117	2,303	234	119	248	5,684
Visitation Unchanged	701	68	49	710	63	51	116	1,758
Paternity Determined / Child Legitimated	382	343	33	292	286	22	212	1,570
Child Support Amended	488	94	25	462	98	27	68	1,262
Foster Care Terminated	246	49	31	207	38	11	27	609
Order of Reference to DCS	214	33	23	199	29	22	32	552
Child Support Denied	95	27	7	89	13	3	2	236
Request for Medical Treatment Granted	130	19	0	63	11	1	4	228
Child Support Terminated	61	37	1	47	18	2	2	168
Voluntary Acknowledgement of Paternity	49	19	9	33	19	4	9	142
Paternity Not Determ/Child Not Legitimated	26	18	1	18	19	4	15	101
Consent to Marry Granted	1	0	0	6	0	0	0	7
Request for Medical Treatment Denied	4	0	0	1	0	0	0	
Consent to Marry Denied	0	0	0	0	0	0	0	(
Totals	27,459	6,356	1,365	22,084	4,451	1,210	5,435	68,360
Other Outcome Codes								
Other	18,434	6,001	771	12,256	3,350	557	3,712	45,081
Totals	18,434	6,001	771	12,256	3,350	557	3,712	45,081
All Outcome Totals	119,934	41,527	5,059	78,367	23,211	3,774	17,725	289,597



Individual Court Information

Cases Transferred to Adult Court (by Court)

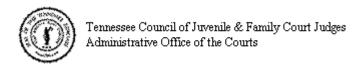
Court	White Male	African American Male	Other Race Male	White Female	African American Female	Other Race Female	Unknown Race or Sex	Total	% of Total
Shelby	7	107	0	1	0	0	0	115	46.9%
Hamilton	6	19	0	0	0	0	0	25	10.2%
Wilson	12	1	0	0	0	0	0	13	5.3%
Davidson	1	10	0	0	0	0	0	11	4.5%
Madison	0	10	0	0	0	0	1	11	4.5%
Jefferson	5	1	0	2	0	0	0	8	3.3%
Dyer	1	5	0	0	0	0	0	6	2.4%
Montgomery	0	4	0	1	0	0	0	5	2.0%
Williamson	3	2	0	0	0	0	0	5	2.0%
Cheatham	3	0	0	0	0	0	0	3	1.2%
Gibson	1	2	0	0	0	0	0	3	1.2%
Marshall	2	0	1	0	0	0	0	3	1.2%
McMinn	1	1	0	1	0	0	0	3	1.2%
Bedford	0	2	0	0	0	0	0	2	0.8%
Blount	2	0	0	0	0	0	0	2	0.8%
Cumberland	2	0	0	0	0	0	0	2	0.8%
Hardeman	0	2	0	0	0	0	0	2	0.8%
Knox	1	1	0	0	0	0	0	2	0.8%
Obion	2	0	0	0	0	0	0	2	0.8%
Sevier	1	0	0	0	0	0	1	2	0.8%
Sumner	2	0	0	0	0	0	0	2	0.8%
Unicoi	0	0	0	2	0	0	0	2	0.8%
Benton	1	0	0	0	0	0	0	1	0.4%
Bradley	1	0	0	0	0	0	0	1	0.4%
Cannon	1	0	0	0	0	0	0	1	0.4%
Chester	1	0	0	0	0	0	0	1	0.4%
Coffee	1	0	0	0	0	0	0	1	0.4%
Fayette	1	0	0	0	0	0	0	1	0.4%
Franklin	1	0	0	0	0	0	0	1	0.4%
Grundy	1	0	0	0	0	0	0	1	0.4%
Hamblen	0	0	0	1	0	0	0	1	0.4%
Hardin	1	0	0	0	0	0	0	1	0.4%
Hickman	1	0	0	0	0	0	0	1	0.4%
Humphreys	0	0	1	0	0	0	0	1	0.4%
Lewis	1	0	0	0	0	0	0	1	0.4%
Robertson	0	1	0	0	0	0	0	1	0.4%
Warren	1	0	0	0	0	0	0	1	0.4%
Weakley	1	0	0	0	0	0	0	1	0.49
vvcanicy	ı	U	U	U	U	U	U		0.47



Children Transferred to Adult Court

(by Court)

Court	White Male	African American Male	Other Race Male	White Female	African American Female	Other Race Female	Unknown Race or Sex	Total	% of Total
Shelby	6	89	0	1	0	0	0	96	48.2%
Hamilton	3	16	0	0	0	0	0	19	9.5%
Davidson	1	7	0	0	0	0	0	8	4.0%
Jefferson	4	1	0	2	0	0	0	7	3.5%
Madison	0	6	0	0	0	0	1	7	3.5%
Montgomery	0	4	0	1	0	0	0	5	2.5%
Wilson	4	1	0	0	0	0	0	5	2.5%
Dyer	1	3	0	0	0	0	0	4	2.0%
Cheatham	3	0	0	0	0	0	0	3	1.5%
Gibson	1	2	0	0	0	0	0	3	1.5%
Marshall	2	0	1	0	0	0	0	3	1.5%
McMinn	1	1	0	1	0	0	0	3	1.5%
Williamson	1	2	0	0	0	0	0	3	1.5%
Bedford	0	2	0	0	0	0	0	2	1.0%
Blount	2	0	0	0	0	0	0	2	1.0%
Cumberland	2	0	0	0	0	0	0	2	1.0%
Hardeman	0	2	0	0	0	0	0	2	1.0%
Knox	1	1	0	0	0	0	0	2	1.0%
Sevier	1	0	0	0	0	0	1	2	1.0%
Sumner	2	0	0	0	0	0	0	2	1.0%
Unicoi	0	0	0	2	0	0	0	2	1.0%
Benton	1	0	0	0	0	0	0	1	0.5%
Bradley	1	0	0	0	0	0	0	1	0.5%
Cannon	1	0	0	0	0	0	0	1	0.5%
Chester	1	0	0	0	0	0	0	1	0.5%
Coffee	1	0	0	0	0	0	0	1	0.5%
Fayette	1	0	0	0	0	0	0	1	0.5%
Franklin	1	0	0	0	0	0	0	1	0.5%
Grundy	1	0	0	0	0	0	0	1	0.5%
Hamblen	0	0	0	1	0	0	0	1	0.5%
Hardin	1	0	0	0	0	0	0	1	0.5%
Hickman	1	0	0	0	0	0	0	1	0.5%
Humphreys	0	0	1	0	0	0	0	1	0.5%
Lewis	1	0	0	0	0	0	0	1	0.5%
Obion	1	0	0	0	0	0	0	1	0.5%
Robertson	0	1	0	0	0	0	0	1	0.5%
Warren	1	0	0	0	0	0	0	1	0.5%
Weakley	1	0	0	0	0	0	0	1	0.5%
Totals	49	138	2	8	0	0	2	199	3.070

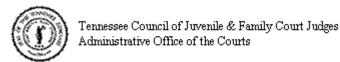


Children Referred to Juvenile Court

(by Court)

WM = White Male AAM = African American Male NAM = Native American Male AM = Asian Male MRM = Mixed Race Male UM = Unknown Race Male WF = White Female AAF = African American Female NAF = Native American Female ΑF = Asian Female MRF = Mixed Race Female UF = Unknown Race Female WU = White Unknown Sex AAU = African American Unknown Sex NAU = Native American Unknown Sex = Asian Unknown Sex MRU = Mixed Race Unknown Sex UU = Unknown Race Unknown Sex

AU =	Asian Unk	nown Sex	(MR	U = Mix	ed Race I	Unknow	n Sex			U	U =	Unknov	n Race	Unkn	own Se	:X
Court	WM	AAM	NAM	AM	MRM	UM	WF	AAF	NAF	AF	MRF	UF	WU	AAU	NAU	AU	MRU	UU	Total
Anderson	1,122	178	0	2	5	96	822	59	1	4	9	89	2	1	0	0	0	19	2,409
Bedford	171	26	1	1	2	5	109	17	0	0	1	0	0	0	0	0	0	0	333
Benton	151	5	0	0	0	0	100	3	0	0	2	0	0	0	0	0	0	0	261
Bledsoe	31	10	0	0	7	0	12	0	0	0	0	0	0	0	0	0	0	0	60
Blount	1,419	108	2	2	51	0	1,184	81	0	2	57	0	0	0	0	0	0	0	2,906
Bradley	556	41	0	0	21	8	291	18	0	2	8	3	0	0	0	0	0	0	948
Bristol	375	25	1	0	6	5	235	17	1	0	1	7	0	0	0	0	0	1	674
Campbell	334	4	0	0	0	0	226	0	0	0	0	0	0	0	0	0	0	0	564
Cannon	104	3	0	0	0	0	59	0	0	0	1	0	0	0	0	0	0	0	167
Carroll	105	23	0	0	3	0	38	10	0	0	1	0	0	0	0	0	0	0	180
Carter	445	5	0	0	5	17	376	5	0	0	0	13	0	0	0	0	0	0	866
Cheatham	274	9	0	0	1	34	163	4	1	0	2	36	0	0	0	0	0	5	529
Chester	154	25	0	1	6	3	85	22	0	0	7	3	0	0	0	0	0	0	306
Claiborne	191	1	0	0	4	0	117	2	0	0	2	0	0	0	0	0	0	0	317
Clay	77	5	1	0	3	2	48	2	0	0	3	1	0	0	0	0	0	0	142
Cocke	534	19	1	0	9	11	459	13	2	3	13	4	0	0	0	0	0	0	1,068
Coffee	101	6	0	0	0	0	49	9	0	0	1	0	0	0	0	0	0	0	166
Crockett	66	8	0	0	12	0	15	5	0	0	1	0	0	0	0	0	0	0	107
Cumberland	343	1	0	0	0	0	252	2	0	0	0	0	0	0	0	0	0	0	598
Davidson	1,619	3,270	6	63	135	768	1,480	2,852	2	53	106	739	5	22	0	2	1	140	11,263
Decatur	87	5	0	1	3	0	51	0	0	0	2	0	0	0	0	0	0	0	149
DeKalb	88	5	0	1	2	8	36	0	0	0	0	3	0	0	0	0	0	0	143
Dickson	485	56	1	1	26	141	381	27	0	0	28	165	2	2	0	0	0	23	1,338
Dyer	168	89	0	0	0	3	113	37	0	0	1	7	0	0	0	0	0	5	423
Fayette	101	67	0	0	8	0	65	63	0	0	2	2	0	0	0	0	0	0	308
Fentress	148	7	0	0	3	0	88	1	0	0	2	0	0	0	0	0	0	0	249
Franklin	227	13	0	3	11	0	139	9	0	1	4	0	0	0	0	0	0	0	407
Gibson	385	467	0	0	79	2	320	390	0	1	65	0	0	0	0	0	0	0	1,709
Giles	169	22	0	0	12	0	116	7	0	0	3	0	0	0	0	0	0	0	329
Grainger	233	6	0	0	5	2	206	1	0	0	16	0	0	0	0	0	0	0	469
Greene	354	7	1	0	8	68	184	3	0	0	0	60	0	0	0	0	0	6	691
Grundy	185	2	0	1	1	1	119	0	0	0	0	0	0	0	0	0	0	0	309
Hamblen	482	35	1	1	19	2	333	22	0	0	15	0	0	0	0	0	0	0	910
Hamilton	1,081	1,132	1	4	46	28	892	822	2	3	56	17	0	2	0	0	0	3	4,089
Hancock	30	0	0	0	0	0	26	0	0	0	0	0	0	0	0	0	0	0	56
Hardeman	71	223	0	1	3	37	58	138	0	0	4	32	9	143	0	0	0	64	783
Hardin	123	3	0	0	1	0	87	2	0	0	2	0	0	0	0	0	0	0	218
Hawkins	603	5	0	0	0	6	507	1	0	1	3	1	0	0	0	0	0	0	1,127
Haywood	16	30	0	0	1	0	4	11	0	0	0	0	0	0	0	0	0	0	62
Henderson	265	39	0	0	33	2	200	13	0	0	23	1	0	0	0	0	0	0	576
Henry	219	34	0	0	5	10	132	7	0	0	2	2	0	1	0	0	0	0	412
Hickman	332	13	0	0	4	1	209	6	0	0	1	0	0	0	0	0	0	0	566
Houston	41	0	0	0	2	0	21	1	0	0	1	0	0	0	0	0	0	0	66
Humphreys	245	6	1	0	15	6	208	8	0	0	10	1	0	1	0	0	0	5	506
Jackson	29	0	0	0	0	0	18	0	0	0	0	0	0	0	0	0	0	0	47
Jefferson	627	12	3	0	13	25	480	6	0	0	6	25	2	1	0	0	0	17	1,217
Johnson	217	1	0	0	0	0	148	1	0	0	0	0	0	0	0	0	0	0	367
Johnson City		74	2	2	57	36	581	45	3	5	32	52	0	0	0	0	0	9	1,604
Knox	1,636	381	0	3	129	240	1,404	271	0	9	108	235	6	2	0	0	0	78	4,502
Lake	52	32	0	0	7	1	28	8	0	0	0	1	0	0	0	0	0	0	129

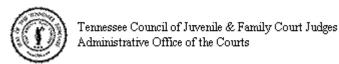


Children Referred to Juvenile Court

(by Court)

WM = White Male AAM = African American Male NAM = Native American Male AM = Asian Male MRM = Mixed Race Male UM = Unknown Race Male WF = White Female AAF = African American Female NAF = Native American Female ΑF = Asian Female MRF = Mixed Race Female UF = Unknown Race Female WU = White Unknown Sex AAU = African American Unknown Sex NAU = Native American Unknown Sex = Asian Unknown Sex MRU = Mixed Race Unknown Sex UU = Unknown Race Unknown Sex

AU =	Asian Unl	known Sex	(M	RU = Mix	xed Race	Unknov	vn Sex			U	U =	Unknov	n Race	e Unkr	nown Se	ŧΧ
Court	WM	AAM	NAM	AM	MRM	1 UM	WF	AAF	NAF	AF	MRI	F UF	WU	AAU	NAU	AU	MRL	UU	Total
Lauderdale	266	312	1	0	6	10	206	272	1	0	7	2	0	0	0	0	0	0	1,083
Lawrence	410	22	2	1	0	0	311	21	1	2	0	0	0	0	0	0	0	0	770
Lewis	90	0	0	0	0	0	27	0	1	0	0	0	0	0	0	0	0	0	118
Lincoln	254	31	0	0	0	0	142	13	0	0	0	0	0	0	0	0	0	0	440
Loudon	370	7	1	2	4	0	285	4	2	0	1	0	0	0	0	0	0	0	676
Macon	204	2	0	0	0	0	156	2	0	0	0	0	0	0	0	0	0	0	364
Madison	113	266	0	2	2	11	60	103	0	0	4	4	0	0	0	0	0	0	565
Marion	134	13	0	0	4	1	106	3	0	1	1	0	0	0	0	0	0	1	264
Marshall	210	21	0	1	13	2	132	19	0	0	13	0	0	0	0	0	0	0	411
Maury	488	148	0	0	28	25	311	102	0	0	22	36	6	3	0	0	0	13	1,182
McMinn	335	44	2	0	10	0	174	16	0	1	12	0	0	0	0	0	0	0	594
McNairy	110	19	0	0	1	0	34	2	0	0	1	0	0	0	0	0	0	0	167
Meigs	195	3	0	0	1	0	141	1	0	0	0	0	0	0	0	0	0	0	341
Monroe	463	11	0	0	10	10	360	10	0	0	10	3	0	0	0	0	0	0	877
Montgomery	737	425	4	12	39	358	544	301	6	8	44	302	4	3	0	0	0	505	3,292
Moore	38	1	0	0	0	0	12	0	0	0	1	0	0	0	0	0	0	0	52
Morgan	175	0	0	0	2	0	121	0	0	0	4	0	0	0	0	0	0	0	302
Obion	251	90	0	0	7	2	190	85	0	0	4	2	0	1	0	0	0	0	632
Overton	176	0	0	0	2	0	133	0	0	0	1	0	0	0	0	0	0	0	312
Perry	19	2	0	0	3	36	17	1	0	0	1	32	0	0	0	0	0	15	126
Pickett	32	0	0	0	0	0	27	0	0	0	0	0	0	0	0	0	0	0	59
Polk	87	4	0	0	0	0	70	0	0	0	0	0	0	0	0	0	0	0	161
Putnam Rhea	493 53	21 1	1	1	5 1	6	312 26	21	0	0	1	2	1	0	0	0	0	0	864 81
Roane	119	8	1	0	4	0	79	2	0	0	1	0	0	0	0	0	0	0	214
Robertson	537	205	0	3	2	210	252	62	0	2	3	123	0	0	0	0	0	6	1,405
Rutherford	486	214	0	13	4	36	324	112	0	6	7	33	0	1	0	0	0	5	1,241
Scott	148	0	0	0	0	0	60	0	0	0	0	0	0	0	0	0	0	0	208
Sequatchie	115	0	1	0	4	1	88	0	0	0	1	0	0	0	0	0	0	0	210
Sevier	845	5	0	3	25	39	631	7	0	2	14	14	1	0	0	0	0	0	1,586
Shelby	1,161	5,867	1	17	110	0	730	3,978	8	22	82	0	0	0	0	0	0	0	11,976
Smith	101	10	0	0	8	1	85	1	0	0	8	0	0	0	0	0	0	0	214
Stewart	117	1	0	0	5	1	96	0	0	0	2	0	0	0	0	0	0	0	222
Sullivan Div I	425	1	0	0	5	1	336	0	0	0	3	0	0	0	0	0	0	0	771
Sullivan Div I	I 655	51	0	0	1	251	489	37	1	0	2	273	0	0	0	0	0	0	1,760
Sumner	977	153	3	3	82	30	611	89	0	1	56	19	0	0	0	0	0	5	2,029
Tipton	295	160	0	0	3	0	179	97	1	0	1	0	0	0	0	0	0	0	736
Trousdale	105	10	0	0	13	2	70	8	0	0	9	4	2	1	0	0	0	1	225
Unicoi	151	0	0	0	1	2	111	0	0	0	0	1	0	0	0	0	0	0	266
Union	232	2	0	0	0	0	178	2	0	0	0	0	0	0	0	0	0	0	414
Van Buren	45	0	0	1	0		19	0	0	0	0	0	0	0	0	0	0	0	65
Warren	310	13	1	0	5	0	217	4	0	0	4	0	0	0	0	0	0	0	554
Washington Wayne	301 205	2	0	1	2	0	171 149	3	0	0	0	0	0	0	0	0	0	0	480 365
wayne Weakley	159	33	0	0	6 2	13	126	1 18	0	1	3	0 12	0	0	0	0	0	0	368
White	105	2	0	0	3		61	2	0	0	1	0	0	0	0	0	0	0	174
Williamson	1,061	100	1	14	33	52	610	59	1	6	17	36	11	1	0	0	1	9	2,012
Wilson	1,012	236	1	1	7		590	85	2	0	5	13	0	1	0	0	0	1	2,028
Totals		15,054					23,433			136		2,410	51	186	0	2		937	90,881
1 UlaiS	32,341	10,004	70	102	1,220	2,172	20,400	10,504	J0	130	330	2,710	71	100	v			<i>331</i>	30,001



Child, Case, and Referral Counts (by Court)

	Children				Cases			Referrals		
Court	2011	2012	+/- %	2011	2012	+/- %	2011	2012	+/- %	
Anderson	2,501	2,409	-3.7%	7,757	7,878	+1.6%	8,517	8,841	+3.8%	
Bedford	341	333	-2.3%	394	390	-1.0%	550	612	+11.3%	
Benton	272	261	-4.0%	323	290	-10.2%	346	312	-9.8%	
Bledsoe	118	60	-49.2%	126	129	+2.4%	165	176	+6.7%	
Blount	2,871	2,906	+1.2%	9,170	9,455	+3.1%	9,614	9,913	+3.1%	
Bradley	888	948	+6.8%	3,443	3,750	+8.9%	3,809	4,103	+7.7%	
Bristol	676	674	-0.3%	1,033	1,020	-1.3%	1,127	1,110	-1.5%	
Campbell	560	564	+0.7%	564	577	+2.3%	564	577	+2.3%	
Cannon	188	167	-11.2%	282	282	0.0%	294	284	-3.4%	
Carroll	220	180	-18.2%	239	198	-17.2%	344	306	-11.0%	
Carter	725	866	+19.4%	1,116	1,425	+27.7%	1,207	1,679	+39.1%	
Cheatham	663	529	-20.2%	1,060	696	-34.3%	1,139	754	-33.8%	
Chester	196	306	+56.1%	261	469	+79.7%	265	505	+90.6%	
Claiborne	362	317	-12.4%	422	331	-21.6%	469	395	-15.8%	
Clay	138	142	+2.9%	392	322	-17.9%	477	401	-15.0%	
Cocke	1,195	1,068	-10.6%	2,281	2,073	-9.1%	2,419	2,375	-1.8%	
Coffee	1,193	1,000	+6.4%	178	186	+4.5%	2,419	253	+2.0%	
Crockett	83	107	+28.9%	167	231	+38.3%	200	323	+61.5%	
Cumberland	311	598	+92.3%	407	651	+60.0%	446	670	+50.2%	
Davidson	7,966	11,263	+92.3%	11,593	18,130	+56.4%	13,528	20,270	+49.8%	
Decatur	146	149	+2.1%	249	254	+2.0%	254	261	+2.8%	
DeKalb	165	149	-13.3%	249	170	+2.0% -16.7%	220	179	+2.6% -18.6%	
							3,632			
Dickson	1,270 440	1,338 423	+5.4%	3,531 742	3,884	+10.0%	886	3,938	+8.4%	
Dyer	353	308	-3.9%	519	735	-0.9% -16.2%	676	861 614	-2.8% -9.2%	
Fayette			-12.7%		435		281	389		
Fentress	198 352	249	+25.8%	265	350	+32.1%	643		+38.4%	
Franklin		407	+15.6%	509	581	+14.1%		803	+24.9%	
Gibson	1,668	1,709	+2.5%	3,961	4,504	+13.7%	4,170	4,691	+12.5%	
Giles	265	329	+24.2%	346	448	+29.5%	448	563	+25.7%	
Grainger	812	469	-42.2%	824	479	-41.9%	834	491	-41.1%	
Greene	589	691	+17.3%	850	1,048	+23.3%	919	1,133	+23.3%	
Grundy	226	309	+36.7%	521	657	+26.1%	649	744	+14.6%	
Hamblen	901	910	+1.0%	2,307	2,250	-2.5%	2,521	2,449	-2.9%	
Hamilton	3,887	4,089	+5.2%	6,394	8,465	+32.4%	7,019	9,414	+34.1%	
Hancock	30	56	+86.7%	36	76	+111.1	38	77	+102.6	
Hardeman	850	783	-7.9%	1,252	1,104	-11.8%	1,484	1,307	-11.9%	
Hardin	241	218	-9.5%	505	422	-16.4%	556	480	-13.7%	
Hawkins	1,070	1,127	+5.3%	1,595	1,731	+8.5%	2,035	2,203	+8.3%	
Haywood	899	62	-93.1%	1,631	92	-94.4%	1,844	128	-93.1%	
Henderson	571	576	+0.9%	918	1,043	+13.6%	1,180	1,292	+9.5%	
Henry	449	412	-8.2%	968	838	-13.4%	1,235	1,003	-18.8%	
Hickman	483	566	+17.2%	585	876	+49.7%	646	956	+48.0%	
Houston	62	66	+6.5%	138	171	+23.9%	165	212	+28.5%	
Humphreys	446	506	+13.5%	1,096	1,384	+26.3%	1,404	1,724	+22.8%	
Jackson	101	47	-53.5%	162	55	-66.0%	168	64	-61.9%	
Jefferson	1,307	1,217	-6.9%	3,915	2,931	-25.1%	4,448	3,311	-25.6%	
Johnson	364	367	+0.8%	1,057	1,049	-0.8%	1,295	1,258	-2.9%	
Johnson City	1,694	1,604	-5.3%	2,774	3,206	+15.6%	3,209	3,680	+14.7%	
	4.070	4.500	0.00/	0.007	7 000	4 20/	0.004	0.044	0.00/	
Knox	4,672	4,502	-3.6%	8,227 277	7,880	-4.2%	9,904	9,311	-6.0%	



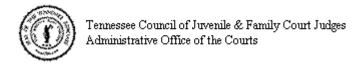
Child, Case, and Referral Counts (by Court)

	Children			Cases			Referrals		
Court	2011	2012	+/- %	2011	2012	+/- %	2011	2012	+/- %
Lauderdale	1,093	1,083	-0.9%	1,550	1,525	-1.6%	1,644	1,624	-1.2%
Lawrence	663	770	+16.1%	1,466	1,552	+5.9%	2,000	2,123	+6.2%
Lewis	130	118	-9.2%	154	140	-9.1%	195	191	-2.1%
Lincoln	442	440	-0.5%	702	741	+5.6%	834	833	-0.1%
Loudon	624	676	+8.3%	987	1,214	+23.0%	1,025	1,247	+21.7%
Macon	390	364	-6.7%	886	760	-14.2%	1,179	931	-21.0%
Madison	805	565	-29.8%	4,057	778	-80.8%	4,499	1,147	-74.5%
Marion	246	264	+7.3%	417	409	-1.9%	439	457	+4.1%
Marshall	361	411	+13.9%	451	535	+18.6%	592	720	+21.6%
Maury	1,279	1,182	-7.6%	2,326	2,085	-10.4%	2,523	2,279	-9.7%
McMinn	518	594	+14.7%	2,520	2,888	+12.9%	2,742	3,094	+12.8%
McNairy	123	167	+35.8%	182	2,000	+15.9%	206	240	+16.5%
•	335	341	+1.8%	335	342		343	347	+1.2%
Meigs						+2.1%			
Montgomon/	816	877	+7.5%	1,641	1,795	+9.4%	1,686	1,836	+8.9%
Montgomery	2,227	3,292	+47.8%	4,378	7,408	+69.2%	5,123	8,378	+63.5%
Moore	68	52	-23.5%	84	65	-22.6%	102	86	-15.7%
Morgan	275	302	+9.8%	509	551	+8.3%	522	581	+11.3%
Obion	218	632	+189.9	282	969	+243.6	383	1,079	+181.7
Overton	270	312	+15.6%	320	373	+16.6%	331	382	+15.4%
Perry	48	126	+162.5	51	239	+368.6	51	330	+547.1
Pickett	37	59	+59.5%	49	70	+42.9%	54	73	+35.2%
Polk	118	161	+36.4%	128	249	+94.5%	151	316	+109.3
Putnam	872	864	-0.9%	1,323	1,477	+11.6%	1,614	1,815	+12.5%
Rhea	82	81	-1.2%	85	83	-2.4%	91	90	-1.1%
Roane	257	214	-16.7%	339	294	-13.3%	381	353	-7.3%
Robertson	1,280	1,405	+9.8%	2,176	2,467	+13.4%	2,402	2,720	+13.2%
Rutherford	1,365	1,241	-9.1%	1,825	1,661	-9.0%	2,433	2,164	-11.1%
Scott	119	208	+74.8%	119	208	+74.8%	147	244	+66.0%
Sequatchie	192	210	+9.4%	291	400	+37.5%	337	432	+28.2%
Sevier	1,585	1,586	+0.1%	3,820	3,576	-6.4%	4,193	3,871	-7.7%
Shelby	12,577	11,976	-4.8%	16,764	15,541	-7.3%	20,708	19,222	-7.2%
Smith	190	214	+12.6%	447	651	+45.6%	460	666	+44.8%
Stewart	198	222	+12.1%	620	808	+30.3%	753	968	+28.6%
Sullivan Div I	831	771	-7.2%	1,290	1,164	-9.8%	1,400	1,264	-9.7%
Sullivan Div II	1,484	1,760	+18.6%	2,464	3,189	+29.4%	2,563	3,343	+30.4%
Sumner	2,133	2,029	-4.9%	3,381	3,243	-4.1%	3,947	3,657	-7.3%
Tipton	1,026	736	-28.3%	1,379	953	-30.9%	1,560	1,069	-31.5%
Trousdale	159	225	+41.5%	232	414	+78.4%	250	471	+88.4%
Unicoi	289	266	-8.0%	375	362	-3.5%	414	405	-2.2%
Union	441	414	-6.1%	806	717	-11.0%	821	764	-6.9%
Van Buren	57	65	+14.0%	61	68	+11.5%	71	74	+4.2%
Warren	467	554		607	771	+27.0%	788	1,066	+35.3%
Washington	533	480	+18.6%	747	694	+27.0% -7.1%	783	725	+35.3% -7.4%
			-9.9%						
Wayne	410	365	-11.0%	763	677	-11.3%	1,007	898	-10.8%
Weakley	427	368	-13.8%	560	442	-21.1%	645	479	-25.7%
White	191	174	-8.9%	230	204	-11.3%	282	234	-17.0%
Williamson	2,011	2,012	0.0%	3,186	3,363	+5.6%	4,066	4,171	+2.6%
Wilson	2,273	2,028	-10.8%	5,570	5,306	-4.7%	5,869	5,519	-6.0%
Totals	87,583	90,881	+3.8%	160,538	169,546	+5.6%	183,438	192,742	+5.1%



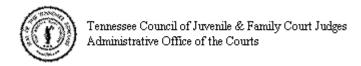
Referral and Court Counts

	Referral Count	% of All Referrals	Court Count	% of All Courts	
enses Against Persons					
Criminal Homicide	12	0.01%	8	8.2%	
1st Degree Murder	24	0.01%	10	10.2%	
2nd Degree Murder	22	0.01%	7	7.1%	
Aggravated Rape	30	0.02%	9	9.2%	
Rape of a Child	196	0.10%	43	43.9%	
Aggravated Vehicular Homicide	1	0.00%	1	1.0%	
Esp. Aggravated Robbery	38	0.02%	18	18.4%	
Esp. Aggravated Kidnapping	20	0.01%	8	8.2%	
Aggravated Robbery	333	0.17%	21	21.4%	
Aggravated Kidnapping	17	0.01%	7	7.1%	
Aggravated Child Abuse / Neglect	18	0.01%	6	6.1%	
Aggravated Sexual Battery	154	0.08%	46	46.9%	
Rape	68	0.04%	19	19.4%	
Voluntary Manslaughter	1	0.00%	1	1.0%	
Vehicular Homicide	3	0.00%	3	3.1%	
Sexual Abuse of a Child	38	0.02%	10	10.2%	
Other Sexual Offenses	300	0.16%	49	50.0%	
Aggravated Assault	1,032	0.54%	78	79.6%	
Robbery	236	0.12%	25	25.5%	
Criminally Negligent Homicide	1	0.00%	1	1.0%	
Attempted Crime Against a Person	97	0.05%	19	19.4%	
Assault	6,330	3.28%	98	100.0%	
Reckless Endangerment	237	0.12%	53	54.1%	
Tot	tal 9,208	4.78%			
enses Against Property					
Aggravated Arson	24	0.01%	11	11.2%	
Arson	80	0.04%	23	23.5%	
Aggravated Burglary	1,070	0.56%	69	70.4%	
Theft of Property	6,305	3.27%	95	96.9%	
Vandalism	2,415	1.25%	95	96.9%	
Forgery	45	0.02%	18	18.4%	
Worthless Checks	2	0.00%	1	1.0%	
Illegal Poss/Use of Credit/Debit Cards	77	0.04%	20	20.4%	
Burglary	982	0.51%	84	85.7%	
Unauthorized Use of a Vehicle	131	0.07%	38	38.8%	
Cruelty to Animals	29	0.02%	15	15.3%	
Tot	tal 11,160	5.79%			



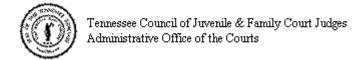
Referral and Court Counts

	Referral Count	% of All Referrals	Court Count	% of All Cour
gal Conduct				
Sale of Controlled Substances	293	0.15%	35	35.7%
Other Drug Offenses	1,998	1.04%	82	83.7%
Possession of Controlled Substances	2,953	1.53%	93	94.9%
Criminal Attempt	87	0.05%	20	20.4%
Carrying Weapons on School Property	342	0.18%	57	58.2%
Unlawful Carrying / Poss of a Weapon	738	0.38%	57	58.2%
Evading Arrest	612	0.32%	67	68.4%
Escape	116	0.06%	27	27.6%
Driving Under Influence (DUI)	236	0.12%	68	69.4%
Possession/Consumption of Alcohol	2,394	1.24%	96	98.0%
Resist Stop/Frisk/Halt/Arrest/Search	614	0.32%	61	62.2%
Aggravated Criminal Trespass	90	0.05%	22	22.4%
Harassment	307	0.16%	64	65.3%
Failure to Appear	283	0.15%	19	19.4%
Filing a False Police Report	193	0.10%	50	51.0%
Criminal Impersonation	153	0.08%	41	41.8%
Disorderly Conduct	4,304	2.23%	86	87.8%
Criminal Trespass	1,524	0.79%	73	74.5%
Public Intoxication	446	0.23%	63	64.3%
Gambling	78	0.04%	8	8.2%
Traffic	13,601	7.06%	96	98.0%
Local Ordinances	148	0.08%	23	23.5%
Violation of Wildlife Regulations	147	0.08%	40	40.8%
Contempt of Court	3,958	2.05%	44	44.9%
Violation of Probation	4,915	2.55%	92	93.9%
Violation of Aftercare	248	0.13%	40	40.8%
Tota		21.17%		
atus Offenses				
Unruly Behavior	4,923	2.55%	94	95.9%
Truancy	9,634	5.00%	98	100.0%
In-State Runaway	5,704	2.96%	87	88.8%
Out-of-State Runaway	53	0.03%	22	22.4%
Possession of Tobacco Products	2,950	1.53%	95	96.9%
Violation of a Valid Court Order	889	0.46%	47	48.0%
Violation of Curfew	2,094	1.09%	59	60.2%
Total		13.62%		
pendency/Neglect				
Sexually Abused Child	66	0.03%	13	13.3%
Physically Abused Child	109	0.06%	15	15.3%
Dependency / Neglect	13,707	7.11%	76	77.6%
Termination of Parental Rights	1,040	0.54%	52	53.1%
Total		7.74%		3370

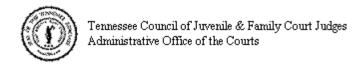


Referral and Court Counts

	Ref	erral Count	% of All Referrals	Court Count	% of All Courts
Other Violation Proceedings					
Violation of Pretrial Diversion		204	0.11%	16	16.3%
Violation of Informal Adjustment		88	0.05%	14	14.3%
Т	Γotal	292	0.16%		
Parentage					
Custody		9,794	5.08%	68	69.4%
Visitation		2,593	1.35%	57	58.2%
Paternity / Legitimation		2,114	1.10%	51	52.0%
Child Support		15,643	8.12%	48	49.0%
Т	Γotal	30,144	15.65%		
Special Proceedings					
Judicial Review		33,714	17.49%	67	68.4%
Administrative Review		7,222	3.75%	27	27.6%
Foster Care Review		4,918	2.55%	35	35.7%
Request for Medical Treatment		208	0.11%	4	4.1%
Consent to Marry		6	0.00%	5	5.1%
Т	Γotal	46,068	23.90%		
All Other Referrals					
Other		13,923	7.22%	76	77.6%
Т	Γotal	13,923	7.22%		
Grand To	tals	192,742	100.00%		

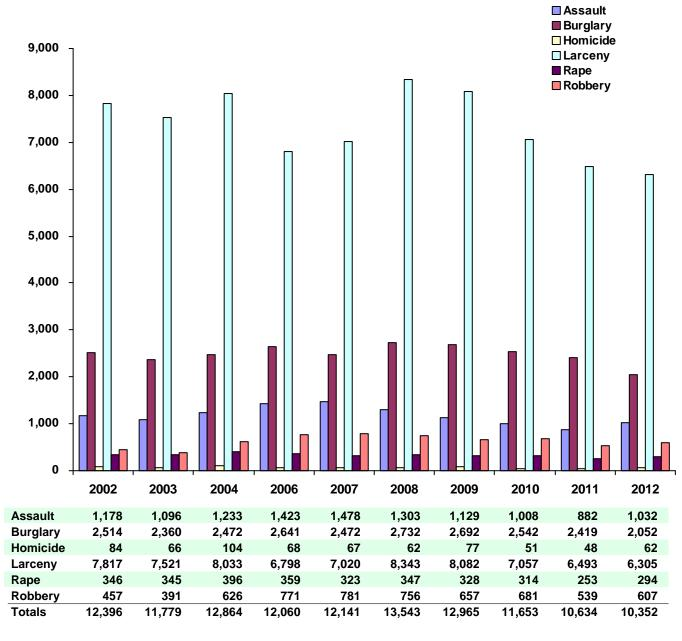


Trends



Trends Over Time for Calendar Years 2002 - 2012

Referrals for Aggravated Assault, Burglary, Homicide, Larceny, Rape, Robbery



Burglary includes: Aggravated Burglary and Burglary

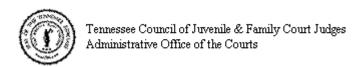
Homicide includes: Criminal Homicide, First and Second Degree Murder, Aggravated Vehicular Homicide, Vehicular Homicide

Larceny includes: Theft of Property

Rape includes: Aggravated Rape, Rape of a Child and Rape

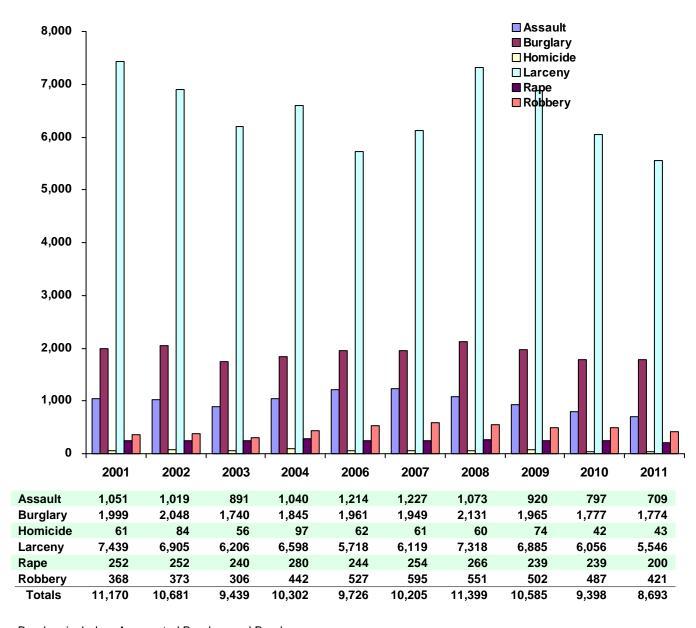
Robbery includes: Especially Aggravated Robbery, Aggravated Robbery and Robbery

Note: Calendar Year 2005 data has been omitted because not all data was available.



Trends Over Time for Calendar Years 2002 - 2012

Children Referred for Aggravated Assault, Burglary, Homicide, Larceny, Rape, Robbery



Burglary includes: Aggravated Burglary and Burglary

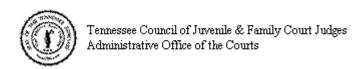
Homicide includes: Criminal Homicide, First and Second Degree Murder, Aggravated Vehicular Homicide, Vehicular Homicide

Larceny includes: Theft of Property

Rape includes: Aggravated Rape, Rape of a Child and Rape

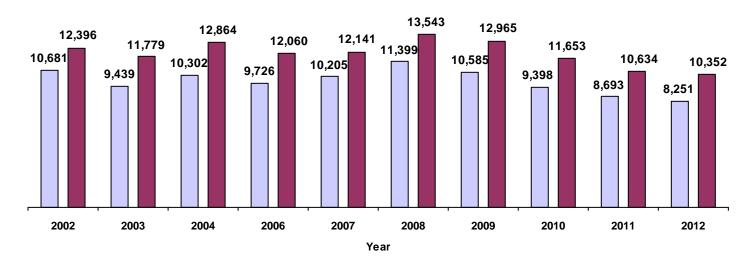
Robbery includes: Especially Aggravated Robbery, Aggravated Robbery and Robbery

Note: CY 2005 data has been omitted because not all data was available.

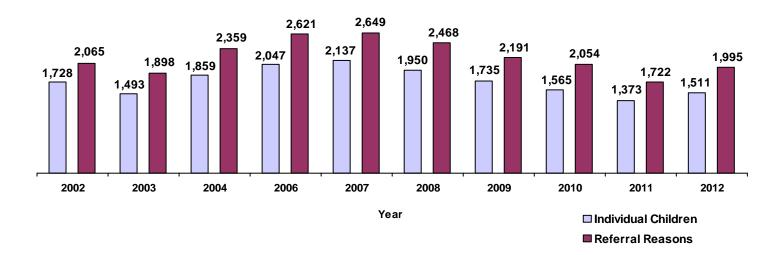


Trends Over Time for Calendar Years 2002 - 2012

Crime Index by Individual Children and Referrals (Homicide, Robbery, Aggravated Assault, Rape, Larceny, and Burglary)



Violent Crime Index by Individual Children and Referrals (Homicide, Robbery, Aggravated Assault, and Rape)



Homicide includes: Criminal Homicide, First and Second Degree Murder, Aggravated Vehicular Homicide, Vehicular Homicide

Robbery includes: Especially Aggravated Robbery, Aggravated Robbery and Robbery

Rape includes: Aggravated Rape, Rape of a Child and Rape

Larceny includes: Theft of Property

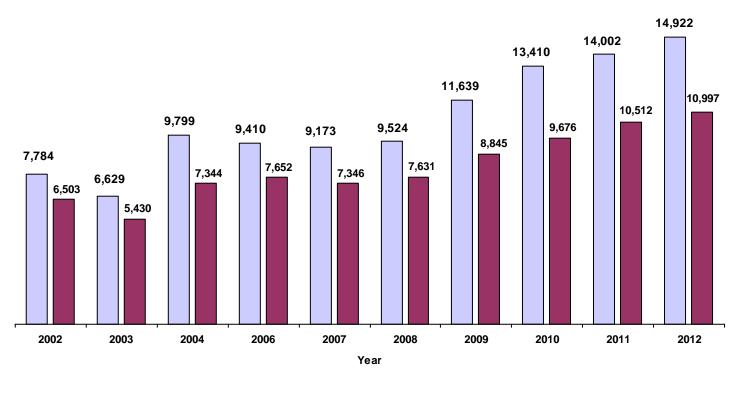
Burglary includes: Aggravated Burglary and Burglary

Note: CY 2005 data has been omitted because not all data was available.



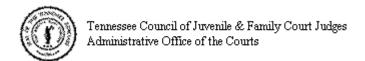
Trends Over Time for Calendar Years 2002 - 2012

Neglected, Dependent and Abused Referrals and Individual Children Referred



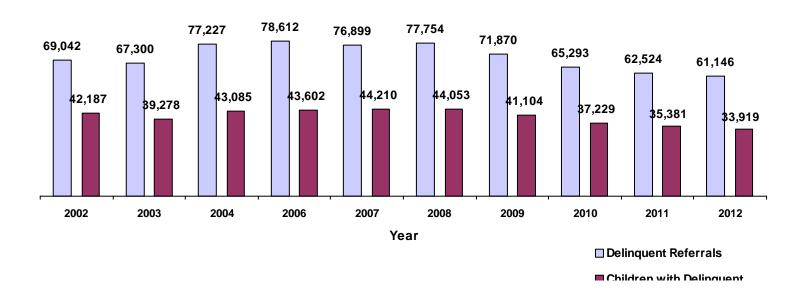
□ Dependency and Neglect Referral Reasons■ Individual Children

Note: Calendar Year 2005 data has been omitted because not all data was available.

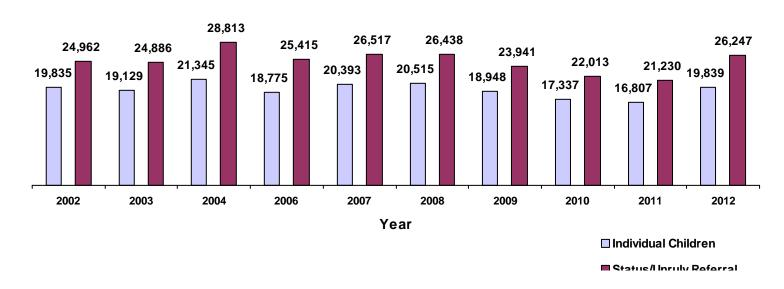


Trends Over Time for Calendar Years 2002 - 2012

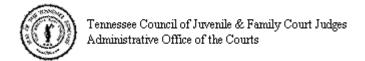
Delinquent Referral Reasons and Individual Children Referred



Status/Unruly Referral Reasons and Individual Children Referred

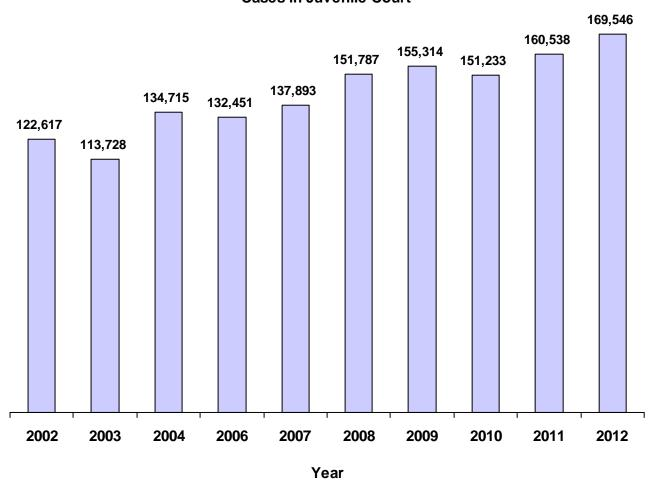


Note: Calendar Year 2005 data has been omitted because not all data was available.

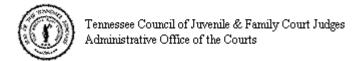


Trends Over Time for Calendar Years 2002 - 2012

Cases in Juvenile Court

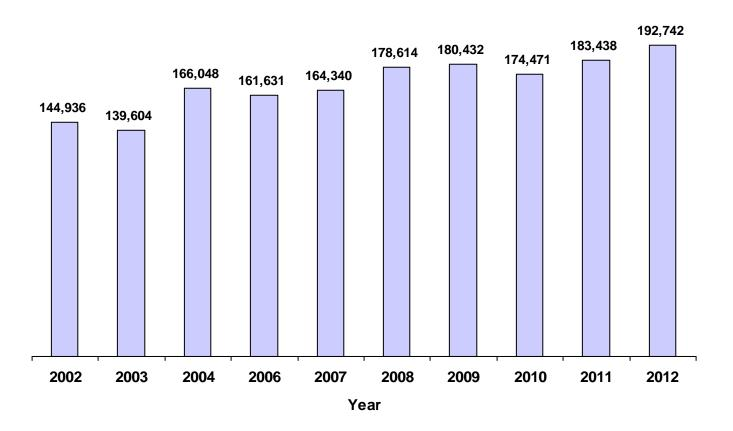


Note: Calendar Year 2005 data has been omitted because not all data was available.

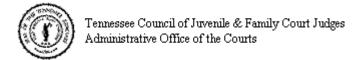


Trends Over Time for Calendar Years 2002 - 2012

Referrals to Juvenile Court

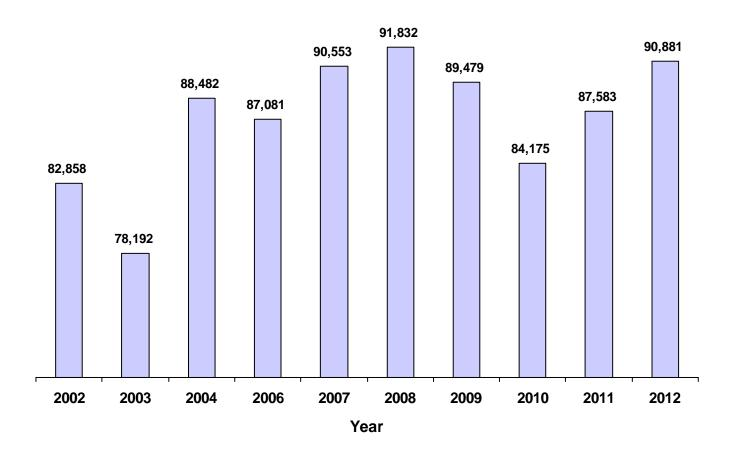


Note: Calendar Year 2005 data has been omitted because not all data was available.

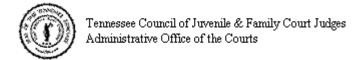


Trends Over Time for Calendar Years 2002 - 2012

Children Referred to Tennessee Juvenile Courts

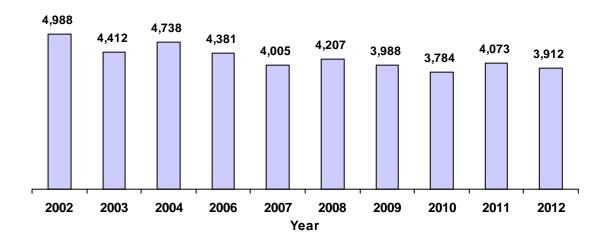


Note: Calendar Year 2005 data has been omitted because not all data was available.

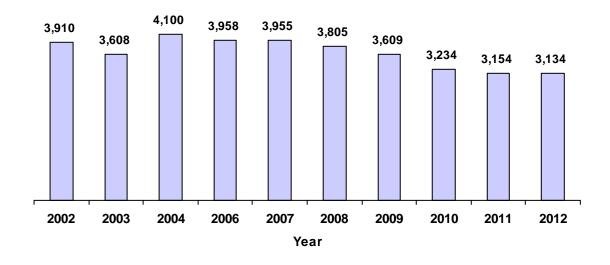


Trends Over Time for Calendar Years 2002 - 2012

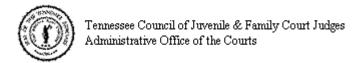
Commitments to Department of Children Services (DCS, DHS, DYD) for Secure or Non-Secure Placement with Referrals of Delinquent, Status, Dependency or Neglect



Children Referred to Juvenile Court with Violation of Probation or Violation of Aftercare



Note: CY 2005 data has been omitted because not all data was available.



Appendix

Children Under Age 18 Transferred to Adult Court (by Court)

Court	White Male	African American Male	Other Race Male	White Female	African American Female	Other Race Female	Unknown Race or Sex	Total	% of Total
Shelby	3	70	0	1	0	0	0	74	54.8%
Hamilton	2	14	0	0	0	0	0	16	11.9%
Jefferson	4	1	0	2	0	0	0	7	5.2%
Davidson	0	5	0	0	0	0	0	5	3.7%
Madison	0	4	0	0	0	0	1	5	3.7%
Gibson	1	2	0	0	0	0	0	3	2.2%
Montgomery	0	3	0	0	0	0	0	3	2.2%
Cheatham	2	0	0	0	0	0	0	2	1.5%
McMinn	1	0	0	1	0	0	0	2	1.5%
Williamson	0	2	0	0	0	0	0	2	1.5%
Wilson	1	1	0	0	0	0	0	2	1.5%
Bedford	0	1	0	0	0	0	0	1	0.7%
Benton	1	0	0	0	0	0	0	1	0.7%
Cannon	1	0	0	0	0	0	0	1	0.7%
Coffee	1	0	0	0	0	0	0	1	0.7%
Cumberland	1	0	0	0	0	0	0	1	0.7%
Dyer	0	1	0	0	0	0	0	1	0.7%
Fayette	1	0	0	0	0	0	0	1	0.7%
Franklin	1	0	0	0	0	0	0	1	0.7%
Hardeman	0	1	0	0	0	0	0	1	0.7%
Lewis	1	0	0	0	0	0	0	1	0.7%
Robertson	0	1	0	0	0	0	0	1	0.7%
Sumner	1	0	0	0	0	0	0	1	0.7%
Unicoi	0	0	0	1	0	0	0	1	0.7%
Weakley	1	0	0	0	0	0	0	1	0.7%
Totals	23	106	0	5	0	0	1	135	

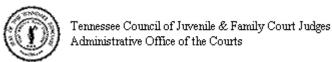
^{*} Based on age at time of case disposition

Children Under Age 18 at Time of Referral

(by Court)

WM = White Male AAM = African American Male NAM = Native American Male AM = Asian Male MRM = Mixed Race Male UM = Unknown Race Male WF = White Female AAF = African American Female NAF = Native American Female ΑF = Asian Female MRF = Mixed Race Female UF = Unknown Race Female WU = White Unknown Sex AAU = African American Unknown Sex NAU = Native American Unknown Sex = Asian Unknown Sex MRU = Mixed Race Unknown Sex UU = Unknown Race Unknown Sex

AU =	Asian Unk	nown sea	`			IVIK	U - WIIX	ed Race	OTIKITOW	III SEX			U	U =	Unknow	II IXau	UIIKI	IUWII Se	, A
Court	WM	AAM	NAM	AM	MRM	UM	WF	AAF	NAF	AF	MRF	UF	WU	AAU	NAU	AU	MRU	UU	Total
Anderson	668	49	0	1	4	22	594	32	1	4	8	28	2	1	0	0	0	3	1,417
Bedford	170	24	1	1	2	5	108	16	0	0	1	0	0	0	0	0	0	0	328
Benton	150	5	0	0	0	0	100	3	0	0	2	0	0	0	0	0	0	0	260
Bledsoe	31	10	0	0	7	0	12	0	0	0	0	0	0	0	0	0	0	0	60
Blount	1,323	89	1	2	48	0	1,134	75	0	2	56	0	0	0	0	0	0	0	2,730
Bradley	534	38	0	0	21	8	278	18	0	2	8	3	0	0	0	0	0	0	910
Bristol	375	23	1	0	6	5	235	17	1	0	1	7	0	0	0	0	0	1	672
Campbell	329	4	0	0	0	0	225	0	0	0	0	0	0	0	0	0	0	0	558
Cannon	102	3	0	0	0	0	59	0	0	0	1	0	0	0	0	0	0	0	165
Carroll	104	23	0	0	3	0	38	10	0	0	1	0	0	0	0	0	0	0	179
Carter	445	5	0	0	5	17	376	5	0	0	0	13	0	0	0	0	0	0	866
Cheatham	271	9	0	0	1	34	162	4	1	0	2	36	0	0	0	0	0	5	525
Chester	152	25	0	1	6	3	85	22	0	0	7	3	0	0	0	0	0	0	304
Claiborne	191	1	0	0	4	0	116	2	0	0	2	0	0	0	0	0	0	0	316
Clay	68	3	1	0	3	2	44	1	0	0	2	1	0	0	0	0	0	0	125
Cocke	509	18	1	0	9	10	437	10	2	3	13	4	0	0	0	0	0	0	1,016
Coffee	100	6	0	0	0	0	49	9	0	0	1	0	0	0	0	0	0	0	165
Crockett	61	8	0	0	12	0	14	5	0	0	1	0	0	0	0	0	0	0	101
Cumberland	330	1	0	0	0	0	248	2	0	0	0	0	0	0	0	0	0	0	581
Davidson	1,547	3,115	6	60	131	737	1,452	2,782	2	51	105	724	4	22	0	2	1	136	10,877
Decatur	87	5	0	1	3	0	51	0	0	0	2	0	0	0	0	0	0	0	149
DeKalb	88	4	0	1	2	8	34	0	0	0	0	3	0	0	0	0	0	0	140
Dickson	444	48	1	0	26	128	362	24	0	0	27	160	2	1	0	0	0	21	1,244
Dyer	166	87	0	0	0	3	109	37	0	0	1	7	0	0	0	0	0	5	415
Fayette	99	67	0	0	8	0	63	61	0	0	2	2	0	0	0	0	0	0	302
Fentress	147	7	0	0	3	0	86	1	0	0	2	0	0	0	0	0	0	0	246
Franklin	226	13	0	3	11	0	137	9	0	1	4	0	0	0	0	0	0	0	404
Gibson	370	410	0	0	78	2	311	347	0	1	64	0	0	0	0	0	0	0	1,583
Giles	166	22	0	0	12	0	115	7	0	0	3	0	0	0	0	0	0	0	325
Grainger	222	6	0	0	5	2	206	1	0	0	16	0	0	0	0	0	0	0	458
Greene	341	7	1	0	8	68	168	3	0	0	0	57	0	0	0	0	0	6	659
Grundy	182	2	0	1	1	1	118	0	0	0	0	0	0	0	0	0	0	0	305
Hamblen	468	32	1	1	19	2	326	22	0	0	15	0	0	0	0	0	0	0	886
Hamilton	1,071	1,116	1	4	46	28	890	819	2	3	55	17	0	2	0	0	0	3	4,057
Hancock	30	0	0	0	0	0	26	0	0	0	0	0	0	0	0	0	0	0	56
Hardeman	64	196	0	1	3	36	52	127	0	0	3	30	9	134	0	0	0	62	717
Hardin	123	3	0	0	1	0	87	2	0	0	2	0	0	0	0	0	0	0	218
Hawkins	588	4	0	0	0	6	498	1	0	1	3	1	0	0	0	0	0	0	1,102
Haywood	16	30	0	0	1	0	4	11	0	0	0	0	0	0	0	0	0	0	62
Henderson	262	38	0	0	33	2	197	13	0	0	23	1	0	0	0	0	0	0	569
Henry	213	34	0	0	5	10	129	7	0	0	2	2	0	1	0	0	0	0	403
Hickman	322	12	0	0	4	1	204	6	0	0	1	0	0	0	0	0	0	0	550
Houston	40	0	0	0	2	0	20	1	0	0	1	0	0	0	0	0	0	0	64
Humphreys	232	6	1	0	15	6	194	7	0	0	10	0	0	1	0	0	0	5	477
Jackson	29	0	0	0	0	0	18	0	0	0	0	0	0	0	0	0	0	0	47
Jefferson	613	11	3	0	13	25	471	5	0	0	6	24	2	1	0	0	0	15	1,189
Johnson	208	1	0	0	0	0	146	1	0	0	0	0	0	0	0	0	0	0	356
Johnson City	695	72	2	2	56	35	572	44	3	5	31	52	0	0	0	0	0	9	1,578
Knox	1,620	374	0	3	128	240	1,390	268	0	9	108	234	6	2	0	0	0	78	4,460
Lake	52	29	0	0	7	1	28	8	0	0	0	1	0	0	0	0	0	0	126



Children Under Age 18 at Time of Referral

(by Court)

WM = White Male AAM = African American Male NAM = Native American Male = Asian Male MRM = Mixed Race Male UM = Unknown Race Male AM WF = White Female AAF = African American Female NAF = Native American Female ΑF = Asian Female MRF = Mixed Race Female UF = Unknown Race Female WU = White Unknown Sex AAU = African American Unknown Sex NAU = Native American Unknown Sex = Asian Unknown Sex MRU = Mixed Race Unknown Sex UU = Unknown Race Unknown Sex

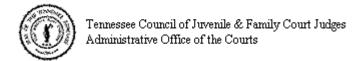
AU =	AU = Asian Unknown Sex					M	RU = Mi	ked Race	Unknov	vn Sex			U	U =	Unknow	n Race	e Unkr	nown Se	X
Court	WM	AAM	NAM	AM	MRM	I UM	WF	AAF	NAF	AF	MRI	F UF	WU	AAU	NAU	AU	MRL	UU	Total
Lauderdale	260	293	1	0	6	10	195	251	1	0	7	2	0	0	0	0	0	0	1,026
Lawrence	383	20	1	1	0	0	296	20	1	2	0	0	0	0	0	0	0	0	724
Lewis	89	0	0	0	0	0	27	0	1	0	0	0	0	0	0	0	0	0	117
Lincoln	254	31	0	0	0	0	142	13	0	0	0	0	0	0	0	0	0	0	440
Loudon	369	6	1	2	4	0	285	4	2	0	1	0	0	0	0	0	0	0	674
Macon	202	2	0	0	0	0	156	2	0	0	0	0	0	0	0	0	0	0	362
Madison	112	259	0	2	2	11	60	103	0	0	4	4	0	0	0	0	0	0	557
Marion	134	13	0	0	4	1	105	3	0	1	1	0	0	0	0	0	0	1	263
Marshall	198	21	0	1	12	1	129	19	0	0	13	0	0	0	0	0	0	0	394
Maury	487	147	0	0	28	25	310	101	0	0	22	36	6	3	0	0	0	13	1,178
McMinn	327	42	2	0	10	0	171	16	0	1	12	0	0	0	0	0	0	0	581
McNairy	109	19	0	0	1	0	34	2	0	0	1	0	0	0	0	0	0	0	166
Meigs	193	3	0	0	1	0	140	1	0	0	0	0	0	0	0	0	0	0	338
Monroe	454	11	0	0	10	10	356	10	0	0	10	3	0	0	0	0	0	0	864
Montgomery	722	416	4	12	39	357	534	298	6	8	44	299	4	3	0	0	0	505	3,251
Moore	38	1	0	0	0	0	12	0	0	0	1	0	0	0	0	0	0	0	52
Morgan	172	0	0	0	2	0	121	0	0	0	4	0	0	0	0	0	0	0	299
Obion	243	87	0	0	7	2	189	84	0	0	4	2	0	1	0	0	0	0	619
Overton	169	0	0	0	2	0	130	0	0	0	1	0	0	0	0	0	0	0	302
Perry	19	2	0	0	3	32	16	1	0	0	1	31	0	0	0	0	0	15	120
Pickett	30	0	0	0	0	0	26	0	0	0	0	0	0	0	0	0	0	0	56
Polk	83	4	0	0	0	0	68	0	0	0	0	0	0	0	0	0	0	0	155
Putnam Rhea	483 53	19 1	1	1	4	2	307 25	21	0	0	1	2	1	0	0	0	0	0	842 80
Roane	118	8	1	0	4	0	79	2	0	0	1	0	0	0	0	0	0	0	213
Robertson	521	197	0	3	2	208	245	57	0	2	3	122	0	0	0	0	0	6	1,366
Rutherford	485	211	0	13	4	35	324	112	0	6	7	33	0	1	0	0	0	5	1,236
Scott	143	0	0	0	0	0	59	0	0	0	0	0	0	0	0	0	0	0	202
Sequatchie	114	0	1	0	4	1	88	0	0	0	1	0	0	0	0	0	0	0	209
Sevier	809	5	0	3	20	35	620	7	0	2	12	14	1	0	0	0	0	0	1,528
Shelby	1,149	5,831	1	16	110	0	720	3,959	8	22	82	0	0	0	0	0	0	0	11,898
Smith	98	10	0	0	8	1	83	1	0	0	8	0	0	0	0	0	0	0	209
Stewart	115	1	0	0	5	1	95	0	0	0	2	0	0	0	0	0	0	0	219
Sullivan Div I	406	1	0	0	5	1	327	0	0	0	2	0	0	0	0	0	0	0	742
Sullivan Div I	I 641	51	0	0	1	249	481	37	1	0	2	268	0	0	0	0	0	0	1,731
Sumner	914	143	3	3	82	27	588	88	0	1	56	19	0	0	0	0	0	5	1,929
Tipton	295	160	0	0	2	0	178	97	1	0	1	0	0	0	0	0	0	0	734
Trousdale	105	10	0	0	13	2	70	8	0	0	9	4	2	1	0	0	0	1	225
Unicoi	151	0	0	0	1	2	108	0	0	0	0	1	0	0	0	0	0	0	263
Union	232	2	0	0	0	0	178	2	0	0	0	0	0	0	0	0	0	0	414
Van Buren	45	0	0	1	0	0	19	0	0	0	0	0	0	0	0	0	0	0	65
Warren Washington	306 288	13	1	0	5 2	0	216 169	4	0	0	4	0	0	0	0	0	0	0	549 465
Wayne	200	0	1	0	6	0	146	1	0	0	3	0	0	0	0	0	0	0	358
Weakley	158	30	0	0	2	13	126	17	0	1	3	12	0	0	0	0	0	1	363
White	104	1	0	0	2	0	60	2	0	0	1	0	0	0	0	0	0	0	170
Williamson	1,008	92	1	12	30	51	582	58	1	6	17	36	11	1	0	0	1	9	1,916
Wilson	930	203	1	1	7	57	559	75	2	0	5	9	0	1	0	0	0	1	1,851
Totals		14,463	41				22,732			134		2,307	50	176	0	2		911	87,617
· otais	,000	,	• •		-,0	_,	,	,			-55	_,50.							,



Referrals (by Type and Age)

				(-7 -7 -	and Ago,					
		White Male	African American Male	Other Race Male	White Female	African American Female	Other Race Female	Unknown Race or Sex	Total	% of Total Referrals
Delinquent										
Age 10 and Under		965	636	103	728	434	87	42	2,995	1.55%
Age 11		286	250	23	122	116	13	15	825	0.43%
Age 12		582	537	47	215	260	19	23	1,683	0.87%
Age 13		1,137	1,008	45	505	466	39	70	3,270	1.70%
Age 14		1,985	1,723	101	782	740	42	94	5,467	2.84%
Age 15		3,120	2,723	119	1,391	1,091	74	203	8,721	4.52%
Age 16		6,775	3,770	170	3,144	1,320	109	345	15,633	8.11%
Age 17		10,004	4,492	276	4,069	1,469	102	483	20,895	10.84%
Age 18		605	287	23	231	85	9	45	1,285	0.67%
Age 19 and Over		114	109	0	60	79	3	7	372	0.19%
	Total	25,573	15,535	907	11,247	6,060	497	1,327	61,146	31.72%
Status										
Age 10 and Under		815	245	37	757	198	28	60	2,140	1.11%
Age 11		218	94	8	167	58	6	30	581	0.30%
Age 12		465	149	24	284	135	18	45	1,120	0.58%
Age 13		717	333	32	511	258	27	88	1,966	1.02%
Age 14		1,132	518	49	869	455	33	122	3,178	1.65%
Age 15		1,682	851	82	1,246	676	68	247	4,852	2.52%
Age 16		2,429	1,099	106	1,541	713	79	249	6,216	3.23%
Age 17		2,375	1,009	87	1,620	648	52	236	6,027	3.13%
Age 18		65	34	4	33	9	0	7	152	0.08%
Age 19 and Over		8	5	0	0	1	0	1	15	0.01%
	Total	9,906	4,337	429	7,028	3,151	311	1,085	26,247	13.62%
Dependency and	Neglect									
Age 10 and Under		3,860	970	213	3,570	958	192	1,056	10,819	5.61%
Age 11		240	63	9	236	66	7	50	671	0.35%
Age 12		203	65	3	241	64	11	40	627	0.33%
Age 13		212	43	8	219	62	4	44	592	0.31%
Age 14		220	59	11	225	80	7	15	617	0.32%
Age 15		205	69	10	211	76	11	32	614	0.32%
Age 16		170	62	6	208	75	8	33	562	0.29%
Age 17		137	41	7	142	56	5	20	408	0.21%
Age 18		3	0	0	3	0	0	2	8	0.00%
Age 19 and Over		1	1	0	2	0	0	0	4	0.00%
	Total	5,251	1,373	267	5,057	1,437	245	1,292	14,922	7.74%

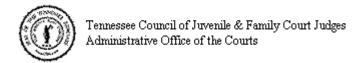
^{*} Age calculated at time of referral



Referrals (by Type and Age)

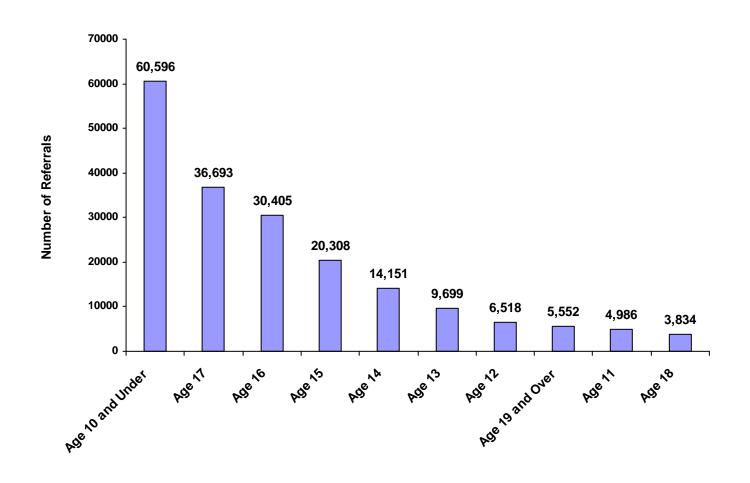
		White Male	African American Male	Other Race Male	White Female	African American Female	Other Race Female	Unknown Race or Sex	Total	% of Total Referrals
Other Violations										
Age 10 and Under		0	0	0	0	0	0	0	0	0.00%
Age 11		0	0	0	0	0	0	0	0	0.00%
Age 12		3	0	0	0	0	0	0	3	0.00%
Age 13		13	2	1	6	1	0	0	23	0.01%
Age 14		22	4	1	11	0	0	1	39	0.02%
Age 15		30	0	0	22	1	0	0	53	0.03%
Age 16		32	1	0	23	2	0	0	58	0.03%
Age 17		57	8	0	29	6	1	1	102	0.05%
Age 18		8	0	2	3	1	0	0	14	0.01%
Age 19 and Over		0	0	0	0	0	0	0	0	0.00%
rigo to and over	Total	165	15	4	94	11	1	2	292	0.15%
Special Proceedi	ngs									
Age 10 and Under		12,984	3,943	776	11,539	3,317	759	4,968	38,286	19.86%
Age 11		867	314	39	766	213	51	258	2,508	1.30%
Age 12		1,011	327	63	730	253	26	227	2,637	1.37%
Age 13		1,251	381	68	976	270	40	222	3,208	1.66%
Age 14		1,720	429	78	1,220	305	63	220	4,035	2.09%
Age 15		2,194	517	85	1,511	361	81	224	4,973	2.58%
Age 16		3,117	648	84	1,882	429	83	236	6,479	3.36%
Age 17		3,695	752	113	2,285	371	72	232	7,520	3.90%
Age 18		1,018	223	31	401	81	19	56	1,829	0.95%
Age 19 and Over		2,113	699	11	1,118	167	5	624	4,737	2.46%
rigo to ana over	Total	29,970	8,233	1,348	22,428	5,767	1,199	7,267	76,212	39.54%
All Other Referral	ls									
Age 10 and Under		1,807	691	172	1,738	727	167	1,054	6,356	3.30%
Age 11		126	52	11	103	51	4	54	401	0.21%
Age 12		117	90	12	121	52	5	51	448	0.23%
Age 13		210	126	16	143	83	8	54	640	0.33%
Age 14		285	160	10	199	121	9	31	815	0.42%
Age 15		368	265	16	204	174	10	58	1,095	0.57%
Age 16		589	319	22	287	159	18	63	1,457	0.76%
Age 17		691	395	34	341	171	17	92	1,741	0.90%
Age 18		255	104	19	78	52	3	35	546	0.28%
Age 19 and Over		118	151	3	78	43	3	28	424	0.22%
<u> </u>	Total	4,566	2,353	315	3,292	1,633	244	1,520	13,923	7.22%
	al Tatal	75 404	24.040	2 270	40.440	40.050	2.407	40 400	402.742	400.0001
Gran	nd Total	75,431	31,846	3,270	49,146	18,059	2,497	12,493	192,742	100.00%

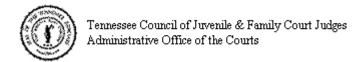
^{*} Age calculated at time of referral



Referrals (by Age)

	White Male	African American Male	Other Race Male	White Female	African American Female	Other Race Female	Unknown Race or Sex	Total	% of Total Referrals
Age 10 and Under	20,431	6,485	1,301	18,332	5,634	1,233	7,180	60,596	31.44%
Age 11	1,737	773	90	1,394	504	81	407	4,986	2.59%
Age 12	2,381	1,168	149	1,591	764	79	386	6,518	3.38%
Age 13	3,540	1,893	170	2,360	1,140	118	478	9,699	5.03%
Age 14	5,364	2,893	250	3,306	1,701	154	483	14,151	7.34%
Age 15	7,599	4,425	312	4,585	2,379	244	764	20,308	10.54%
Age 16	13,112	5,899	388	7,085	2,698	297	926	30,405	15.77%
Age 17	16,959	6,697	517	8,486	2,721	249	1,064	36,693	19.04%
Age 18	1,954	648	79	749	228	31	145	3,834	1.99%
Age 19 and Over	2,354	965	14	1,258	290	11	660	5,552	2.88%
Totals	75,431	31,846	3,270	49,146	18,059	2,497	12,493	192,742	





Top 4 Referral Reasons

(by Sex, Race, and Type)

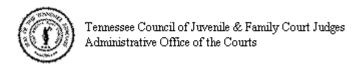
Sex	Race	Referral Type	Referral Reason	Tota
Male	White	Delinquent	1. Traffic	7,23
Maio	Willo	Beiliquein	Violation of Probation	2,33
			Theft of Property	2,15
			4. Assault	1,90
		Status	1. Truancy	3,73
		Status	Possession of Tobacco Products	
				2,12
			3. Unruly Behavior	1,78
		Daniel de la compania de Manda et	4. In-State Runaway	1,09
		Dependency and Neglect	Dependency / Neglect	4,80
			Termination of Parental Rights	39
			Physically Abused Child	3:
			Sexually Abused Child	2
		Other Violations	 Violation of Pretrial Diversion 	11:
			Violation of Informal Adjustment	4
		Special Proceedings	Judicial Review	15,479
			Child Support	4,76
			Custody	3,39
			4. Administrative Review	3,26
		Other	1. Other	4,56
Male	African American	Delinquent	1. Assault	1,86
			2. Theft of Property	1,78
			3. Disorderly Conduct	1,50
			4. Traffic	1,24
		Status	In-State Runaway	1,30
			2. Truancy	1,18
			Unruly Behavior	82
			Violation of Curfew	66
		Dependency and Neglect	Violation of Currew Dependency / Neglect	1,32
		Dependency and Neglect		•
			Termination of Parental Rights Physically Abyzard Child	3:
			Physically Abused Child Abused Child	18
		01 15 5	4. Sexually Abused Child	
		Other Violations	Violation of Pretrial Diversion	12
			Violation of Informal Adjustment	
		Special Proceedings	Judicial Review	2,44
			Child Support	2,38
			3. Custody	1,23
			Administrative Review	82
		Other	1. Other	2,35
Male	Other Race	Delinquent	1. Traffic	12
			Contempt of Court	12
			3. Violation of Probation	9
			4. Assault	8
		Status	1. Truancy	14
			Unruly Behavior	11-
			In-State Runaway	8
			Violation of Curfew	3
		Dependency and Neglect	Violation of Currew Dependency / Neglect	23
		Dopondonoy and Neglect	Termination of Parental Rights	3
		Other Violations	Violation of Informal Adjustment	3
		Other violations		
		On a sixt Da	Violation of Pretrial Diversion	0.0
		Special Proceedings	Judicial Review	60
			2. Custody	21
			3. Child Support	17
			Foster Care Review	14
		Other	1. Other	31



Top 4 Referral Reasons

(by Sex, Race, and Type)

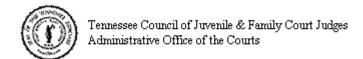
Sex	Race	Referral Type	Referral Reason	Tota 3,92 1,17 1,04 1,01 3,26 1,37 1,32 43 4,54 43 4 3 10,60 3,81 3,16 2,05 3,29 1,28 1,21 95 68 1,36 85 57 27 1,39 2 1 1,80 1,04 1,01 76 1,63 12 8 5 5 10 8 7 2 2 1 2 43 22 19 13
Female	White	Delinquent	1. Traffic	3.92
			2. Theft of Property	
			Contempt of Court	
			4. Assault	
		Status	1. Truancy	
		Claras	Unruly Behavior	
			3. In-State Runaway	
			Possession of Tobacco Products	•
		Dependency and Neglect	Dependency / Neglect	
		Dependency and Neglect	Termination of Parental Rights	
			Physically Abused Child	
			Sexually Abused Child	
		Other Violations	Violation of Pretrial Diversion	
		Other violations		
		Charles Branchings	Violation of Informal Adjustment Judicial Review	
		Special Proceedings		•
			2. Child Support	
			3. Custody	
		0.1	Administrative Review	
		Other	1. Other	3,29
emale	African American	Delinquent	1. Assault	1,28
			Disorderly Conduct	1,21
		Theft of Property	95	
		Contempt of Court	68	
		Status	 In-State Runaway 	1,36
			2. Truancy	85
			3. Unruly Behavior	57
			Violation of Curfew	27
		Dependency and Neglect	Dependency / Neglect	1,39
		21 2 2 2 2 2 2 2 2 2 2 2 2 2 2 2 2 2 2	Termination of Parental Rights	•
			Physically Abused Child	
		Other Violations	Violation of Pretrial Diversion	
		Cure. Troisurerie	Violation of Informal Adjustment	
		Special Proceedings	Child Support	1.80
		opedial i rocedango	2. Custody	
			3. Judicial Review	
			Administrative Review	•
		Other	Other	
emale	Other Race	Delinquent	Contempt of Court	•
			2. Traffic	
			3. Assault	
			Theft of Property	
		Status	1. Truancy	10
			In-State Runaway	
			Unruly Behavior	
			Violation of Curfew	
		Dependency and Neglect	 Dependency / Neglect 	21
			2. Termination of Parental Rights	2
			3. Sexually Abused Child	
		Other Violations	Violation of Pretrial Diversion	
		Special Proceedings	1. Judicial Review	4:
		. 3-	2. Custody	
			3. Child Support	
			Foster Care Review	



Top 4 Referral Reasons

(by Sex, Race, and Type)

Sex	Race	Referral Type	Referral Reason	Total
Unknown	Unknown	Delinquent	1. Traffic	451
			2. Theft of Property	119
			3. Assault	110
			4. Disorderly Conduct	91
		Status	1. In-State Runaway	447
			2. Truancy	344
			3. Unruly Behavior	172
			4. Violation of Curfew	66
		Dependency and Neglect	 Dependency / Neglect 	1,191
			Termination of Parental Rights	98
			3. Physically Abused Child	3
		Other Violations	 Violation of Pretrial Diversion 	2
		Special Proceedings	1. Judicial Review	3,140
			2. Child Support	2,503
			3. Custody	505
			4. Foster Care Review	350
		Other	1. Other	1,520



Cases for Children Under Age 18 Transferred to Adult Court

Court	White Male	African American Male	Other Race Male	White Female	African American Female	Other Race Female	Unknown Race or Sex	Total	% of Total
Shelby	4	86	0	1	0	0	0	91	56.5%
Hamilton	3	17	0	0	0	0	0	20	12.4%
Jefferson	5	1	0	2	0	0	0	8	5.0%
Davidson	0	7	0	0	0	0	0	7	4.3%
Madison	0	6	0	0	0	0	1	7	4.3%
Gibson	1	2	0	0	0	0	0	3	1.9%
Montgomery	0	3	0	0	0	0	0	3	1.9%
Cheatham	2	0	0	0	0	0	0	2	1.2%
McMinn	1	0	0	1	0	0	0	2	1.2%
Williamson	0	2	0	0	0	0	0	2	1.2%
Wilson	1	1	0	0	0	0	0	2	1.2%
Bedford	0	1	0	0	0	0	0	1	0.6%
Benton	1	0	0	0	0	0	0	1	0.6%
Cannon	1	0	0	0	0	0	0	1	0.6%
Coffee	1	0	0	0	0	0	0	1	0.6%
Cumberland	1	0	0	0	0	0	0	1	0.6%
Dyer	0	1	0	0	0	0	0	1	0.6%
Fayette	1	0	0	0	0	0	0	1	0.6%
Franklin	1	0	0	0	0	0	0	1	0.6%
Hardeman	0	1	0	0	0	0	0	1	0.6%
Lewis	1	0	0	0	0	0	0	1	0.6%
Robertson	0	1	0	0	0	0	0	1	0.6%
Sumner	1	0	0	0	0	0	0	1	0.6%
Unicoi	0	0	0	1	0	0	0	1	0.6%
Weakley	1	0	0	0	0	0	0	1	0.6%
Totals	26	129	0	5	0	0	1	161	

^{*} Based on age at time of case disposition

Glossary



Abuse When a child is suffering from, has sustained, or may

be in immediate danger of suffering from or sustaining a wound; injury; disability; or physical or mental condition caused by brutality, neglect, or other action or inaction

of a parent, relative, guardian, or caretaker.

Adoptive Parent "Adoptive parent(s)" means the person(s) who have

been made the legal parents of a child by the entry of an order of adoption under this part or under the provisions of the laws of any state, territory or foreign

country. T.C.A. § 36-1-102(7).

Adjudication Judicial fact finding determination (judgment) of a case

(e.g., guilty or not guilty).

Aftercare The supervision given to a child for a limited period of

time after they are released from commitment to a state

agency.

Biological Parent Person, either man or woman, who physically or

genetically conceived the child who is the subject of an

adoption or termination proceedings.

Burglary The unlawful entry of a structure to commit a felony or a

theft.

CASA Court Appointed Special Advocate (usually volunteers)

who serve to ensure that the needs and interests of a child in child protection judicial proceedings are fully

protected.

CSA Community Service Agency (CSA): Quasi-

governmental agencies which contract with the

Department of Children's Services to provide needed services to families and children within the community.

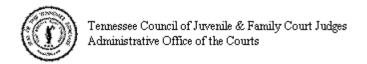
Each region within the Department of Children's

Services is served by a different CSA.

Case All Referral Reasons/Charges reported to the court (via

complaint, petition, motion, etc.) on a given day for a

given child.



Child(ren) "Child" or "children" means any person or persons

under eighteen (18) years of age. T.C.A. § 36-1-102(13). A person 18 years or older may not be committed to or remain in the custody of the

Department of Children's Services by virtue of being adjudicated dependent and neglected or unruly. T.C.A.

§ 37-1-102(4) (C).

Commitment A decision by the judge that a child should be sent to a

state agency for monitoring or care of the child.

Contempt of Court A willful disobedience of a court order or willful

interference with the administration of justice.

Court Chancery, circuit, or general sessions court, including

juvenile, probate and criminal court. Often the term court is used interchangeably with judge or magistrate, as in the statement, "The lawyer presented evidence to

the Court".

Crime Index Includes homicide, robbery, aggravated assault, rape,

larceny and burglary.

Custody Control and actual physical care of the child; includes

the right and responsibility to provide for physical, mental, moral and emotional well being of the child. Custody does not exist by virtue of mere physical possession of the child. T.C.A. § 37-1-102(8).

DCS The Tennessee Department of Children's Services.

Delinquency Acts or conduct in violation of criminal law.

Delinquent Act An act committed by a juvenile that, if committed by an

adult, would require prosecution in a criminal court.


Because the act is committed by a juvenile it falls within

the jurisdiction of the juvenile court.

Dependency Case Those cases covering neglect or inadequate care on

the part of a parent or guardian, such as abandonment or desertion; abuse or cruel treatment; improper or inadequate conditions in the home; and insufficient care or support resulting from death, absence, or physical or

mental incapacity of the parent(s).



Detention The placement of youth in a restrictive facility between

referral to court and the first court hearing (Detention Hearing). Also, a youth may be placed in a detention facility at different points as a case progresses through

the juvenile justice system.

Disposition Definitive action taken or treatment plan decided upon

regarding a particular case. (e.g., a course of treatment

and rehabilitation).

Disposition Date The date that the disposition (outcome) or the informal

adjustment of each referral took place. This is the date

on which all reports produced by TCJFCJ are based.

Foster Care The temporary placement of a child in the custody of

the Department of Children's Services or any agency or institution, whether public or private, for care outside the home of a parent or relative, by blood or marriage, of the child, whether the placement is by court order, voluntary placement agreement, surrender of parental

rights or otherwise. T.C.A. § 37-1-102 (b) (15).

Foster CareA board of citizen volunteers appointed by the juvenile court to periodically review foster care cases. The board

court to periodically review foster care cases. The board serves the quasi-judicial function of advising the court concerning the status of the permanency process of each child in foster care. Depending on the jurisdiction, the board may review the cases of a delinquent or

status offender in addition to abused and neglected

children.

Foster Parent "Foster parent" means, for purposes other than Kinship

Foster Care Program as defined in T.C.A. § 37-2-414, a person who has been trained and approved by the department or licensed child-placing agency to provide full-time temporary out-of-home care at a private residence for a child or children who have been placed in foster care, or in the case of a child or children placed for adoption, a person who has provided care for the child or children for a period of six (6) months or longer

in the absence of a power of attorney or court order.

T.C.A. § 37-1-102(b) (16).

Guardian "Guardian(s)" or "co-guardian(s)" means a person or

persons or an entity, other than the parent of a child, appointed by a court or defined by law specifically as "guardian" or "co-guardian" or "conservator" to provide supervision, protection for and care for the person or property, or both, of a child or adult. T.C.A. § 36-1-

102(24) (A).

Guardian Ad Litem In juvenile court, an attorney appointed by the court to

represent the best interests of a child. See Tennessee

Supreme Court Rule 40.

Informal Adjustment A non-judicial procedure whereby the juvenile court

staff, subject to court approval, makes the decision to attempt to remedy the situation alleged in the referral by giving counsel and advice to the parent(s) and child. This is a voluntary agreement in which no official finding of fact is made. Informal adjustments may be initiated

with or without a petition.

Institution Juvenile correctional or rehabilitation center.

Initial processing department that screens all referred

cases. The intake department may decide to dismiss the case for lack of legal sufficiency or to resolve the

matter formally or informally.

Judge An elected or appointed person/individual presiding

over the juvenile court proceedings.

Jurisdiction The power and authority of a court to hear a case or

controversy, and the power to render a decision or

judgment.

Juvenile Any individual under the chronological age of eighteen

(18) who has not been previously transferred to adult

court.

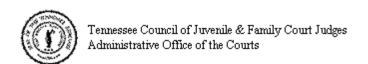
Juvenile Court Court dealing with juveniles includes general sessions

courts and some chancery courts in Tennessee except in those counties and municipalities in which special

juvenile courts are provided by law.

Larceny/Theft The unlawful taking, carrying, leading, or riding away of

property from the possession of another.



Magistrate An individual, licensed to practice law in Tennessee,

who is appointed by the judge to hear cases. A

magistrate has the same authority as the judge to issue any and all process. The magistrate in the conduct of the proceedings has the powers of a trial judge. T.C.A.

§ 37-1-107.

Oral or written request made before, during, or after Motion

court hearings on which a court issues a ruling or order.

Paternity Determination of who is the father of a child.

Petition A document filed in a juvenile court alleging that a

> juvenile is a delinquent or status offender, or on the child's behalf and asking that the court assume jurisdiction over the juvenile, or juvenile's case.

Pretrial Diversion A procedure similar in nature to informal adjustment,

with no official finding as to guilt, except that a judge or

magistrate must approve any agreement.

Probation Supervision of the child to monitor behavior after finding

of guilt.

Referee/Magistrate An individual, licensed to practice law in Tennessee,

> who is appointed by the judge to hear cases. A referee/magistrate has the same authority and powers

as the judge to issue process and conduct proceedings.

Referral Date The date the child was referred to the court on the

current referral reason/charges.

Referral Source The agency or individual filing a complaint with intake

that initiates court proceedings.

Retired or

Nolle Prosequi

When a case is retired after having remained open due to some condition, or the prosecuting attorney makes a

formal entry on record that he/she will not prosecute the

case further (Nolle Prosequi means unwilling to

pursue).

Review Hearing Held by the juvenile court to review dispositions and to

determine the need to maintain placement in out-of-

home care and/or jurisdiction of a child.



Robbery The taking or attempting to take anything of value from

> the care, custody, or control of a person or persons by force or threat of force or violence and/or by putting the

victim in fear.

Status/Unruly Offenses Includes acts or types of conduct that are offenses only

when committed or engaged in by a juvenile; these can

only be adjudicated by a juvenile court.

Rights

Termination of Parental A legal proceeding forever severing all legal rights and

obligations of the parent so that others may adopt the

child.

Truant A child who willfully and unjustifiably fails to attend

school when attendance is required by law.

Violent Crime Index Includes referrals for homicide, robbery, forcible rape

and aggravated assault.

YSO Youth Services Officer. An official of the court whose

duties include, but are not limited to, juvenile court intake, pre-hearing investigations, referral, supervision,

detention screenings, counseling, and/or record

keeping.

