

## TENNESSEE COUNCIL OF JUVENILE AND FAMILY COURT JUDGES

#### JUDGE RAY GRIMES, PRESIDENT

# 2010

#### ANNUAL JUVENILE COURT STATISTICAL REPORT

PUBLISHED SEPTEMBER 2011

We appreciate the juvenile court staff and clerks who provided the juvenile court statistical data necessary for the production of this report. We also acknowledge the Tennessee Commission on Children and Youth for their continued support and encouragement.

Supreme Court of Tennessee Administrative Office of the Courts 511 Union Street, Suite 600 Nashville, Tennessee 37219

Any portion of this publication may be reproduced.

# TABLE OF CONTENTS

The Juvenile Court	Page
The Tennessee Council of Juvenile and Family Court Judges	1
The Administrative Office of the Courts	2
Overview	3
Court Process	4
The Juvenile Court Referral Process	5
The Court Data Collection Process	6
Units of Count	7
Tennessee Regional and Metropolitan Area Map	8
Children Information	10
Children Referred to Juvenile Court by Geographical Region and Major Metropolitan Area	11
Children Referred to Juvenile Court by Race	12
Children Referred to Juvenile Court by Age	13
Children of Hispanic Origin Referred to Juvenile Court by Race and Sex	14
Living Arrangement of Child at Time of Referral	15
Last Grade Completed by Child at Time of Referral	16
Children Enrolled in School	16
Children Enrolled in Special Education	16
Detention Statistics at Time of Referral by Child	17
Detention Statistics at Time of Referral by Case	17
Placement after Secure Detention Hearing by Child	18
Placement after Secure Detention Hearing by Case	18
Children with Delinquent, Neglect/Dependent/Abuse, Status/Unruly Referrals	19
Children with Delinquent Referrals by Sex and Race	20
Children with Status/Unruly Referrals by Sex and Race	20
Children with Dependency/Neglect/Abuse Referrals by Sex and Race	20
Children Referred for Unlawful Carrying/Possession of a Weapon by Age	21
Children Referred for Carrying Weapons on School Property by Age	21
Children Transferred to Adult Court by Age	22
Referral Information	24
Delinquent Referrals by Sex and Race	25
Status/Unruly Referrals by Sex and Race	25
Dependency/Neglect/Abuse Referrals by Sex and Race	25
Referrals for Status/Unruly Offenses	26
Referrals by Type	27
Referral Reasons by Type	28
Source of Referrals	31
Six Most Frequent Referral Reasons by Source	32
Source of Referral by Type	35
Intake Actions at Referral	38
Intake Actions by Type	39
Breakdown of Referrals by the Person Executing the Action	42



# TABLE OF CONTENTS

	Page
Dispositional Actions / Case Outcomes	44
Dispositional Actions	45
Dispositional Actions by Type	46
Formal and Informal Actions by Type	47
Case Outcomes	52
Case Outcomes by Type	53
Individual Court Information	56
Child, Case, and Referral Counts by Court	57
Children Referred to Juvenile Court by Court	59
Children Transferred to Adult Court by Court	61
Cases Transferred to Adult Court by Court	62
Referral and Court Counts by Type	63
Trends	66
Children Referred to Tennessee Juvenile Courts	67
Referrals to Juvenile Court	68
Cases in Juvenile Court	69
Delinquent Referral Reasons and Individual Children Referred	70
Status/Unruly Referral Reasons and Individual Children Referred	70
Neglected, Dependent and Abused Referrals and Individual Children Referred	71
Crime Index by Individual Children and Referrals	72
Violent Crime Index by Individual Children and Referrals	72
Children Referral for Aggravated Assault, Burglary, Homicide, Larceny, Rape, Robbery	73
Referrals for Aggravated Assault, Burglary, Homicide, Larceny, Rape, Robbery	74
Commitments to DCS, DHS, DYD for Referrals of Delinquent, Status, Dependency or Neglect	75
Children Referred to Juvenile Court with Violation of Probation or Violation of Aftercare	75
Appendix	76
Top 4 Referral Reasons by Sex, Race, and Type	77
Referrals by Age	80
Referrals by Type and Age of Child at Referral	81
Children Under Age 18 Referred to Juvenile Court by Court	83
Children Under Age 18 Transferred to Adult Court by Court	85
Cases for Children Under Age 18 Transferred to Adult Court by Court	86
Glossary	88



#### The Tennessee Council of Juvenile and Family Court Judges

The Tennessee Council of Juvenile and Family Court Judges (TCJFCJ), was created by the Tennessee General Assembly through legislation that was effective July 1, 1982. The TCJFCJ is the official organization of Tennessee judges having juvenile court jurisdiction.

Throughout its history the Council has represented juvenile court judges and court staff, providing an independent voice regarding issues affecting children, youth, families and communities. The Council meets semi-annually to consider matters concerning their members' official duties and obligations. The Council promotes best court practices and seeks a clearer understanding of what problems and specific challenges dependent, neglected, unruly, and delinquent children face when they come before the courts. The Council strives to increase the court's resources and legal options so they may better meet the needs of Tennessee's children and their families.

#### **TCJFCJ Executive Committee**

President: Vice-President: Secretary/Treasurer:	Honorable Ray Grimes Honorable Nolan Goolsby Honorable Robert Lincoln	Montgomery County Putnam County Washington County
Directors		
Immediate Past President:	Honorable Ken Witcher	Macon County
	Honorable Betty Adams Green	Davidson County
	Honorable Dennis Humphrey	Roane County
	Honorable A. Andrew Jackson	Dickson County
	Honorable Rachel J. Jackson	Lauderdale County
	Honorable Larry J. Logan	Carroll County
	Honorable Jeff D. Rader	Sevier County
	Honorable Wayne Shelton	Montgomery County



#### The Administrative Office of the Courts

The Administrative Office of the Courts (AOC) assumed administrative support responsibility for the TCJFCJ in April 2005. Among the staff serving the TCJFCJ are the AOC's general counsel, a juvenile court program specialist, and a juvenile data collection team. The AOC collects juvenile court statistical data and publishes quarterly and annual statistical reports on the activities of the state's juvenile courts as part of the services they provide to the TCJFCJ. The juvenile courts and the clerks of the courts provide juvenile court data, including cases, informal adjustments, pretrial diversions and special proceedings as set out in the Tennessee Code Annotated § 37-1-106(b)(3) and § 37-1-506.

#### AOC Staff

Executive Director:	Elizabeth A. Sykes
General Counsel:	David Haines
Juvenile Court Program Specialist:	Elvira Newcomb
Director, Information Technology:	Ann Lynn Walker
Juvenile Team	
Technology Manager:	Tammy Hawkins
Juvenile Data Analyst:	Beverly Edmonds



#### Overview

The Annual Juvenile Statistical Report for calendar year 2010 marks the seventh TCJFCJ annual report compiled and published by the AOC. Please call the AOC, or the specific juvenile court, for any data related questions. Additional statistics and juvenile court information can be found at <u>http://www.tncourts.gov/courts/juvenile-family-courts/statistics</u>.

Tennessee has a non-unified court system which means that each court has its own methods of conducting court business. Collecting the same categories of juvenile data across all courts is a challenge. Caution should be exercised when comparing courts with each other. Although some juvenile courts do handle adult cases, such as contributing to the dependency or delinquency of a minor, those cases should be reported and will be reflected in the statistical reports from the juvenile's perspective.

Please note that data from 2005 has not been included in the trend information charts. One of the larger juvenile courts submitted its 2005 data in a summarized format. The summarized data could not be included in the database or in the reports that used demographic information to break the data down into reportable categories. The absence of this court's information would have biased the data and given a false representation of juvenile trend factors within the State. To address this challenge, the AOC chose the trend range of 2000 through 2004 and 2006 through 2010, which shows 10 years of accumulated statistics that depict the juvenile court data in the most meaningful way.



#### **Court Process**

The basic juvenile court process in Tennessee is comprised of three central phases:

#### Referral/Intake

Referral begins when a complaint is filed. The complaints are filed by law enforcement, parents or other individuals or agencies requesting that the court exercise its authority. Intake is a process during which the court reviews information to determine whether it has the authority to intervene in a child's life and in what manner it will administer its authority. If the complainant requests that the juvenile be detained, the intake officer performs a detention screening to determine if there is probable cause (legal sufficiency) that the child committed the alleged offense and is subject to detention in accordance with the statute. The intake officer then determines if the complaint should be excluded, informally adjusted (a voluntary agreement between the intake officer, the child and the parents), or if a petition should be filed.

#### Adjudication

In most instances, if a petition is filed the case goes into the adjudicatory phase. The juvenile court judge or magistrate hears the case to determine if the allegations in the petition have merit. The court considers only formally admitted evidence in making its decision. When the allegations are substantiated, the judge will either proceed immediately or will set a later hearing date to determine the appropriate case disposition or outcome. If the allegations are not substantiated or cannot be proven, the petition will be dismissed.

#### Disposition/Outcome

The purpose of the dispositional phase is to determine an appropriate course of action for the child while taking into consideration his or her circumstances. The disposition occurs when an attempt is made to meet the child's social and rehabilitative needs through an appropriate course of treatment or action.

The Juvenile Court Referral Process Chart on the next page is a graphic depiction of the referral process and shows how many referrals were disposed state-wide in 2010.



#### Other Dependency Special **Court Action** Delinguent Status Parentage Other and Neglect Proceedings Violations 65,293 22,013 13,410 329 37,109 23,545 12,772 Parents, Victims, School, Law Enforcement Relatives, State Dept, etc. 111,574 62,897 Pretrial Diversion, Transfer to Court Adult Court Hearing Informal Adjustment Actions 31,727 713 174,471 Charges Cleared By **Transfer to Adult Court** 123 **Special Proceeding** 31,234 **Formal Adjudications** 60,125 **Review Concluded** 6,765 **Case Held Open** 33,966 Other 9,818 Juvenile Court System **Outcomes / Dispositions** 264,318 Special Formal General Other Proceedings 16,759 45,936 146,403 55,220

### **The Juvenile Court Referral Process**



#### The Court Data Collection Process

All 98 Tennessee juvenile courts reported data to the TCJFCJ in 2010. The courts used either JIF98, a data collection software program provided by the TCJFCJ, or other data collection software that they obtained for their court. Those courts using other data collection software are required to adhere to the data validation standards developed by the AOC staff to insure data accuracy. The courts submit their data on computer readable media, or as electronic mail attachments. Tennessee juvenile courts have reported data to the TCJFCJ for the past 17 years.

#### Data Collected

The basic data collected in this process falls within the following categories:

- Child Information
  - Demographics
  - o **Detentions**
- Referral Information
  - o Reasons
  - o Sources
  - o Intake Actions
  - Actions Executed By
- Case Outcome/Dispositional Information
  - o Formal adjudicatory actions
  - Informal actions
- Individual Court Information
- Trends



#### **Units of Count**

The statistical reports contained in this document are broken down into the following:

#### Number of Children

Counting children is accomplished by using the unique identification number that the court assigns to each child. This identification method insures that each child will be counted only once for statistical purposes.

#### Number of Cases

Each child may have one (1) or more cases. A case is defined as: "All referral reasons/charges reported to the court (via complaint, petition, motion, etc.) on a given day for a given child". This means that one case on an individual child may contain up to five referral reasons. The top five (5) referral reasons or charges on one referral date in each case are collected for statistical purposes.

#### Number of Referrals

A referral is defined as a complaint, offense, or reason that the juvenile court is involved with the child. Each case or referral has at least one (1) or more dispositions or outcomes, so the number of dispositions or outcomes may exceed the number of referrals.

#### Number of Dispositions/Outcomes

The disposition or outcome is the definitive action taken, or treatment plan decided, regarding a particular case. The disposition date, which is the date that the case is disposed, is used to determine when the case will be counted and reported for statistical purposes.



#### **Tennessee Regional and Metropolitan Area Maps**

Tennessee Regional and Metropolitan Area Map

Tennessee is divided into eight (8) major regions and four (4) metropolitan areas. The Regions are shown on the map below.



**East Region:** (Counties) Anderson, Blount, Campbell, Claiborne, Cocke, Grainger, Hamblen, Jefferson, Loudon, Monroe, Morgan, Roane, Scott, Sevier and Union

**Mid-Cumberland Region: (Counties)** Cheatham, Dickson, Houston, Humphreys, Montgomery, Robertson, Rutherford, Stewart, Sumner, Trousdale, Williamson and Wilson

**Northeast Region: (Counties)** Bristol City, Carter, Greene, Hancock, Hawkins, Johnson, Johnson City, Sullivan Division 1, Sullivan Division 2, Unicoi and Washington

**Northwest Region: (Counties)** Benton, Carroll, Crockett, Dyer, Gibson, Henry, Lake, Obion and Weakley

**South Central Region: (Counties)** Bedford, Coffee, Franklin, Giles, Hickman, Lawrence, Lewis, Lincoln, Marshall, Maury, Moore, Perry and Wayne

**Southeast Region: (Counties)** Bledsoe, Bradley, Grundy, McMinn, Marion, Meigs, Polk, Rhea and Sequatchie

**Southwest Region: (Counties)** Chester, Decatur, Fayette, Hardeman, Hardin, Haywood, Henderson, Lauderdale, McNairy, Madison and Tipton

**Upper Cumberland Region: (Counties)** Cannon, Clay, Cumberland, DeKalb, Fentress, Jackson, Macon, Overton, Pickett, Putnam, Smith, Van Buren, Warren and White

Davidson County/Nashville

Shelby County/Memphis

Hamilton County/Chattanooga

Knox County/Knoxville

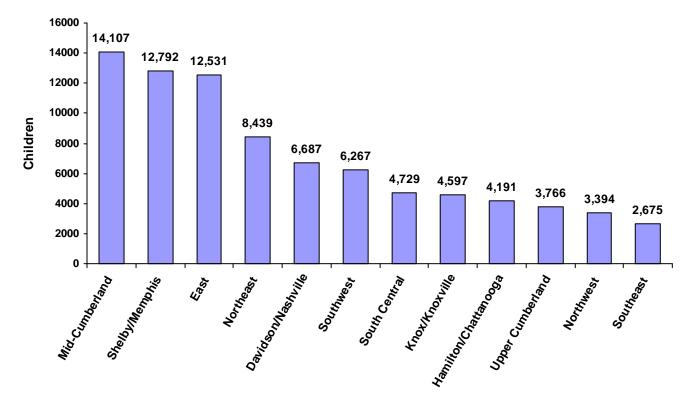
# Children Information



#### **Children Referred to Juvenile Court**

(by Geographical Region and Major Metropolitan Area)

	White Male	African American Male	Other Race Male	White Female	African American Female	Other Race Female	Unknown Race or Sex	Total	% of All Children Referred
Davidson/Nashville	944	2,153	139	722	1,523	101	1,105	6,687	7.94%
East	6,569	2,133	144	4,980	195	120	234	12,531	14.89%
Hamilton/Chattanooga	1,107	1,216	37	828	917	35	51	4,191	4.98%
Knox/Knoxville	1,705	489	83	1,314	379	76	551	4,597	5.46%
Mid-Cumberland	6,382	1,514	317	3,814	833	217	1,030	14,107	16.76%
Northeast	4,261	206	91	3,014	138	95	634	8,439	10.03%
Northwest	1,364	552	55	896	396	42	89	3,394	4.03%
Shelby/Memphis	1,241	6,430	105	839	4,063	100	14	12,792	15.20%
South Central	2,415	294	76	1,562	209	51	122	4,729	5.62%
Southeast	1,496	105	51	897	50	36	40	2,675	3.18%
Southwest	1,760	1,665	80	1,114	1,262	61	325	6,267	7.45%
Upper Cumberland	2,207	53	40	1,345	33	22	66	3,766	4.47%
Totals	31,451	14,966	1,218	21,325	9,998	956	4,261	84,175	



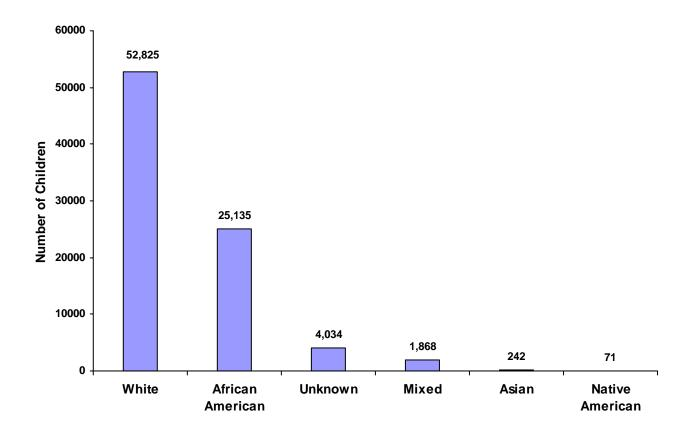
**Region / Metropolitan Area** 



#### **Children Referred to Juvenile Court**

(by Race)

Race	Male	Female	Unknown	Total	Percent
White	31,451	21,325	49	52,825	62.76%
African American	14,966	9,998	171	25,135	29.86%
Native American	33	38	0	71	0.08%
Asian	149	90	3	242	0.29%
Mixed	1,036	828	4	1,868	2.22%
Unknown	2,126	1,540	368	4,034	4.79%
Total	49,761	33,819	595	84,175	100.00%

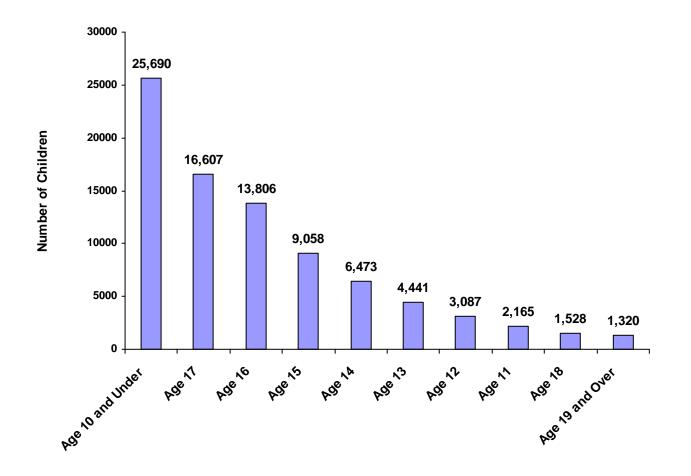




#### Children Referred to Juvenile Court

(by Age)

	White Male	African American	Other Race	White Female	African American Female	Other Race	Unknown Race or Sex	Total	% of All Children
Age 10 and Under	8,008	3,796	499	7,103	3,265	464	2,555	25,690	30.52%
Age 11	733	428	26	520	311	27	120	2,165	2.57%
Age 12	1,044	651	43	721	453	31	144	3,087	3.67%
Age 13	1,500	956	62	1,058	676	50	139	4,441	5.28%
Age 14	2,402	1,424	86	1,455	873	61	172	6,473	7.69%
Age 15	3,429	1,852	102	2,187	1,166	82	240	9,058	10.76%
Age 16	5,753	2,495	178	3,491	1,465	100	324	13,806	16.40%
Age 17	7,382	2,813	189	4,186	1,532	124	381	16,607	19.73%
Age 18	717	281	19	326	129	10	46	1,528	1.82%
Age 19 and Over	483	270	14	278	128	7	140	1,320	1.57%
Total	31,451	14,966	1,218	21,325	9,998	956	4,261	84,175	





#### **Hispanic Origin**

All racial categories may contain juveniles who are considered to be of Hispanic origin or ethnicity. Please note that some court case management systems classify Hispanic origin as a race while others treat Hispanic origin as an ethnicity and categorize these juveniles as white. Some courts do not report this data at all which means the data reported by the Administrative Office of the Courts for Hispanic ethnicity or Hispanic origin is potentially underreported in Tennessee.

The National Center for Juvenile Justice (NCJJ) defines Hispanic origin and how it should be reported. The Standards for Maintaining, Collecting, and Presenting Federal Data on Race and Ethnicity (excerpt from the Federal Register on October 30, 1997) defines Hispanic origin as follows: A person of Cuban, Mexican, Puerto Rican, South or Central American, or other Spanish culture or origin, regardless of race. The term, "Spanish Origin" can be used in addition to "Hispanic" or "Latino".

Race	Male	Female	Unknown	Total	% of All Children
White	713	427	4	1,144	1.36%
African American	40	36	1	77	0.09%
Native American	3	7	0	10	0.01%
Asian	5	3	0	8	0.01%
Mixed	174	132	0	306	0.36%
Unknown	266	124	1	391	0.46%
Total	1,201	729	6	1,936	2.30%

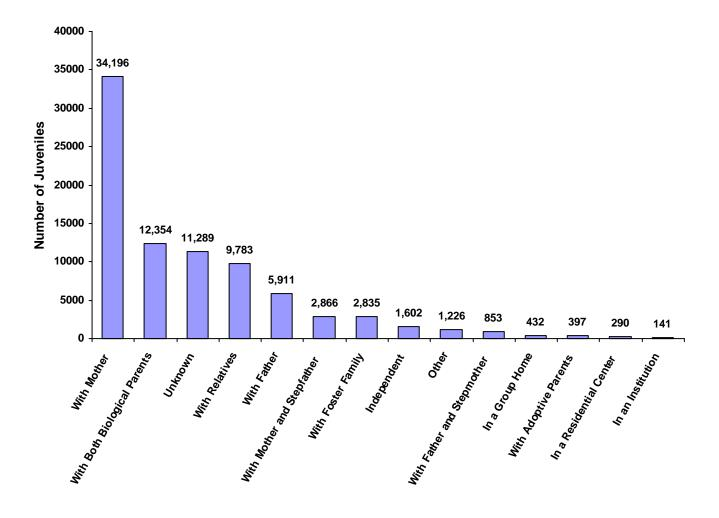
#### Children of Hispanic Origin Referred to Juvenile Court (by Race)



% of All

	White Male	African American Male	Other Race Male	White Female	African American Female	Other Race Female	Unknown Race or Sex	Total	% of All Children Referred
With Both Biological Parents	6,837	914	130	3,608	483	91	291	12,354	14.68%
With Father and Stepmother	436	103	9	232	51	8	14	853	1.01%
With Mother and Stepfather	1,346	376	49	835	197	30	33	2,866	3.40%
With Mother	10,398	8,260	476	7,596	5,539	354	1,573	34,196	40.62%
With Father	2,837	765	82	1,643	383	55	146	5,911	7.02%
With Relatives	3,302	1,728	149	2,801	1,394	132	277	9,783	11.62%
With Adoptive Parents	197	30	12	121	18	8	11	397	0.47%
With Foster Family	1,078	247	77	1,056	221	83	73	2,835	3.37%
In a Group Home	186	94	7	90	41	8	6	432	0.51%
In a Residential Center	160	57	2	39	25	0	7	290	0.34%
In an Institution	55	41	2	17	18	2	6	141	0.17%
Independent	699	296	5	330	116	6	150	1,602	1.90%
Unknown	3,559	1,823	190	2,642	1,312	153	1,610	11,289	13.41%
Other	361	232	28	315	200	26	64	1,226	1.46%
Totals	31,451	14,966	1,218	21,325	9,998	956	4,261	84,175	

#### Living Arrangement of Child at Time of Referral





	White Male	African American Male	Other Race Male	White Female	African American Female	Other Race Female	Unknown Race or Sex	Total	% of All Children Referred
Too Young for School	2,528	679	156	2,291	685	172	509	7,020	8.34%
Preschool	188	152	11	177	170	14	5	717	0.85%
Kindergarten	419	187	35	439	199	25	33	1,337	1.59%
1st Grade	403	199	17	424	164	20	45	1,272	1.51%
2nd Grade	376	224	23	341	175	23	28	1,190	1.41%
3rd Grade	437	246	18	376	158	19	23	1,277	1.52%
4th Grade	482	259	22	351	172	20	35	1,341	1.59%
5th Grade	642	443	30	441	305	15	35	1,911	2.27%
6th Grade	949	725	36	582	452	30	58	2,832	3.36%
7th Grade	1,516	1,030	57	925	662	39	69	4,298	5.11%
8th Grade	2,590	1,758	87	1,503	961	53	152	7,104	8.44%
9th Grade	3,499	2,098	110	2,010	1,130	74	158	9,079	10.79%
10th Grade	4,210	1,760	133	2,464	1,029	74	130	9,800	11.64%
11th Grade	3,559	1,004	83	2,150	710	62	91	7,659	9.10%
12th Grade	890	271	13	578	157	17	53	1,979	2.35%
Non-Graded Special Ed	10	1	0	3	0	0	0	14	0.02%
GED	130	26	4	62	12	3	3	240	0.29%
Graduated	234	71	9	194	63	2	6	579	0.69%
Never Attended School	633	476	42	544	436	39	222	2,392	2.84%
Unknown	7,496	3,327	328	5,183	2,344	254	2,592	21,524	25.57%
Other	260	30	4	287	14	1	14	610	0.72%
Totals	31,451	14,966	1,218	21,325	9,998	956	4,261	84,175	

#### **Children Enrolled in School**

	Children	% of All Children
Enrolled	57,417	68.21%
Not Enrolled	12,353	14.68%
Unknown	14,405	17.11%
	84,175	

#### **Children Enrolled in Special Education**

	Children	% of All Children
Enrolled	3,221	3.83%
Not Enrolled	55,837	66.33%
Unknown	25,117	29.84%
	84,175	



	White Male	African American Male	Other Race Male	White Female	African American Female	Other Race Female	Unknown Race or Sex	Total	% of Total Children
Deep Not Apply	07.060	11.025	1.069	10 007	7 071	074	4.024	74 4 20	94 500/
Does Not Apply Juvenile Detention Facility	27,263 2.276	11,025 3.003	1,068 99	18,897 1.048	7,971 1.344	871 52	4,034 98	71,129 7.920	84.50% 9.41%
Unknown	2,270	3,003 856	99 32	598	652	52 24	90 46	2.975	3.53%
Non-Secure Placement	1,030	72	17	706	31	8	59	1,923	2.28%
Other	78	6	1	42	0	0	3	130	0.15%
Psychiatric Hospital	25	3	1	30	0	1	21	81	0.10%
Jail - No Separation	8	1	0	2	0	0	0	11	0.01%
Jail - Complete Separation	4	0	0	1	0	0	0	5	0.01%
Jail - Partial Separation	0	0	0	1	0	0	0	1	0.00%
Totals	31,451	14,966	1,218	21,325	9,998	956	4,261	84,175	

#### Detention Statistics at Time of Referral (by Child)

#### Detention Statistics at Time of Referral (by Case)

	Cases	% of Total Cases
Does Not Apply	128,080	84.69%
Juvenile Detention Facility	14,663	9.70%
Unknown	5,114	3.38%
Non-Secure Placement	3,027	2.00%
Other	225	0.15%
Psychiatric Hospital	88	0.06%
Jail - No Separation	22	0.02%
Jail - Complete Separation	10	0.01%
Jail - Partial Separation	4	0.00%
	151,233	100.00%

Detention Statistics above are reported separately by Child and by Case. One child may have multiple cases.

Does Not Apply: Refers to cases not eligible for detention due to the type of Referral or the decision not to detain.



	White Male	African American Male	Other Race Male	White Female	African American Female	Other Race Female	Unknown Race or Sex	Total	% of Total Children
Does Not Apply	27,694	12,866	1,096	19,300	9,176	893	4,063	75,088	89.20%
Returned to Prior Living Arr	2,778	1,223	85	1,558	475	40	141	6,300	7.48%
Juvenile Detention Facility	386	531	24	125	138	11	16	1,231	1.46%
Unknown	407	311	7	246	202	8	33	1,214	1.44%
Foster Family Home	68	6	2	47	1	2	0	126	0.15%
Other	64	15	0	30	2	0	5	116	0.14%
Shelter / Group Home	38	11	2	16	4	1	2	74	0.09%
Jail	8	2	2	1	0	0	0	13	0.02%
Psychiatric Hospital	8	1	0	2	0	1	1	13	0.02%
Totals	31,451	14,966	1,218	21,325	9,998	956	4,261	84,175	

### Placement after Secure Detention Hearing

(by Child)

#### Placement after Secure Detention Hearing (by Case)

	Cases	% of Total Cases
Does Not Apply	134,091	88.67%
Returned to Prior Living Arrangement	11,226	7.42%
Juvenile Detention Facility	2,960	1.96%
Unknown	2,055	1.36%
Foster Family Home	322	0.21%
Other	266	0.18%
Shelter / Group Home	244	0.16%
Psychiatric Hospital	40	0.03%
Jail	29	0.02%
	151,233	100.00%

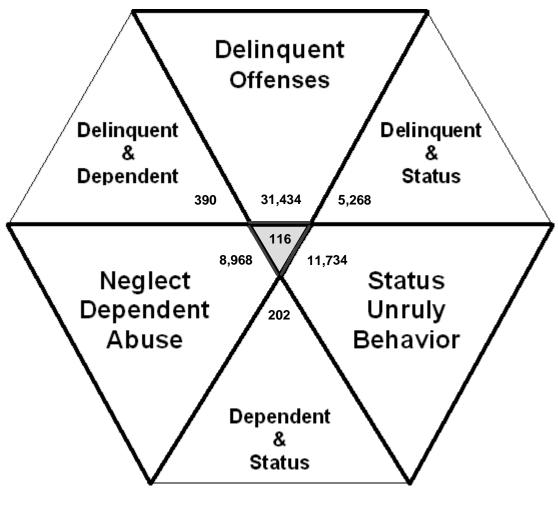
Detention Statistics above are reported separately by Child and by Case. One child may have multiple cases.

Does Not Apply: Refers to cases not eligible for detention due to the type of Referral or the decision not to detain.



#### Children with Delinquent, Neglect/Dependent/Abuse, Status/Unruly Referrals

Children can have referrals in multiple categories. The drawing below shows that in the year 2010 there were 31,434 children with referrals to juvenile courts in Tennessee with only delinquent offenses, 11,734 for those with only status/unruly behavior, and 8,968 for children with neglect, dependent or abuse referrals during the calendar year. There were 5,268 children that had a delinquent AND a status/unruly referral. There were 390 children with both delinquent behavior AND a neglect, dependent or abuse referral. There were 202 children that had both a status/unruly referral AND a neglect, dependent or abuse referral. And finally, there were 116 children with all three referral types of delinquent AND status/unruly AND neglect, dependent or abuse.



Total number of individual children with a referral in any of the categories listed above of Delinquent, Status/Unruly, and Neglect/Dependent/Abuse equals 58,112 Each child is counted only once in this chart

Total number of individual children for ALL referrals disposed by juvenile courts in 2010 equals 84,175



#### **Children\* with Delinquent Referrals**

(by Sex)

	White	African American	Native American	Asian	Mixed Race	Unknown Race	Total
Male	15,273	8,294	16	86	376	495	24,540
Female	7,818	4,319	11	40	239	201	12,628
Unknown Sex	9	11	0	0	0	41	61
Totals	23,100	12,624	27	126	615	737	37,229

#### Children\* with Status/Unruly Referrals

(by Sex)

	White	African American	Native American	Asian	Mixed Race	Unknown Race	Total
Male	7,353	2,852	6	39	171	252	10,673
Female	4,781	1,555	9	26	105	163	6,639
Unknown Sex	5	2	0	3	0	15	25
Totals	12,139	4,409	15	68	276	430	17,337

# Children\* with Dependency/Neglect/Abuse Referrals

(by Sex)

	White	African American	Native American	Asian	Mixed Race	Unknown Race	Total
Male	3,131	1,206	5	3	194	249	4,788
Female	3,191	1,180	4	8	176	238	4,797
Unknown Sex	17	6	0	0	1	67	91
Totals	6,339	2,392	9	11	371	554	9,676

\* A child may be counted in more than one category



#### Children Referred for Unlawful Carrying/Possession of a Weapon

(by Age)

	White Male	African American Male	Other Race Male	White Female	African American Female	Other Race Female	Unknown Race or Sex	Total	% of Total
Age 8	0	1	0	0	0	0	0	1	0.17%
Age 9	2	2	0	0	0	0	0	4	0.67%
Age 10	0	2	0	0	0	0	0	2	0.34%
Age 11	2	4	0	0	0	0	0	6	1.01%
Age 12	2	4	1	0	1	0	0	8	1.35%
Age 13	10	10	0	0	1	0	0	21	3.54%
Age 14	11	17	1	0	3	0	0	32	5.40%
Age 15	26	65	2	3	3	0	3	102	17.20%
Age 16	47	103	4	4	9	0	7	174	29.34%
Age 17	59	152	3	4	9	1	8	236	39.80%
Age 18	1	4	0	0	0	0	0	5	0.84%
Age 19 and Over	0	1	0	0	0	0	1	2	0.34%
Totals	160	365	11	11	26	1	19	593	

#### Children Referred for Carrying Weapons on School Property (by Age)

		White Male	African American Male	Other Race Male	White Female	African American Female	Other Race Female	Unknown Race or Sex	Total	% of Total
Age 7		0	0	0	0	1	0	0	1	0.22%
Age 8		0	3	0	0	1	0	0	4	0.89%
Age 9		2	7	0	0	0	0	0	9	2.01%
Age 10		5	12	1	0	1	0	1	20	4.47%
Age 11		4	11	0	0	3	0	0	18	4.03%
Age 12		9	14	0	2	8	1	0	34	7.61%
Age 13		15	12	0	3	9	0	1	40	8.95%
Age 14		26	18	1	3	11	0	0	59	13.20%
Age 15		41	22	0	5	21	1	1	91	20.36%
Age 16		38	23	0	4	15	0	0	80	17.90%
Age 17		29	29	1	4	25	1	0	89	19.91%
Age 18		2	0	0	0	0	0	0	2	0.45%
	Totals	171	151	3	21	95	3	3	447	

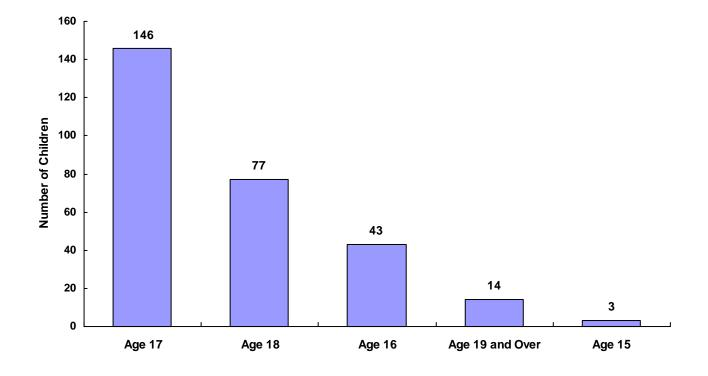
Total Children Referred with Weapon Charges = 1,023



Children Transferred to Adult Court

(by Age)

	White Male	African American Male	Other Race Male	White Female	African American Female	Other Race Female	Unknown Race or Sex	Total	% of All Children Referred
Age 15	1	2	0	0	0	0	0	3	1.06%
Age 16	0	40	0	1	2	0	0	43	15.19%
Age 17	24	113	3	2	2	1	1	146	51.59%
Age 18	36	39	1	1	0	0	0	77	27.21%
Age 19 and Over	8	3	0	1	0	0	2	14	4.95%
Totals	69	197	4	5	4	1	3	283	



\* Age calculated at time of case disposition



# Referral Information



#### **Delinquent Referrals**

(by Sex)

	White	African American	Native American	Asian	Mixed Race	Unknown Race	Total
Male	27,306	17,374	29	134	751	970	46,564
Female	11,318	6,519	19	64	375	333	18,628
Unknown Sex	13	13	0	0	0	75	101
Totals	38,637	23,906	48	198	1,126	1,378	65,293

#### Status/Unruly Referrals (by Sex)

	White	African American	Native American	Asian	Mixed Race	Unknown Race	Total
Male	9,415	3,695	9	46	221	319	13,705
Female	6,038	1,859	13	35	141	196	8,282
Unknown Sex	5	2	0	3	0	16	26
Totals	15,458	5,556	22	84	362	531	22,013

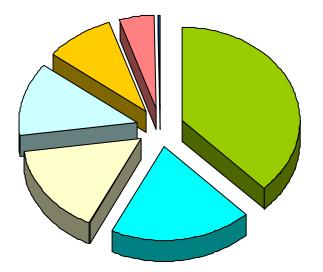
## Dependency/Neglect/Abuse Referrals

(by Sex)

	White	African American	Native American	Asian	Mixed Race	Unknown Race	Total
Male	4,659	1,333	12	3	267	338	6,612
Female	4,762	1,332	13	11	249	306	6,673
Unknown Sex	26	9	0	0	1	89	125
Totals	9,447	2,674	25	14	517	733	13,410



## **Referrals for Status/Unruly Offenses**



- Truancy
- Unruly Behavior
- Possession of Tobacco Products
- Violation of Curfew
- In-State Runaway
- Violation of a Valid Court Order
- Out-of-State Runaway

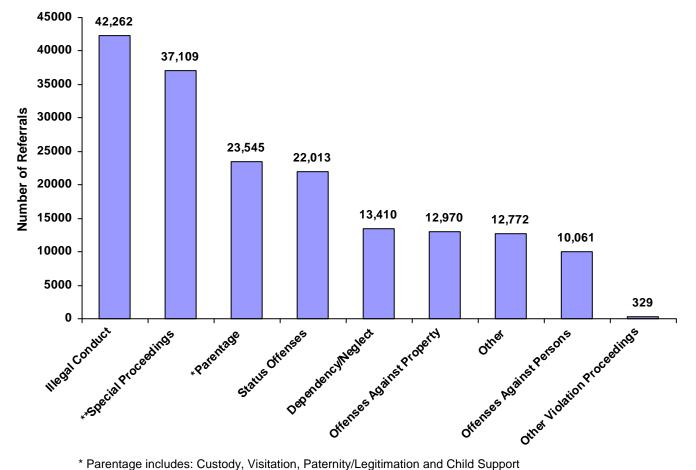
Referral Reason	Count	Percent
Truancy	8,327	37.83%
Unruly Behavior	4,258	19.34%
Possession of Tobacco Products	3,416	15.52%
Violation of Curfew	2,811	12.77%
In-State Runaway	2,092	9.50%
Violation of a Valid Court Order	1,067	4.85%
Out-of-State Runaway	42	0.19%
Total	22,013	



Referrals

(by Type)

	White			African American	Other Race	White	African American	Other Race	Unknown Race or	Total	% of Total
	Male	Male	Male	Female	Female	Female	Sex		Referrals		
Delinquent											
Offenses Against Persons	3,264	3,570	135	1,279	1,644	48	121	10,061	5.77%		
Offenses Against Property	5,153	3,966	215	1,936	1,434	100	166	12,970	7.43%		
Illegal Conduct	18,889	9,838	564	8,103	3,441	310	1,117	42,262	24.22%		
Status Offenses	9,415	3,695	276	6,038	1,859	189	541	22,013	12.62%		
Dependency/Neglect	4,659	1,333	282	4,762	1,332	273	769	13,410	7.69%		
Other Violation Proceedings	154	16	9	133	8	5	4	329	0.19%		
Parentage*	7,321	3,586	385	6,291	2,998	340	2,624	23,545	13.50%		
Special Proceedings**	14,272	6,871	568	9,144	4,392	557	1,305	37,109	21.27%		
Other	4,312	2,366	272	2,964	1,443	237	1,178	12,772	7.32%		
Totals	67,439	35,241	2,706	40,650	18,551	2,059	7,825	174,471			



\* Parentage includes: Custody, Visitation, Paternity/Legitimation and Child Support \*\*Special Proceedings include: Judicial Review, Administrative Review, Foster Care Review, Request for Medical Treatment and Consent to Marry

A Status offense is an offense committed by a child that if committed by an adult, would not be considered an offense or unlawful act. An example of this is smoking when not legally an adult.



#### **Referral Reasons**

(by Type)

	White Male	African American Male	Other Race Male	White Female	African American Female	Other Race Female	Unknown Race or Sex	Total
<u>Delinquent</u>								
<u>Offenses Against Persons</u>								
Assault	2,176	2,152	93	1,119	1,456	41	73	7,110
Aggravated Assault	351	412	15	66	142	4	18	1,008
Aggravated Robbery	40	378	2	4	4	0	11	439
Reckless Endangerment	182	90	1	23	4	1	6	30
Other Sexual Offenses	145	104	4	25	17	0	5	30
Rape of a Child	119	98	6	4	4	1	0	23
Robbery	32	164	1	3	7	0	0	207
Aggravated Sexual Battery	98	50	7	3	2	0	3	16
Rape	47	27	0	0	0	0	0	7
Attempted Crime Against a Person	17	38	5	1	1	0	1	6
Esp. Aggravated Robbery	8	18	1	4	2	1	1	3
1st Degree Murder	6	13	0	1	2	0	0	2
Aggravated Kidnapping	7	12	0	1	1	0	1	2
Sexual Abuse of a Child	6	0	0	10	0	0	0	1
Aggravated Child Abuse / Neglect	8	0	0	4	1	0	0	1
Criminal Homicide	6	4	0	1	0	0	1	1
Esp. Aggravated Kidnapping	3	7	0	2	0	0	0	1
Vehicular Homicide	6	0	0	5	0	0	0	1
Aggravated Rape	4	3	0	0	0	0	1	
Aggravated Vehicular Homicide	1	0	0	2	1	0	0	
2nd Degree Murder	1	0	0	1	0	0	0	
Voluntary Manslaughter	1	0	0	0	0	0	0	
Totals	3,264	3,570	135	1,279	1,644	48	121	10,06
Offenses Against Property				, -				
Theft of Property	2,257	1,879	96	1,528	1,141	75	81	7,05
Vandalism	1,548	748	56	230	218	13	37	2,85
Aggravated Burglary	364	875	26	35	22	0	25	1,34
Burglary	745	334	31	57	12	2	14	1,19
Unauthorized Use of a Vehicle	85	58	2	31	14	6	1	19
Arson	59	21	3	10	4	1	0	9
Illegal Poss/Use of Credit/Debit Cards	40	11	0	15	10	0	4	8
Forgery	22	23	0	21	5	3	0	7
Aggravated Arson	16	8	1	1	8	0	4	3
Cruelty to Animals	15	9	0	3	0	0	0	2
Worthless Checks	2	0	0	5	0	0	0	_
Totals	5,153	3,966	215	1,936	1,434	100	166	12,97



#### **Referral Reasons**

(by Type)

	White Male	African American Male	Other Race Male	White Female	African American Female	Other Race Female	Unknown Race or Sex	Tota
Delinquent								
Illegal Conduct								
Traffic	7,526	1,558	142	3,703	581	90	422	14,02
Disorderly Conduct	1,072	2,194	48	504	1,438	37	65	5,35
Violation of Probation	2,394	1,028	94	762	274	42	82	4,67
Contempt of Court	1,338	446	71	1,045	326	66	247	3,53
Possession of Controlled Substances	1,518	963	53	458	89	13	65	3,15
Possession/Consumption of Alcohol	1,188	135	31	614	28	18	35	2,04
Criminal Trespass	486	875	20	104	170	7	37	1,69
Other Drug Offenses	1,148	165	33	270	27	9	30	1,68
Evading Arrest	224	458	16	40	42	1	14	79
Resist Stop/Frisk/Halt/Arrest/Search	190	328	8	68	97	3	10	70
Unlawful Carrying / Poss of a Weapon	188	397	11	11	28	1	23	65
Public Intoxication	293	137	9	80	11	1	9	54
Carrying Weapons on School Property	191	159	3	24	97	3	3	48
Sale of Controlled Substances	128	177	4	55	12	2	2	38
Violation of Aftercare	165	117	5	37	32	1	5	36
Harassment	138	34	3	95 27	46	7	3	32
Failure to Appear	83 66	99 68	4	49	64 20	0	27 16	30
Criminal Impersonation	58	116	3 1	49 25	20 16	2 0	3	22 21
Escape Criminal Attempt	50	137	1	20	8	1	0	20
Driving Under Influence (DUI)	139	7	2	28	4	2	6	18
Filing a False Police Report	70	21	1	67	14	2	8	18
Local Ordinances	88	38	1	24	1	2	3	15
Gambling	2	128	0	2	1	0	0	13
Violation of Wildlife Regulations	108	2	0	4	0	0	2	11
Aggravated Criminal Trespass	38	51	0	4	15	0	0	10
Totals	18,889	9,838	564	8,103	3,441	310	1,117	42,26
Delinquent Totals	27,306	17,374	914	11,318	6,519	458	1,404	65,29
Delinquent Totals	27,306	17,374	914	11,318	6,519	458	1,404	6
Truancy	3,193	1,256	89	2,720	742	71	256	8,3
Unruly Behavior	1,789	667	80	1,258	340	36	88	4,2
Possession of Tobacco Products	2,375	315	38	578	48	11	51	3,4
Violation of Curfew	893	978	38	432	378	21	71	2,81
In-State Runaway	656	338	21	717	286	31	43	2,09
Violation of a Valid Court Order	499	140	10	309	61	16	32	1,06
Out-of-State Runaway	10	1	0	24	4	3	0	4
Totals	9,415	3,695	276	6,038	1,859	189	541	22,01



#### **Referral Reasons**

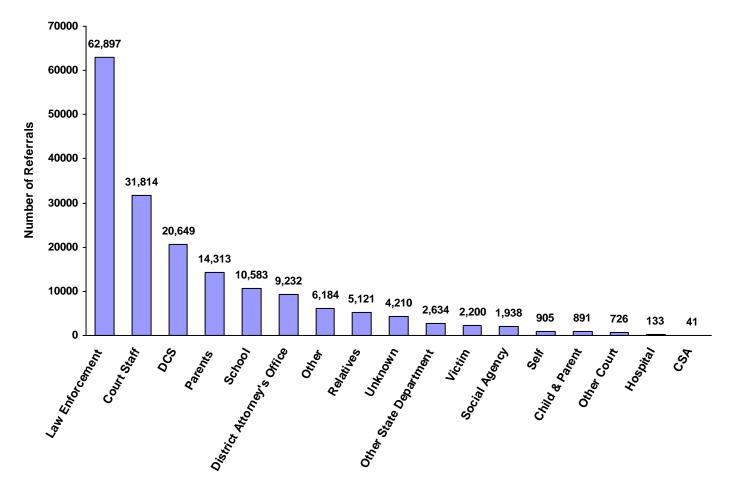
(by Type)

	White Male	African American Male	Other Race Male	White Female	African American Female	Other Race Female	Unknown Race or Sex	Tota
Dependency and Neglect								
Dependency / Neglect	4,389	1,298	254	4,470	1,295	251	686	12,64
Termination of Parental Rights	244	30	28	253	37	22	82	69
Physically Abused Child	24	4	0	21	0	0	1	5
Sexually Abused Child	2	1	0	18	0	0	0	2
Totals	4,659	1,333	282	4,762	1,332	273	769	13,41
Other Court Action Violations								
Violation of Pretrial Diversion	124	9	7	84	7	4	4	23
Violation of Informal Adjustment	30	7	2	49	1	1	0	9
Totals	154	16	9	133	8	5	4	32
Special Proceedings Parentage								
Child Support	3,587	2,054	166	2,872	1,605	126	1,776	12,18
Custody	2,629	850	150	2,498	815	162	483	7,58
Paternity / Legitimation	549	357	26	402	295	24	235	1,88
Visitation	556	325	43	519	283	28	130	1,88
Totals	7,321	3,586	385	6,291	2,998	340	2,624	23,54
<u>Other</u>								
Judicial Review	9,575	1,534	379	5,643	677	350	1,006	19,16
Administrative Review	3,349	5,157	128	2,411	3,599	147	122	14,91
Foster Care Review	1,235	169	61	1,040	111	59	150	2,82
Request for Medical Treatment	112	11	0	49	5	1	27	20
Consent to Marry	1	0	0	1	0	0	0	
Totals	14,272	6,871	568	9,144	4,392	557	1,305	37,10
Special Proceedings Totals	21,593	10,457	953	15,435	7,390	897	3,929	60,65
All Other Referrals								
Other	4,312	2,366	272	2,964	1,443	237	1,178	12,77
					4 4 4 9	007	4 4 7 0	40 77
Totals	4,312	2,366	272	2,964	1,443	237	1,178	12,77



	White Male	African American Male	Other Race Male	White Female	African American Female	Other Race Female	Unknown Race or Sex	Total	% of Total Referrals
Law Enforcement	25,755	18,084	824	10,147	6,510	375	1,202	62,897	36.05%
Parents	4,375	2,667	239	3,914	2,342	216	560	14,313	8.20%
Relatives	1,908	475	113	1,868	478	91	188	5,121	2.94%
Self	503	51	11	275	29	10	26	905	0.52%
School	4,889	992	111	3,374	800	101	316	10,583	6.07%
CSA	25	1	0	13	2	0	0	41	0.02%
DCS	8,996	1,369	445	7,338	820	394	1,287	20,649	11.84%
Other State Department	1,294	79	38	995	28	20	180	2,634	1.51%
District Attorney's Office	2,849	1,686	90	1,745	1,007	93	1,762	9,232	5.29%
Court Staff	12,117	6,654	487	7,397	4,052	441	666	31,814	18.23%
Social Agency	511	477	41	363	487	27	32	1,938	1.11%
Other Court	314	98	9	251	36	2	16	726	0.42%
Victim	834	255	24	715	285	35	52	2,200	1.26%
Child & Parent	316	93	47	231	84	45	75	891	0.51%
Hospital	50	3	2	54	1	2	21	133	0.08%
Unknown	917	957	115	808	690	116	607	4,210	2.41%
Other	1,786	1,300	110	1,162	900	91	835	6,184	3.54%
Totals	67,439	35,241	2,706	40,650	18,551	2,059	7,825	174,471	

#### **Source of Referrals**





#### **Six Most Frequent Referral Reasons**

(by Source)

	White Male	African American Male	Other Race Male	White Female	African American Female	Other Race Female	Unknown Race or Sex	Tota					
Law Enforcement													
1. Traffic	7,288	1,542	139	3,587	574	90	412	13,632					
2. Theft of Property	1,885	1,739	81	1,003	949	52	54	5,76					
3. Assault	1,560	1,932	74	792	1,313	30	54	5,75					
4. Disorderly Conduct	891	2,101	45	413	1,373	34	64	4,92					
5. Possession of Controlled Substances	1,377	944	50	393	89	12	64	2,92					
6. Violation of Curfew	839	968	32	406	370	21	69	2,70					
Parents													
1. Custody	961	429	65	953	381	63	126	2,97					
2. Dependency / Neglect	360	507	28	354	481	41	20	1,79					
3. Unruly Behavior	680	253	33	575	161	22	15	1,73					
4. Visitation	337	287	25	336	246	18	87	1,33					
5. Child Support	398	281	9	354	235	5	48	1,33					
6. Other	439	125	27	415	89	21	146	1,26					
<u>Relatives</u>													
1. Custody	1,035	312	52	1,008	333	54	91	2,88					
2. Dependency / Neglect	415	66	32	408	68	17	51	1,05					
3. Other	88	29	6	82	20	3	27	25					
4. Child Support	65	15	9	77	16	4	2	18					
5. Unruly Behavior	50	22	3	69	14	0	1	15					
6. Judicial Review	50	3	1	63	3	1	6	12					
<u>Self</u>													
1. Child Support	237	13	8	171	8	5	5	44					
2. Other	135	21	2	42	9	1	8	21					
3. Visitation	38	4	0	11	6	1	3	6					
4. Custody	32	2	0	14	3	2	3	5					
5. Judicial Review	13	6	0	13	0	0	6	3					
6. Paternity / Legitimation	15	1	0	9	0	1	0	2					
<u>School</u>													
1. Truancy	2,732	635	76	2,355	575	68	222	6,66					
2. Possession of Tobacco Products	989	57	9	256	21	2	13	1,34					
3. Other	104	13	3	188	34	6	29	37					
4. Unruly Behavior	202	60	7	81	23	2	2	37					
5. Disorderly Conduct	127	77	3	58	41	2	0	30					
6. Judicial Review	119	11	4	113	21	8	6	28					
Community Service Agencies													
1. Custody	6	0	0	6	0	0	0	1					
2. Dependency / Neglect	5	0	0	2	0	0	0						
3. Violation of Probation	3	0	0	0	2	0	0						
4. Child Support	3	0	0	1	0	0	0						
5. Administrative Review	1	0	0	2	0	0	0						
6. Aggravated Burglary	2	0	0	0	0	0	0						



Tennessee Council of Juvenile & Family Court Judges Administrative Office of the Courts

#### **Six Most Frequent Referral Reasons**

(by Source)

	White Male	African American Male	Other Race Male	White Female	African American Female	Other Race Female	Unknown Race or Sex	Total
Department of Children's Services								
1. Dependency / Neglect	3,272	311	158	3,327	345	164	524	8,101
2. Judicial Review	1,682	219	89	1,179	92	60	175	3,496
3. Foster Care Review	1,131	154	53	961	102	53	146	2,600
4. Other	701	105	40	542	67	36	129	1,620
5. Violation of Probation	705	165	6	169	34	6	6	1,09
6. Administrative Review	303	114	30	280	43	17	114	90 <sup>.</sup>
Other State Department								
1. Child Support	642	41	18	558	9	7	59	1,334
2. Contempt of Court	314	7	14	273	7	3	110	728
3. Violation of Probation	159	9	4	45	3	10	2	232
4. Other	49	1	0	41	0	0	6	97
5. Violation of a Valid Court Order	30	9	1	26	3	0	0	69
6. Paternity / Legitimation	17	1	0	11	1	0	0	30
District Attorney's Office								
1. Child Support	1,582	873	56	1,215	674	59	1,235	5,694
2. Judicial Review	666	430	4	90	48	7	386	1,631
3. Contempt of Court	357	237	18	301	175	19	74	1,181
4. Paternity / Legitimation	115	106	4	72	92	6	55	450
5. Other	66	24	1	35	10	2	4	142
6. Request for Medical Treatment	32	4	0	6	2	0	4	48
Court Staff								
1. Administrative Review	2,775	4,562	80	1,893	2,981	110	5	12,406
2. Judicial Review	6,221	664	268	3,775	461	263	316	11,968
<ol> <li>Violation of Probation</li> </ol>	1,116	744	54	410	221	22	43	2,610
4. Other	531	108	28	289	39	13	48	1,056
5. Contempt of Court	313	40	7	263	29	7	6	66
6. Violation of a Valid Court Order	243	88	5	160	40	8	20	564
Social Agency								
1. Dependency / Neglect	100	328	20	113	316	13	0	890
2. Other	82	45	3	57	49	5	6	247
3. Violation of Probation	123	20	12	49	5	0	22	231
4. Administrative Review	3	58	0	9	101	2	0	173
5. Foster Care Review	69	1	6	51	0	4	0	131
6. Child Support	49	0	0	27	1	0	0	77
Other Court						_		
1. Judicial Review	93	1	0	93	5	0	1	193
2. Other	38	25	6	29	15	2	10	125
3. Theft of Property	22	11	0	32	4	0	0	69
<ol> <li>Possession of Controlled Substances</li> </ol>	14	3	0	9	0	0	0	26
5. Administrative Review	7	1	0	15	0	0	0	23



Tennessee Council of Juvenile & Family Court Judges Administrative Office of the Courts

#### Six Most Frequent Referral Reasons

(by Source)

		African	Other		A fui e e u	Other	Unimerum	
	White Male	African American Male	Other Race Male	White Female	African American Female	Other Race Female	Unknown Race or Sex	Total
Victim								
1. Theft of Property	227	76	8	386	143	16	20	876
2. Assault	231	106	7	146	79	4	13	586
3. Vandalism	86	20	2	37	23	4	7	179
4. Harassment	60	5	-	46	21	5	1	139
5. Other	38	4	2	21	2	1	3	71
6. Criminal Trespass	46	3	1	10	1	0	0	61
Child & Parent								
1. Contempt of Court	115	28	14	68	40	24	3	292
2. Child Support	68	28	19	69	27	14	29	254
3. Paternity / Legitimation	24	16	6	33	7	4	22	112
4. Other	36	6	1	14	3	1	7	68
5. Assault	21	1	1	10	3	1	1	38
6. Custody	10	6	0	9	1	0	3	29
Hospital								
1. Request for Medical Treatment	26	2	0	32	1	1	20	82
2. Paternity / Legitimation	16	0	2	20	0	1	1	40
3. Possession of Controlled Substances	2	0	0	0	0	0	0	2
4. Unruly Behavior	1	1	0	0	0	0	0	2
5. Assault	0	0	0	1	0	0	0	1
6. Child Support	0	0	0	1	0	0	0	1
<u>Unknown</u>								
1. Other	588	904	89	532	638	105	529	3,385
2. Child Support	196	35	14	178	26	5	31	485
3. Truancy	45	1	1	36	3	0	3	89
4. Judicial Review	30	0	0	22	2	0	3	57
5. Paternity / Legitimation	6	4	1	7	5	2	19	44
6. Visitation	5	6	5	10	8	2	8	44
<u>Other</u>								
1. Child Support	277	639	31	176	500	25	278	1,926
2. Other	500	131	32	388	85	29	198	1,363
3. Custody	138	49	11	141	55	13	106	513
4. Judicial Review	231	105	2	57	14	5	82	496
5. Paternity / Legitimation	78	154	2	43	133	1	58	469
6. Dependency / Neglect	91	27	11	105	24	7	39	304



#### Source of Referral

		White Male	African American Male	Other Race Male	White Female	African American Female	Other Race Female	Unknown Race or Sex	Total
<u>Delinquent</u>									
Law Enforcement		21,026	15,013	679	8,048	5,334	296	954	51,350
Court Staff		1,767	963	72	809	338	34	86	4,069
Victim		741	244	22	666	278	33	45	2,029
DCS		1,029	328	21	321	67	10	25	1,801
District Attorney's Office		371	242	18	306	178	19	75	1,209
School		577	147	8	236	68	4	6	1,046
Other State Department		513	25	19	321	14	13	113	1,018
Parents		449	124	20	206	106	15	26	946
Other		265	146	14	115	51	2	33	626
Child & Parent		156	33	18	93	45	25	5	375
Social Agency		162	32	12	69	14	0	25	314
Other Court		139	61	2	77	13	0	4	296
Relatives		63	10	6	35	8	7	5	134
Self		21	3	1	8	3	0	0	36
Unknown		18	3	2	7	0	0	2	32
CSA		6	0	0	0	2	0	0	8
Hospital		3	0	0	1	0	0	0	4
	Totals	27,306	17,374	914	11,318	6,519	458	1,404	65,293
Status/Unruly									
School		4,024	782	94	2,763	630	75	246	8,614
Law Enforcement		3,319	2,174	103	1,568	755	62	187	8,168
Parents		955	407	40	905	291	27	27	2,652
Court Staff		608	175	23	412	94	11	50	1,373
DCS		158	75	7	119	42	10	11	422
Relatives		98	35	3	112	22	3	3	276
Other		78	22	2	41	13	1	8	165
Unknown		60	2	2	42	4	0	3	113
Other State Department		45	10	1	36	3	0	1	96
Victim		27	3	0	16	2	0	1	49
Other Court		18	4	1	9	2	0	0	34
Social Agency		10	4	0	7	1	0	1	23
Child & Parent		7	0	0	3	0	0	3	13
Hospital		4	1	0	0	0	0	0	5
Self		2	0	0	3	0	0	0	Ę
CSA		1	1	0	1	0	0	0	3
		1	0	0	1	0	0	0	2
District Attorney's Office	Totals	9,415	3,695	276	6,038	1,859	189	541	22,013



#### Source of Referral

	White Male	African American Male	Other Race Male	White Female	African American Female	Other Race Female	Unknown Race or Sex	Total
Dependency and Neglect								
DCS	3,464	337	183	3,545	377	179	591	8,676
Parents	372	510	28	363	482	41	20	1,816
Relatives	438	66	33	430	71	19	51	1,108
Social Agency	103	329	20	120	316	13	0	901
Other	121	28	12	135	24	10	51	382
School	52	38	2	63	46	7	27	235
Court Staff	61	15	3	65	8	2	13	167
Law Enforcement	22	4	0	26	5	1	8	66
Unknown	8	1	1	20	1	0	5	18
Other Court	7	3	0	7	0	0	0	17
CSA	6	0	0	2	0	0	0	8
Victim	2	1	0	0	1	0	2	6
Other State Department	2	0	0	2	1	0	0	5
Child & Parent	0	0	0	2	0	0	0	2
Self	1	1	0	0	0	0	0	2
District Attorney's Office	0	0	0	0	0	0	1	1
Hospital	0	0	0	0	0	0	0	0
Totals	4,659	1,333						
Iotais	4,009	1,333	282	4,762	1,332	273	769	13,410
Other Court Action Violations								
Court Staff	69	15	3	83	3	2	3	178
DCS	61	0	0	27	4	2	0	94
District Attorney's Office	7	1	5	8	1	0	0	22
Self	8	0	0	3	0	0	1	12
Law Enforcement	6	0	1	4	0	0	0	11
Parents	1	0	0	5	0	0	0	6
Other Court	1	0	0	3	0	0	0	4
Victim	1	0	0	0	0	1	0	2
Child & Parent	0	0	0	0	0	0	0	0
CSA	0	0	0	0	0	0	0	0
Hospital	0	0	0	0	0	0	0	0
Other	0	0	0	0	0	0	0	0
Other State Department	0	0	0	0	0	0	0	0
Relatives	0	0	0	0	0	0	0	0
School	0	0	0	0	0	0	0	0
Social Agency	0	0	0	0	0	0	0	0
Unknown	0	0	0	0	0	0	0	0



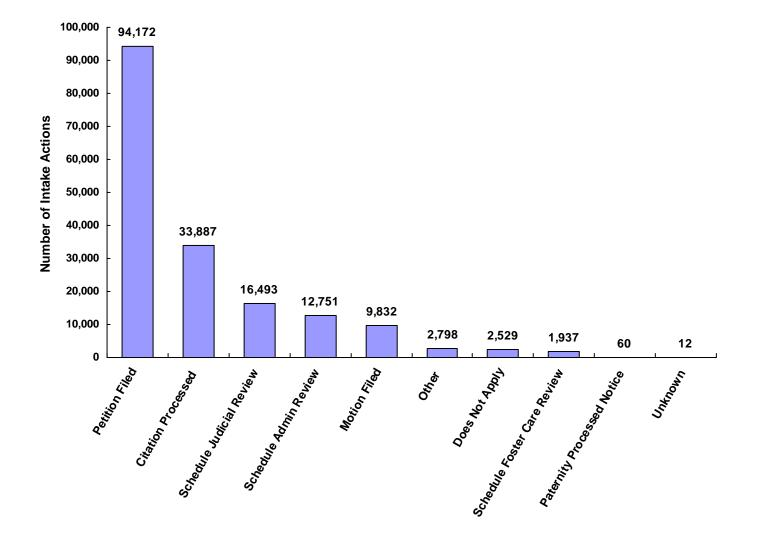
#### Source of Referral

Special Proceedings Court Staff DCS District Attorney's Office Parents Other Relatives Other State Department Law Enforcement Unknown Self Social Agency Child & Parent School Other Court Hospital Victim CSA <b>All Other Referrals</b> Unknown Law Enforcement DCS Other Parents Court Staff School Other Parents Court Staff School Other Parents Court Staff School Self District Attorney's Office Other Court Other State Department Citim Court Staff School Relatives Social Agency Self District Attorney's Office Other Court Other State Department Victim Child & Parent Court Staff School Relatives	1,2 6	83 04 59 22	5,378 524 1,419	358 194	5,739				
DCS District Attorney's Office Parents Other Relatives Other State Department Law Enforcement Unknown Self Social Agency Child & Parent School Other Court Hospital Victim CSA All Other Referrals Unknown Law Enforcement DCS Other Parents Court Staff School Relatives Social Agency Self District Attorney's Office Other Court Victim Citim	3,5 2,4 2,1 8 1,2 6	83 04 59 22	524 1,419		5 730				
District Attorney's Office Parents Other Relatives Other State Department Law Enforcement Unknown Self Social Agency Child & Parent School Other Court Hospital Victim CSA Itother Referrals Unknown Law Enforcement DCS Other Parents Court Staff School Relatives Social Agency Self District Attorney's Office Other Court Victim Ctim Child & Parent CisA	3,5 2,4 2,1 8 1,2 6	83 04 59 22	524 1,419		0,100	3,570	379	466	24,971
Parents Other Relatives Other State Department Law Enforcement Unknown Self Social Agency Child & Parent School Other Court Hospital Victim CSA <b>All Other Referrals</b> Unknown Law Enforcement DCS Other Parents Court Staff School Relatives Social Agency Self District Attorney's Office Other State Department Victim Cother State Department Victim	2,4 2,1 8 1,2 6	04 59 22			2,784	263	157	531	8,036
Other Relatives Other State Department Law Enforcement Unknown Self Social Agency Child & Parent School Other Court Hospital Victim CSA Tota All Other Referrals Unknown Law Enforcement DCS Other Parents Court Staff School Relatives Social Agency Self District Attorney's Office Other State Department Victim Child & Parent CSA	8 1,2 6	22		66	1,395	818	72	1,682	7,856
Relatives Other State Department Law Enforcement Unknown Self Social Agency Child & Parent School Other Court Hospital Victim CSA  All Other Referrals Unknown Law Enforcement DCS Other Parents Court Staff School Relatives Social Agency Self District Attorney's Office Other Court Victim Child & Parent Cother State Department Victim Child & Parent CSA	1,2 6		1,501	124	2,020	1,374	112	341	7,631
Other State Department Law Enforcement Unknown Self Social Agency Child & Parent School Other Court Hospital Victim CSA <b>All Other Referrals</b> Unknown Law Enforcement DCS Other Parents Court Staff School Relatives Social Agency Self District Attorney's Office Other State Department Victim	6		973	50	483	727	48	545	3,648
Law Enforcement Unknown Self Social Agency Child & Parent School Other Court Hospital Victim CSA  All Other Referrals Unknown Law Enforcement DCS Other Parents Court Staff School Relatives Social Agency Self District Attorney's Office Other State Department Victim Child & Parent CSA	6	21	335	65	1,209	357	59	102	3,348
Unknown Self Social Agency Child & Parent School Other Court Hospital Victim CSA Tota All Other Referrals Unknown Law Enforcement DCS Other Parents Court Staff School Relatives Social Agency Self District Attorney's Office Other Court Other State Department Victim Child & Parent CSA		85	43	18	595	10	7	60	1,418
Self Social Agency Child & Parent School Other Court Hospital Victim CSA <b>Tota</b> <b>All Other Referrals</b> Unknown Law Enforcement DCS Other Parents Court Staff School Relatives Social Agency Self District Attorney's Office Other Court Other State Department Victim	4	65	68	9	212	33	4	25	816
Social Agency Child & Parent School Other Court Hospital Victim CSA Tota All Other Referrals Unknown Law Enforcement DCS Other Parents Court Staff School Relatives Social Agency Self District Attorney's Office Other Court Other State Department Victim Child & Parent CSA	2	43	47	21	225	47	11	68	662
Child & Parent School Other Court Hospital Victim CSA Tota All Other Referrals Unknown Law Enforcement DCS Other Parents Court Staff School Relatives Social Agency Self District Attorney's Office Other Court Other State Department Victim Child & Parent CSA	3	36	26	8	219	17	9	17	632
School Other Court Hospital Victim CSA Tota All Other Referrals Unknown Law Enforcement DCS Other Parents Court Staff School Relatives Social Agency Self District Attorney's Office Other Court Other State Department Victim Child & Parent CSA		54	67	6	110	107	9	0	453
Other Court Hospital Victim CSA Tota All Other Referrals Unknown Law Enforcement DCS Other Parents Court Staff Sochool Relatives Social Agency Self District Attorney's Office Other Court Other State Department Victim Child & Parent CSA	1	17	54	28	119	36	19	60	433
Hospital Victim CSA Tota All Other Referrals Unknown Law Enforcement DCS Other Parents Court Staff School Relatives Social Agency Self District Attorney's Office Other Court Other State Department Victim Child & Parent CSA	1	32	12	4	124	22	9	8	311
Victim CSA Tota All Other Referrals Unknown Law Enforcement DCS Other Parents Court Staff School Relatives Social Agency Self District Attorney's Office Other Court Other State Department Victim Child & Parent CSA	1	11	5	0	126	6	0	2	250
CSA Tota Tota All Other Referrals Unknown Law Enforcement DCS Other Parents Court Staff School Relatives Social Agency Self District Attorney's Office Other Court Other State Department Victim Child & Parent CSA		43	2	2	53	1	2	21	124
All Other ReferralsUnknownLaw EnforcementDCSOtherParentsCourt StaffSchoolRelativesSocial AgencySelfDistrict Attorney's OfficeOther CourtOther State DepartmentVictimChild & ParentCSA		25	3	0	12	2	0	1	43
All Other Referrals Unknown Law Enforcement DCS Other Parents Court Staff School Relatives Social Agency Self District Attorney's Office Other Court Other State Department Victim Child & Parent CSA		12	0	0	10	0	0	0	22
All Other Referrals Unknown Law Enforcement DCS Other Parents Court Staff School Relatives Social Agency Self District Attorney's Office Other Court Other State Department Victim Child & Parent CSA	s 21,5	93	10,457	953	15,435	7,390	897	3,929	60,654
DCS Other Parents Court Staff School Relatives Social Agency Self District Attorney's Office Other Court Other State Department Victim Child & Parent CSA		88	904	89	532	638	105	529	3,385
Other Parents Court Staff School Relatives Social Agency Self District Attorney's Office Other Court Other State Department Victim Child & Parent CSA		17	825	32	289	383	12	28	2,486
Parents Court Staff School Relatives Social Agency Self District Attorney's Office Other Court Other State Department Victim Child & Parent CSA		01	105	40	542	67	36	129	1,620
Court Staff School Relatives Social Agency Self District Attorney's Office Other Court Other State Department Victim Child & Parent CSA		00	131	32	388	85	29	198	1,363
School Relatives Social Agency Self District Attorney's Office Other Court Other State Department Victim Child & Parent CSA		39	125	27	415	89	21	146	1,262
Relatives Social Agency Self District Attorney's Office Other Court Other State Department Victim Child & Parent CSA		31	108	28	289	39	13	48	1,056
Social Agency Self District Attorney's Office Other Court Other State Department Victim Child & Parent CSA		04	13	3	188	34	6	29	377
Self District Attorney's Office Other Court Other State Department Victim Child & Parent CSA		88	29	6	82	20	3	27	255
District Attorney's Office Other Court Other State Department Victim Child & Parent CSA		82	45	3	57	49	5	6	247
Other Court Other State Department Victim Child & Parent CSA		35	21	2	42	9	1	8	218
Other State Department Victim Child & Parent CSA		66	24	1	35	10	2	4	142
Victim Child & Parent CSA		38	25	6	29	15	2	10	125
Child & Parent CSA		49	1	0	41	0	0	6	97
CSA		38	4	2	21	2	1	3	71
		36	6	1	14	3	1	7	68
			0	0	0	0	0	0	0
Hospital		0	^	0	0	0	0	0	0
Tota			0	, ,					40
All Referral Source Tota		0 0	0 2,366	272	2,964	1,443	237	1,178	12,772



#### Intake Actions at Referral

	White Male	African American Male	Other Race Male	White Female	African American Female	Other Race Female	Unknown Race or Sex	Total	% of Total Referrals
Petition Filed	38,168	15,831	1,577	23,259	8,954	1,086	5,297	94,172	53.98%
Motion Filed	3,177	1,439	267	2,563	971	253	1,162	9,832	5.64%
Citation Processed	11,589	11,692	257	5,305	4,534	172	338	33,887	19.42%
Paternity Processed Notice	30	2	1	22	0	2	3	60	0.03%
Schedule Judicial Review	8,429	997	376	5,243	614	338	496	16,493	9.45%
Schedule Admin Review	2,741	4,672	106	1,983	3,025	125	99	12,751	7.31%
Schedule Foster Care Review	842	144	52	633	86	41	139	1,937	1.11%
Unknown	5	1	0	3	1	0	2	12	0.01%
Does Not Apply	1,439	70	29	897	46	15	33	2,529	1.45%
Other	1,019	393	41	742	320	27	256	2,798	1.60%
Totals	67,439	35,241	2,706	40,650	18,551	2,059	7,825	174,471	





Tennessee Council of Juvenile & Family Court Judges Administrative Office of the Courts

#### **Intake Actions**

	White Male	African American Male	Other Race Male	White Female	African American Female	Other Race Female	Unknown Race or Sex	Tota
Delinquent								
Offenses Against Persons								
Petition Filed	2,789	1,541	114	1,109	577	37	115	6,28
Citation Processed	385	2,007	16	140	1,049	11	4	3,61
Scheduling of Judicial Review	34	10	2	8	13	0	0	(
Does Not Apply	27	1	2	13	0	0	0	
Motion Filed	9	8	0	2	3	0	1	1
Other	13	3	1	2	0	0	1	:
Scheduling of Administrative Review	6	0	0	4	2	0	0	
Scheduling of Foster Care Review	1	0	0	1	0	0	0	
Notification of Paternity Processed	0	0	0	0	0	0	0	
Unknown	0	0	0	0	0	0	0	
Totals	3,264	3,570	135	1,279	1,644	48	121	10,0
Offenses Against Property								
Petition Filed	4,279	1,788	179	1,511	670	75	157	8,6
Citation Processed	779	2,158	32	377	740	24	7	4,1
Scheduling of Judicial Review	32	12	0	7	13	1	1	
Does Not Apply	31	2	1	20	3	0	0	
Other	12	5	0	15	2	0	1	
Motion Filed	15	1	3	6	6	0	0	;
Scheduling of Administrative Review	4	0	0	0	0	0	0	
Notification of Paternity Processed	1	0	0	0	0	0	0	
Scheduling of Foster Care Review	0	0	0	0	0	0	0	
Unknown	0	0	0	0	0	0	0	
Totals	5,153	3,966	215	1,936	1,434	100	166	12,9
Illegal Conduct								
Petition Filed	10,312	4,415	363	4,067	1,580	176	790	21,7
Citation Processed	7,849	5,309	163	3,668	1,802	112	290	19,1
Does Not Apply	276	17	6	142	3	0	7	4
Motion Filed	186	44	23	102	33	20	20	4
Other	152	20	5	87	10	1	8	2
Scheduling of Judicial Review	98	33	3	30	13	0	2	1
Notification of Paternity Processed	7	0	0	3	0	0	0	
Scheduling of Administrative Review	7	0	1	1	0	1	0	
Scheduling of Foster Care Review	2	0	0	3	0	0	0	
Unknown	0	0	0	0	0	0	0	
Totals	18,889	9,838	564	8,103	3,441	310	1,117	42,26



#### **Intake Actions**

	White Male	African American Male	Other Race Male	White Female	African American Female	Other Race Female	Unknown Race or Sex	Tota
status Offenses								
Petition Filed	6,563	1,859	224	4,514	1,091	145	490	14,88
Citation Processed	2,012	1,581	31	854	586	22	28	5,114
Other	368	172	9	279	140	8	16	99
Does Not Apply	307	40	11	262	22	10	4	65
Scheduling of Judicial Review	70	39	0	31	20	2	1	16
Scheduling of Administrative Review	77	1	1	74	0	1	0	15
Motion Filed	12	3	0	16	0	1	2	3
Notification of Paternity Processed	6	0	0	6	0	0	0	1
Scheduling of Foster Care Review	0	0	0	2	0	0	0	
Unknown	0	0	0	0	0	0	0	
Totals	9,415	3,695	276	6,038	1,859	189	541	22,01
Dependency/Neglect Petition Filed Metion Filed	4,390	1,306	258	4,481	1,291	254	706	12,68
Petition Filed	4.390	1.306	258	4.481	1.291	254	706	12.68
Motion Filed	132	19	13	179	32	11	35	42
Scheduling of Judicial Review	45	1	6	33	1	6	2	9
Other	30	4	4	23	7	1	23	9
Citation Processed	41	2	1	32	0	0	0	7
Scheduling of Foster Care Review	19	1	0	10	1	1	0	3
Notification of Paternity Processed	2	0	0	1	0	0	1	
Does Not Apply	0	0	0	3	0	0	1	
Scheduling of Administrative Review	0	0	0	0	0	0	1	
Unknown	0	0	0	0	0	0	0	
Totals	4,659	1,333	282	4,762	1,332	273	769	13,41
Other Violation Proceedings								
Petition Filed	139	15	9	115	6	4	4	29
Motion Filed	13	0	0	13	2	1	0	2
Scheduling of Judicial Review	1	1	0	3	0	0	0	
Other	0	0	0	2	0	0	0	
Citation Processed	1	0	0	0	0	0	0	
Notification of Paternity Processed	0	0	0	0	0	0	0	
Scheduling of Administrative Review	0	0	0	0	0	0	0	
Scheduling of Foster Care Review	0	0	0	0	0	0	0	
Unknown	0	0	0	0	0	0	0	
Does Not Apply	0	0	0	0	0	0	0	
Totals	154	16	9	133	8	5	4	32




#### **Intake Actions**

	White Male	African American Male	Other Race Male	White Female	African American Female	Other Race Female	Unknown Race or Sex	Tota
arentage								
Petition Filed	6,470	3,336	337	5,661	2,800	312	2,341	21,25
Motion Filed	304	85	33	274	50	22	111	87
Other	46	143	3	41	130	2	152	51
Does Not Apply	315	0	0	173	6	0	13	50
Scheduling of Judicial Review	154	20	9	115	8	2	3	31
Notification of Paternity Processed	12	1	1	12	0	2	2	3
Scheduling of Administrative Review	6	1	2	7	1	0	0	1
Scheduling of Foster Care Review	9	0	0	2	1	0	0	1
Unknown	4	0	0	3	1	0	2	1
Citation Processed	1	0	0	3	1	0	0	
Totals	7,321	3,586	385	6,291	2,998	340	2,624	23,54
pecial Proceedings Scheduling of Judicial Review	7,812	865	349 102	4,897	529	322	467	15,24
Scheduling of Administrative Review	2,633	4,670	102	1,895	3,022	123	97	12,54
Petition Filed	1,563	1,042	34	675	658	35	485	4,49
Scheduling of Foster Care Review	805	140	50	611	84	40	138	1,86
Motion Filed	674	106	18	574	51	25	68	1,51
Does Not Apply	417	8	6	252	11	5	4	70
Citation Processed	234	21	4	141	14	1	7	42
Other	131	17	5	99	23	6	39	32
Notification of Paternity Processed	2	1	0	0	0	0	0	
Unknown	1	1	0	0	0	0	0	
Totals	14,272	6,871	568	9,144	4,392	557	1,305	37,10
II Other Referrals								
Motion Filed	1,832	1,173	177	1,397	794	173	925	6,47
Petition Filed	1,663	529	59	1,126	281	48	209	3,9′
Citation Processed	287	614	10	90	342	2	2	1,34
Citation Flocessed		29	14	194	8	9	16	53
Other	267							20
Other Scheduling of Judicial Review	183	16	7	119	17	5	20	
Other Scheduling of Judicial Review Does Not Apply		16 2	7 3	119 32	17 1	5 0	20 4	10
Other Scheduling of Judicial Review Does Not Apply Scheduling of Foster Care Review	183	16	7	119				10
Other Scheduling of Judicial Review Does Not Apply Scheduling of Foster Care Review Scheduling of Administrative Review	183 66	16 2	7 3	119 32	1 0 0	0 0 0	4	10 1
Other Scheduling of Judicial Review Does Not Apply Scheduling of Foster Care Review	183 66 6	16 2 3	7 3 2	119 32 4	1 0	0 0	4 1	10 1 1
Other Scheduling of Judicial Review Does Not Apply Scheduling of Foster Care Review Scheduling of Administrative Review Notification of Paternity Processed Unknown	183 66 6 8	16 2 3 0	7 3 2 0	119 32 4 2	1 0 0	0 0 0	4 1 1	10 1 1
Other Scheduling of Judicial Review Does Not Apply Scheduling of Foster Care Review Scheduling of Administrative Review Notification of Paternity Processed	183 66 6 8 0	16 2 3 0 0	7 3 2 0 0	119 32 4 2 0	1 0 0 0	0 0 0	4 1 1 0	36 10 1 1 12,77



#### Breakdown of Referrals by the Person Executing the Action

Juvenile Court cases and referrals can be disposed by either a Judge, Magistrate, Youth Services Officer (YSO) or Probation Officer (PO). All cases involving a formal hearing and an adjudication can only be disposed by judges, magistrates, and special judges. Cases that are handled informally through either an informal adjustment, pre-trial diversion, or any other type of informal, non-judicial action can be disposed by persons designated by the court to take action.



	Referrals	% of Referrals
Judge	92,418	52.97%
Magistrate	47,994	27.51%
YSO	22,057	12.64%
Other	12,002	6.88%
Total	174,471	



# **Dispositional Actions**

# **Case Outcomes**



#### **Dispositional Actions**

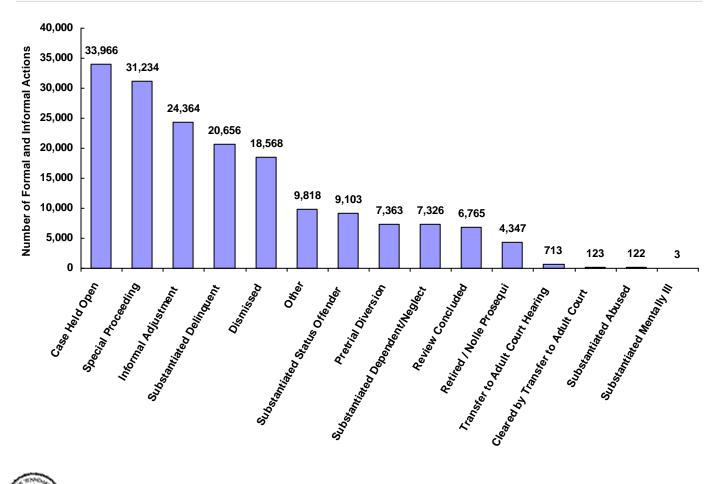
After a referral is made to the juvenile court, decisions are made regarding how the court will proceed. If the decision is made to handle the referral informally, two options are open to the court: Pretrial Diversion and Informal Adjustment. These two procedures are quite similar in that they are both a voluntary agreement between the court officer, the child, and the parents to address the problem but avoid a formal court hearing and an official finding of guilt. The difference between Pretrial Diversion and Informal Adjustment is the extent to which the Judge or Magistrate is involved. Pretrial Diversion requires judicial approval of the voluntary agreement. Informal Adjustment is subject to judicial approval, but does not require it prior to initiation.

When the court believes that it is in the best interest of the child and/or the community, a Formal Adjudicatory Proceeding or Hearing is held regarding the child's referral to juvenile court. The adjudicatory hearing is a formal proceeding in which the Judge or Magistrate determines whether the motion made on behalf of the child (or the complaint made against the child) is substantiated. If substantiation of the motion/complaint occurs, a dispositional hearing must be held; this can happen either immediately or at a later date.



#### Dispositional Actions (by Type)

	White Male	African American Male	Other Race Male	White Female	African American Female	Other Race Female	Unknown Race or Sex	Total	% of Total Referrals
<u>Formal</u>									
Dismissed	7,769	3,049	277	4,757	1,952	210	554	18,568	10.64%
Retired / Nolle Prosequi	1,767	1,104	81	755	363	30	247	4,347	2.49%
Substantiated Delinquent	9,164	6,140	357	3,025	1,535	148	287	20,656	11.84%
Substantiated Status Offender	4,195	1,135	160	2,393	664	103	453	9,103	5.22%
Substantiated Dependent/Neglect	2,309	1,024	154	2,271	1,051	143	374	7,326	4.20%
Substantiated Abused	41	24	3	29	18	3	4	122	0.07%
Substantiated Mentally III	2	0	0	1	0	0	0	3	0.00%
<u>Informal</u>									
Informal Adjustment	6,588	9,002	169	3,861	4,363	123	258	24,364	13.96%
Pretrial Diversion	3,151	1,512	108	1,658	732	64	138	7,363	4.22%
Transfer to Adult Court Hearing	130	539	2	11	22	3	6	713	0.41%
Cleared by Transfer to Adult Court	88	17	9	8	0	0	1	123	0.07%
Special Proceeding	11,841	3,363	684	9,260	2,733	638	2,715	31,234	17.90%
Review Concluded	3,383	478	113	2,160	280	100	251	6,765	3.88%
Case Held Open	13,112	6,576	425	7,921	3,849	373	1,710	33,966	19.47%
Unknown	0	0	0	0	0	0	0	0	0.00%
Other	3,899	1,278	164	2,540	989	121	827	9,818	5.63%
Totals	67,439	35,241	2,706	40,650	18,551	2,059	7,825	174,471	





Tennessee Council of Juvenile & Family Court Judges Administrative Office of the Courts

## Formal and Informal Actions

		White Male	African American Male	Other Race Male	White Female	African American Female	Other Race Female	Unknown Race or Sex	Tot
<u>linquent</u>									
Offenses Against Persons									
Informal Adjustment		321	1,397	15	171	927	9	5	2,84
Substantiated Delinquent		1,063	1,034	40	368	276	16	24	2,8
Dismissed		452	299	9	167	132	7	19	1,0
Case Held Open		557	110	27	227	69	7	18	1,0
Pretrial Diversion		370	290	15	158	127	5	18	9
Retired / Nolle Prosequi		145	164	13	56	78	2	26	4
Transfer to Adult Court Hearing		31	221	1	2	2	0	1	2
Special Proceeding		141	21	8	61	12	2	1	2
Other		81	16	3	25	11	0	5	1
Substantiated Status Offender		39	6	2	21	7	0	3	•
Review Concluded		39	3	0	15	1	0	0	
Substantiated Dependent/Neglect		12	3	1	6	2	0	0	
Cleared by Transfer to Adult Court		12	5	1	2	0	0	1	
Substantiated Abused		1	1	0	0	0	0	0	
Substantiated Mentally III		0	0	0	0	0	0	0	
Unknown		0	0	0	0	0	0	0	
OTKIOWI		-	-						
	Total	3,264	3,570	135	1,279	1,644	48	121	10,0
linguent									
	_								
Offenses Against Property	<u>.</u>	0.404	4 657	00	624	244	07	44	4.0
Offenses Against Property Substantiated Delinquent	<u>.</u>	2,134	1,657	92	624	344	37	44	
Offenses Against Property Substantiated Delinquent Informal Adjustment	<u>.</u>	597	1,258	27	506	766	26	21	3,2
Offenses Against Property Substantiated Delinquent Informal Adjustment Pretrial Diversion	<u>'</u>	597 564	1,258 301	27 23	506 351	766 110	26 14	21 22	3,2 1,3
Offenses Against Property Substantiated Delinquent Informal Adjustment Pretrial Diversion Dismissed	<u>.</u>	597 564 556	1,258 301 275	27 23 14	506 351 160	766 110 95	26 14 9	21 22 20	3,2 1,3 1,1
Offenses Against Property Substantiated Delinquent Informal Adjustment Pretrial Diversion Dismissed Case Held Open	<u>.</u>	597 564 556 624	1,258 301 275 100	27 23 14 21	506 351 160 126	766 110 95 55	26 14 9 7	21 22 20 12	3,2 1,3 1,1 9
Offenses Against Property Substantiated Delinquent Informal Adjustment Pretrial Diversion Dismissed Case Held Open Retired / Nolle Prosequi	<u>-</u>	597 564 556 624 190	1,258 301 275 100 174	27 23 14 21 15	506 351 160 126 42	766 110 95 55 33	26 14 9 7 0	21 22 20 12 32	3,2 1,3 1,1 9 4
Offenses Against Property Substantiated Delinquent Informal Adjustment Pretrial Diversion Dismissed Case Held Open Retired / Nolle Prosequi Special Proceeding	<u>-</u>	597 564 556 624 190 182	1,258 301 275 100 174 17	27 23 14 21 15 6	506 351 160 126 42 41	766 110 95 55 33 5	26 14 9 7 0 3	21 22 20 12 32 1	3,2 1,3 1,1 9 4 2
Offenses Against Property Substantiated Delinquent Informal Adjustment Pretrial Diversion Dismissed Case Held Open Retired / Nolle Prosequi Special Proceeding Other	<u>/</u>	597 564 556 624 190 182 128	1,258 301 275 100 174 17 11	27 23 14 21 15 6 1	506 351 160 126 42 41 49	766 110 95 55 33 5 5 15	26 14 9 7 0 3 1	21 22 20 12 32 1 9	3,2 1,3 1,1 9 4 2 2
Offenses Against Property Substantiated Delinquent Informal Adjustment Pretrial Diversion Dismissed Case Held Open Retired / Nolle Prosequi Special Proceeding Other Transfer to Adult Court Hearing	<u>_</u>	597 564 556 624 190 182 128 42	1,258 301 275 100 174 17 11 154	27 23 14 21 15 6 1 0	506 351 160 126 42 41 49 1	766 110 95 55 33 5 5 15 15	26 14 9 7 0 3 1 0	21 22 20 12 32 1 9 0	3,2 1,3 1,1 9 4 2 2 2
Offenses Against Property Substantiated Delinquent Informal Adjustment Pretrial Diversion Dismissed Case Held Open Retired / Nolle Prosequi Special Proceeding Other Transfer to Adult Court Hearing Substantiated Status Offender	<u></u>	597 564 556 624 190 182 128 42 57	1,258 301 275 100 174 17 11 154 6	27 23 14 21 15 6 1 0 6	506 351 160 126 42 41 49 1 22	766 110 95 55 33 5 15 15 1 7	26 14 9 7 0 3 1 0 2	21 22 20 12 32 1 9 0 4	3,2 1,3 1,1 9 4 2 2 1 1
Ilinquent Offenses Against Property Substantiated Delinquent Informal Adjustment Pretrial Diversion Dismissed Case Held Open Retired / Nolle Prosequi Special Proceeding Other Transfer to Adult Court Hearing Substantiated Status Offender Cleared by Transfer to Adult Court	<u>-</u>	597 564 556 624 190 182 128 42 57 41	1,258 301 275 100 174 17 11 154 6 8	27 23 14 21 15 6 1 0 6 8	506 351 160 126 42 41 49 1 22 0	766 110 95 55 33 5 15 15 1 7 0	26 14 9 7 0 3 1 0 2 0	21 22 20 12 32 1 9 0 4 0	3,2 1,3 1,1 9 4 2 2 2 1
Offenses Against Property Substantiated Delinquent Informal Adjustment Pretrial Diversion Dismissed Case Held Open Retired / Nolle Prosequi Special Proceeding Other Transfer to Adult Court Hearing Substantiated Status Offender Cleared by Transfer to Adult Court Review Concluded	<u></u>	597 564 556 624 190 182 128 42 57 41 22	1,258 301 275 100 174 17 11 154 6 8 4	27 23 14 21 15 6 1 0 6 8 0	506 351 160 126 42 41 49 1 22 0 8	766 110 95 55 33 5 15 1 7 0 2	26 14 9 7 0 3 1 0 2 0 1	21 22 20 12 32 1 9 0 4 0 1	3,2 1,3 1,1 9 4 2 2 1 1
Offenses Against Property Substantiated Delinquent Informal Adjustment Pretrial Diversion Dismissed Case Held Open Retired / Nolle Prosequi Special Proceeding Other Transfer to Adult Court Hearing Substantiated Status Offender Cleared by Transfer to Adult Court Review Concluded Substantiated Abused	<u>/</u>	597 564 556 624 190 182 128 42 57 41 22 12	1,258 301 275 100 174 17 11 154 6 8 4 0	27 23 14 21 15 6 1 0 6 8 0 0 0	506 351 160 126 42 41 49 1 22 0 8 8 4	766 110 95 55 33 5 15 1 7 0 2 0	26 14 9 7 0 3 1 0 2 0 1 0	21 22 20 12 32 1 9 0 4 0 1 0	3,2 1,3 1,1 9 4 2 2 1 1
Offenses Against Property Substantiated Delinquent Informal Adjustment Pretrial Diversion Dismissed Case Held Open Retired / Nolle Prosequi Special Proceeding Other Transfer to Adult Court Hearing Substantiated Status Offender Cleared by Transfer to Adult Court Review Concluded Substantiated Abused Substantiated Dependent/Neglect	<u>/</u>	597 564 556 624 190 182 128 42 57 41 22 12 12 4	1,258 301 275 100 174 17 11 154 6 8 4 0 1	27 23 14 21 15 6 1 0 6 8 0 0 0 2	506 351 160 126 42 41 49 1 22 0 8 8 4 2	766 110 95 55 33 5 15 15 1 7 0 2 0 1	26 14 9 7 0 3 1 0 2 0 1 0 1 0 0	21 22 20 12 32 1 9 0 4 0 1 0 0 0	4,9 3,2 1,3 1,1 9 4 2 2 1 1
Offenses Against Property Substantiated Delinquent Informal Adjustment Pretrial Diversion Dismissed Case Held Open Retired / Nolle Prosequi Special Proceeding Other Transfer to Adult Court Hearing Substantiated Status Offender Cleared by Transfer to Adult Court Review Concluded Substantiated Abused	<u>_</u>	597 564 556 624 190 182 128 42 57 41 22 12	1,258 301 275 100 174 17 11 154 6 8 4 0	27 23 14 21 15 6 1 0 6 8 0 0 0	506 351 160 126 42 41 49 1 22 0 8 8 4	766 110 95 55 33 5 15 1 7 0 2 0	26 14 9 7 0 3 1 0 2 0 1 0	21 22 20 12 32 1 9 0 4 0 1 0	3,2 1,3 1,1 9 4 2 2 1 1



#### Formal and Informal Actions

	White Male	African American Male	Other Race Male	White Female	African American Female	Other Race Female	Unknown Race or Sex	Tota
linguent								
Illegal Conduct								
Informal Adjustment	3,314	4,012	75	1,672	1,576	49	195	10,89
Substantiated Delinquent	4,453	2,693	154	1,313	599	57	164	9,43
Dismissed	3,242	864	90	1,647	370	67	98	6,37
Case Held Open	1,869	343	45	714	107	17	126	3,2
Pretrial Diversion	1,401	600	43	574	240	23	57	2,9
Special Proceeding	1,315	152	54	676	140	53	105	2,4
Substantiated Status Offender	1,120	346	48	510	193	17	172	2,4
Retired / Nolle Prosequi	883	523	31	369	149	14	115	2,0
Other	1,067	142	17	539	59	8	74	1,9
Review Concluded	134	15	4	60	5	1	5	2
Transfer to Adult Court Hearing	32	133	0	5	2	3	5	1
Substantiated Dependent/Neglect	27	4	3	18	1	1	1	
Substantiated Abused	11	9	0	5	0	0	0	
Cleared by Transfer to Adult Court	21	2	0	1	0	0	0	
Substantiated Mentally III	0	0	0	0	0	0	0	
Unknown	0	0	0	0	0	0	0	
Total	18,889	9,838	564	8,103	3,441	310	1,117	42,2
Delinquent Total	27,306	17,374	914	11,318	6,519	458	1,404	65,29
atus								
Substantiated Status Offender	2,865	747	94	1,775	444	83	267	6,2
Informal Adjustment	2,039	1,763	42	1,333	737	31	27	5,9
Dismissed	1,141	329	33	893	255	20	58	2,7
Case Held Open	1,084	137	30	777	113	16	51	2,2
Substantiated Delinquent	591	273	24	290	78	13	27	1,2
Other	554	114	15	314	74	8	45	1,1
Retired / Nolle Prosequi	356	169	13	183	64	9	51	8
Pretrial Diversion	312	104	7	157	57	5	12	6
Special Proceeding	339	36	15	215	19	4	1	6
Review Concluded	84	5	1	70	3	0	0	1
Substantiated Dependent/Neglect	41	17	2	30	15	0	2	1
Transfer to Adult Court Hearing	5	1	0	0	0	0	0	
Substantiated Mentally III	2	0	0	1	0	0	0	
Cleared by Transfer to Adult Court	2	0	0	0	0	0	0	
Substantiated Abused	0	0	0	0	0	0	0	
Unknown	0	0	0	0	0	0	0	



# Formal and Informal Actions

(by Type)

	White Male	African American Male	Other Race Male	White Female	African American Female	Other Race Female	Unknown Race or Sex	Tota
ependency and Neglect								
Substantiated Dependent/Neglect	1,427	647	101	1,485	643	99	200	4,602
Special Proceeding	1,410	134	92	1,432	168	84	103	3,423
Case Held Open	1,180	68	41	1,217	71	43	298	2,91
Dismissed	300	340	27	282	316	25	54	1,34
Other	165	36	14	150	35	10	69	47
Pretrial Diversion	58	17	1	82	17	0	8	18
Review Concluded	58	6	2	53	4	6	21	15
Substantiated Delinquent	24	38	1	27	26	3	4	12
Substantiated Abused	8	13	2	11	18	2	4	5
Informal Adjustment	12	17	0	5	19	1	1	5
Substantiated Status Offender	10	10	1	6	6	0	3	3
Retired / Nolle Prosequi	6	1	0	9	4	0	4	2
Transfer to Adult Court Hearing	1	6	0	2	5	0	0	1
Cleared by Transfer to Adult Court	0	0	0	1	0	0	0	
Substantiated Mentally III	0	0	0	0	0	0	0	
Unknown	0	0	0	0	0	0	0	
Tota	l 4,659	1,333	282	4,762	1,332	273	769	13,41

#### **Other Court Action Violations**

	Total	154	16	9	133	8	5	4	329
Unknown		0	0	0	0	0	0	0	0
Cleared by Transfer to Adult Court		0	0	0	0	0	0	0	0
Transfer to Adult Court Hearing		0	0	0	0	0	0	0	0
Substantiated Mentally III		0	0	0	0	0	0	0	0
Substantiated Abused		0	0	0	0	0	0	0	0
Substantiated Dependent/Neglect		0	0	0	0	0	0	0	0
Review Concluded		1	0	0	1	0	0	0	2
Other		3	0	1	4	0	0	0	8
Pretrial Diversion		5	1	0	2	0	0	0	8
Retired / Nolle Prosequi		2	2	0	4	0	0	0	8
Substantiated Status Offender		9	1	0	8	1	0	0	19
Informal Adjustment		11	2	0	8	0	0	0	21
Special Proceeding		13	1	3	13	2	0	0	32
Dismissed		22	2	1	16	1	0	0	42
Case Held Open		18	4	3	24	0	0	2	51
Substantiated Delinquent		70	3	1	53	4	5	2	138



## Formal and Informal Actions

		White Male	African American Male	Other Race Male	White Female	African American Female	Other Race Female	Unknown Race or Sex	Tota
ecial Proceedings									
Parentage									
Special Proceeding		3,524	1,491	180	3,079	1,337	163	1,411	11,18
Other		753	722	54	708	630	49	462	3,3
Dismissed		879	567	69	818	451	56	199	3,0
Case Held Open		1,164	316	25	788	157	15	355	2,8
Substantiated Dependent/Neglect		440	108	26	398	80	31	149	1,2
Pretrial Diversion		211	159	13	188	157	11	5	7
Substantiated Delinquent		138	119	9	118	103	4	6	4
Review Concluded		84	38	3	86	33	6	28	2
Informal Adjustment		61	15	2	59	21	3	4	1
Retired / Nolle Prosequi		41	48	4	31	27	2	4	1
Substantiated Status Offender		20	0	0	12	0	0	1	
Substantiated Abused		3	0	0	4	0	0	0	
Transfer to Adult Court Hearing		1	2	0	0	2	0	0	
Cleared by Transfer to Adult Court		2	1	0	2	0	0	0	
Substantiated Mentally III		0	0	0	0	0	0	0	
Unknown		0	0	0	0	0	0	0	
	Tatal	7 004		005	0.004		0.40	0.004	~~ -
acial Procoodings	Total	7,321	3,586	385	6,291	2,998	340	2,624	23,54
<u>Other</u>	Total								
ecial Proceedings Other Case Held Open	lotal	6,327	5,440	227	3,916	3,254	259	792	20,2
Other Case Held Open Special Proceeding	Total	6,327 3,035	5,440 388	227 167	3,916 2,170	3,254 260	259 164	792 278	20,2 6,4
Other Case Held Open Special Proceeding Review Concluded	Iotai	6,327 3,035 2,804	5,440 388 382	227 167 96	3,916 2,170 1,741	3,254 260 216	259 164 81	792 278 97	20,2 6,4 5,4
Other Case Held Open Special Proceeding Review Concluded Dismissed	Total	6,327 3,035 2,804 866	5,440 388 382 201	227 167 96 21	3,916 2,170 1,741 522	3,254 260 216 214	259 164 81 15	792 278 97 34	20,2 6,4 5,4 1,8
Other Case Held Open Special Proceeding Review Concluded Dismissed Substantiated Dependent/Neglect	Total	6,327 3,035 2,804 866 232	5,440 388 382 201 221	227 167 96 21 15	3,916 2,170 1,741 522 209	3,254 260 216 214 284	259 164 81 15 12	792 278 97 34 14	20,2 6,4 5,4 1,8 9
Other Case Held Open Special Proceeding Review Concluded Dismissed Substantiated Dependent/Neglect Other	Total	6,327 3,035 2,804 866 232 374	5,440 388 382 201 221 116	227 167 96 21 15 13	3,916 2,170 1,741 522 209 284	3,254 260 216 214 284 96	259 164 81 15 12 7	792 278 97 34 14 66	20,2 6,4 5,4 1,8 9 9
Other Case Held Open Special Proceeding Review Concluded Dismissed Substantiated Dependent/Neglect Other Substantiated Delinquent	Total	6,327 3,035 2,804 866 232 374 312	5,440 388 382 201 221 116 80	227 167 96 21 15 13 18	3,916 2,170 1,741 522 209 284 107	3,254 260 216 214 284 96 52	259 164 81 15 12 7 11	792 278 97 34 14 66 6	20,2 6,4 5,4 1,8 9 9
Other Case Held Open Special Proceeding Review Concluded Dismissed Substantiated Dependent/Neglect Other Substantiated Delinquent Pretrial Diversion	Iotai	6,327 3,035 2,804 866 232 374 312 137	5,440 388 382 201 221 116 80 6	227 167 96 21 15 13 18 2	3,916 2,170 1,741 522 209 284 107 88	3,254 260 216 214 284 96 52 3	259 164 81 15 12 7 11 3	792 278 97 34 14 66 6 13	20,2 6,4 5,4 1,8 9 9 5 2
Other Case Held Open Special Proceeding Review Concluded Dismissed Substantiated Dependent/Neglect Other Substantiated Delinquent Pretrial Diversion Retired / Nolle Prosequi		6,327 3,035 2,804 866 232 374 312 137 76	5,440 388 382 201 221 116 80 6 2	227 167 96 21 15 13 18 2 0	3,916 2,170 1,741 522 209 284 107 88 45	3,254 260 216 214 284 96 52 3 3 3	259 164 81 15 12 7 11 3 3 3	792 278 97 34 14 66 6 13 2	20,2 6,4 5,4 1,8 9 9 5 2 2
Other Case Held Open Special Proceeding Review Concluded Dismissed Substantiated Dependent/Neglect Other Substantiated Delinquent Pretrial Diversion Retired / Nolle Prosequi Informal Adjustment	Iotai	6,327 3,035 2,804 866 232 374 312 137 76 57	5,440 388 382 201 221 116 80 6 2 2 22	227 167 96 21 15 13 18 2 0 5	3,916 2,170 1,741 522 209 284 107 88 45 25	3,254 260 216 214 284 96 52 3 3 3 3 3	259 164 81 15 12 7 11 3 3 3 0	792 278 97 34 14 66 6 13 2 2	20,2 6,4 5,4 1,8 9 9 5 2 1 1
Other Case Held Open Special Proceeding Review Concluded Dismissed Substantiated Dependent/Neglect Other Substantiated Delinquent Pretrial Diversion Retired / Nolle Prosequi Informal Adjustment Substantiated Status Offender		6,327 3,035 2,804 866 232 374 312 137 76 57 40	5,440 388 382 201 221 116 80 6 2 22 22 22 12	227 167 96 21 15 13 18 2 0 5 3	3,916 2,170 1,741 522 209 284 107 88 45 25 31	3,254 260 216 214 284 96 52 3 3 3 3 3 3 3 3 3	259 164 81 15 12 7 11 3 3 0 0	792 278 97 34 14 66 6 13 2 2 2 1	20,2 6,4 5,4 1,8 9 9 5 2 1 1
Other Case Held Open Special Proceeding Review Concluded Dismissed Substantiated Dependent/Neglect Other Substantiated Delinquent Pretrial Diversion Retired / Nolle Prosequi Informal Adjustment Substantiated Status Offender Substantiated Abused	Iotai	6,327 3,035 2,804 866 232 374 312 137 76 57 40 5	5,440 388 382 201 221 116 80 6 2 22 22 12 12 1	227 167 96 21 15 13 18 2 0 5 3 1	3,916 2,170 1,741 522 209 284 107 88 45 25 31 5	3,254 260 216 214 284 96 52 3 3 3 3 3 3 0	259 164 81 15 12 7 11 3 3 0 1 1	792 278 97 34 14 66 6 13 2 2 2 1 0	20,2 6,4 5,4 1,8 9 9 5 2 1 1
Other Case Held Open Special Proceeding Review Concluded Dismissed Substantiated Dependent/Neglect Other Substantiated Delinquent Pretrial Diversion Retired / Nolle Prosequi Informal Adjustment Substantiated Status Offender Substantiated Abused Transfer to Adult Court Hearing		6,327 3,035 2,804 866 232 374 312 137 76 57 40 5 5 5 5	5,440 388 382 201 221 116 80 6 2 2 22 22 22 12 12 1 0	227 167 96 21 15 13 18 2 0 5 5 3 1 0	3,916 2,170 1,741 522 209 284 107 88 45 25 31 5 0	3,254 260 216 214 284 96 52 3 3 3 3 3 3 3 0 4	259 164 81 15 12 7 11 3 3 0 0 1 1 0	792 278 97 34 14 66 6 13 2 2 2 2 1 0 0 0	20,2 6,4 5,4 1,8 9 9 5 2 1 1
Other Case Held Open Special Proceeding Review Concluded Dismissed Substantiated Dependent/Neglect Other Substantiated Delinquent Pretrial Diversion Retired / Nolle Prosequi Informal Adjustment Substantiated Status Offender Substantiated Abused Transfer to Adult Court Hearing Cleared by Transfer to Adult Court		6,327 3,035 2,804 866 232 374 312 137 76 57 40 5 5 5 2	5,440 388 382 201 221 116 80 6 2 2 22 22 12 12 1 0 0 0	227 167 96 21 15 13 18 2 0 5 3 1 0 0 5 3 1 0 0 0	3,916 2,170 1,741 522 209 284 107 88 45 25 31 5 0 1	3,254 260 216 214 284 96 52 3 3 3 3 3 3 0 4 0	259 164 81 15 12 7 11 3 3 0 1 1 1 0 0 0	792 278 97 34 14 66 6 13 2 2 2 1 0 0 0 0 0	20,2 6,4 5,4 1,8 9 9 5 2 1 1
Other Case Held Open Special Proceeding Review Concluded Dismissed Substantiated Dependent/Neglect Other Substantiated Delinquent Pretrial Diversion Retired / Nolle Prosequi Informal Adjustment Substantiated Status Offender Substantiated Abused Transfer to Adult Court Hearing Cleared by Transfer to Adult Court Substantiated Mentally III		6,327 3,035 2,804 866 232 374 312 137 76 57 40 55 5 2 2 0	5,440 388 382 201 221 116 80 6 2 22 22 12 12 1 0 0 0 0	227 167 96 21 15 13 18 2 0 5 3 1 0 0 0 0 0 0 0	3,916 2,170 1,741 522 209 284 107 88 45 25 31 5 0 1 5 0 1	3,254 260 216 214 284 96 52 3 3 3 3 3 3 0 4 0 4 0 0 0	259 164 81 15 12 7 11 3 3 0 1 1 0 0 0 0 0	792 278 97 34 14 66 6 13 2 2 2 1 0 0 0 0 0 0	23,5 20,2 6,4 1,8 9 9 5 5 2 2 1 1 1 1 9
Other Case Held Open Special Proceeding Review Concluded Dismissed Substantiated Dependent/Neglect Other Substantiated Delinquent Pretrial Diversion Retired / Nolle Prosequi Informal Adjustment Substantiated Status Offender Substantiated Abused Transfer to Adult Court Hearing Cleared by Transfer to Adult Court	Total	6,327 3,035 2,804 866 232 374 312 137 76 57 40 5 5 5 2	5,440 388 382 201 221 116 80 6 2 2 22 22 12 12 1 0 0 0	227 167 96 21 15 13 18 2 0 5 3 1 0 0 5 3 1 0 0 0	3,916 2,170 1,741 522 209 284 107 88 45 25 31 5 0 1	3,254 260 216 214 284 96 52 3 3 3 3 3 3 0 4 0	259 164 81 15 12 7 11 3 3 0 1 1 1 0 0 0	792 278 97 34 14 66 6 13 2 2 2 1 0 0 0 0	20,2 6,4 5,4 1,8 9 9 5 2 1 1



## Formal and Informal Actions

	White Male	African American Male	Other Race Male	White Female	African American Female	Other Race Female	Unknown Race or Sex	Tota
Other Referrals								
Special Proceeding	1,882	1,123	159	1,573	790	165	815	6,507
Other	774	121	46	467	69	38	97	1,612
Informal Adjustment	176	516	3	82	314	4	3	1,09
Dismissed	311	172	13	252	118	11	72	94
Substantiated Delinquent	379	243	18	125	53	2	10	83
Case Held Open	289	58	6	132	23	9	56	57
Review Concluded	157	25	7	126	16	5	99	43
Substantiated Dependent/Neglect	126	23	4	123	25	0	8	30
Pretrial Diversion	93	34	4	58	21	3	3	21
Retired / Nolle Prosequi	68	21	5	16	5	0	13	12
Substantiated Status Offender	35	7	6	8	3	0	2	6
Transfer to Adult Court Hearing	13	22	1	1	6	0	0	4
Cleared by Transfer to Adult Court	8	1	0	1	0	0	0	1
Substantiated Abused	1	0	0	0	0	0	0	
Substantiated Mentally III	0	0	0	0	0	0	0	
Unknown	0	0	0	0	0	0	0	
Tot	al 4,312	2,366	272	2,964	1,443	237	1,178	12,77

All Formal and Informal Actions Total	67,439	35,241	2,706	40,650	18,551	2,059	7,825	174,471



#### **Case Outcomes**

The outcomes of a case indicate the type of action(s) and/or service(s) that are to be established as a result of all of the referrals associated with a case. These actions are intended to provide the best chance of rehabilitation while protecting the rights, safety, and well being of each child as well as enforce the laws of the state as it pertains to the type and severity of each offense.

Each case can have up to eight outcomes that can be the result of more than one of the referrals associated with the case. Therefore, the number of outcomes will not correlate to the number of referrals or dispositional actions/procedures involved in a case.



# Case Outcomes

	White Male	African American Male	Other Race Male	White Female	African American Female	Other Race Female	Unknown Race or Sex	Total
General Action Codes								
Held Open For Review	15,160	4,080	564	9,554	2,051	556	1,707	33,672
Case Dismissed	7,857	5,072	287	5,094	2,672	244	679	21,905
Warned / Counseled	4,893	5,125	180	2,910	2,940	128	117	16,293
Public Service	5,916	1,685	174	2,645	756	93	229	11,498
Supervision / Probation to Juvenile Court	3,428	1,460	123	1,691	544	79	75	7,40
Fine	4,166	477	83	1,693	250	33	177	6,879
No Contact Order	2,559	782	97	1,642	493	61	172	5,800
Case Retired or Nolle Prosequi	1,928	1,123	79	1,051	412	43	250	4,88
Referred to Defensive Driving School	2,253	123	25	1,358	84	19	64	3,92
Placement with Relative / Other Individual	774	1,020	54	740	1,052	73	34	3,74
Referred for Alcohol and Drug Counseling	2,085	300	48	829	67	19	62	3,41
Referral to Another Entity for Superv/Servc	1,017	424	41	875	331	35	34	2,75
Restitution	1,248	784	55	387	166	19	36	2,69
Referred for Mental Health Counseling	1,144	458	57	574	180	26	45	2,48
Referral to Juvenile Court Educ-Based Pgm	1,239	202	40	731	114	32	60	2,41
Dismissed from Informal Adjustment	1,110	203	14	732	167	9	85	2,32
House Arrest	1,133	412	42	438	100	24	20	2,16
Probation to Parents	877	389	48	499	154	25	15	2,00
Released from Probation	1,092	156	33	491	91	13	26	1,90
njunction Other than No Contact Order	599	322	29	522	191	24	68	1,75
Driver's License Held Informally	783	276	19	296	47	12	8	1,44
Court Defined Curfew	749	233	28	321	88	9	6	1,43
Placement with City/Cnty Agcy/Facility	219	707	22	86	110	14	9	1,16
Dismissed from Pretrial Diversion	570	134	10	306	76	3	38	1,13
Referred to Alcohol Safety School	389	99	14	154	10	5	16	68
Runaway Returned	59	36	1	92	32	2	5	22
Referred to Alternative School	96	29	6	31	8	1	1	17
Referred to Private Child Agency	48	3	2	32	6	0	3	94
oluntary Placement with DMHMR	33	22	0	5	1	0	0	6
Private Mental Health Placement	32	7	0	11	4	0	0	54
Private MR Placement	0	0	0	0	0	0	0	(
Totals	63,456	26,143	2,175	35,790	13,197	1,601	4,041	146,403



#### Case Outcomes (by Type)

	White Male	African American Male	Other Race Male	White Female	African American Female	Other Race Female	Unknown Race or Sex	Total
Formal Action Codes								
Placed Under a Valid Court Order	2,350	454	106	1,356	213	51	78	4,608
DCS Commitment - Custody	1,513	1,154	93	810	367	53	119	4,109
DCS Probation	1,789	435	46	585	96	20	42	3,013
Other Intensive Probation	686	182	21	228	36	3	36	1,192
DCS Commitment - Suspended	504	240	19	133	62	7	16	981
Transfer to Another Juvenile Court for Dispo	464	134	9	266	53	6	18	950
Supervision by DCS	371	39	3	255	37	8	7	720
Parental Rights Terminated	178	16	15	177	19	21	35	461
Transferred to Adult Court	113	278	5	6	4	1	3	410
DCS Intensive Probation	90	39	3	19	2	0	2	155
DCS Commitment - Determinate	36	54	3	30	3	1	1	128
Parental Rights Not Terminated	7	1	0	7	2	0	0	17
DMHMR Involuntary Commitment	14	0	0	0	0	0	1	15
Totals	8,115	3,026	323	3,872	894	171	358	16,759
Custody Changed	10,870 3,449	2,482 451	335 200	6,148 2,886	1,561 435	217 185	346 355	
Special Proceedings Court Costs	10,870	2,482	335	6,148	1 561	217	346	21,95
Custody Changed	3,449	451	200	2,886	435	185	355	7,96
Child Support Granted	1,441	804	58	1,205	617	55	1,165	5,34
Foster Care Continued	2,144	369	122	1,977	263	117	275	5,267
Visitation Changed	2,083	411	96	1,895	357	90	333	5,265
Custody Unchanged	1,809	232	90	1,650	149	79	257	4,266
Child Support Amended	528	114	17	502	122	16	77	1,376
Paternity Determined / Child Legitimated	334	259	15	220	224	16	134	1,202
Visitation Unchanged	466	36	24	461	28	32	58	1,105
Foster Care Terminated	243	29	14	186	32	10	18	532
Order of Reference to DCS	149	22	7	140	11	7	9	34
Child Support Terminated	83	13	8	60	13	5	11	193
Request for Medical Treatment Granted	72	20	5	28	16	0	3	144
Voluntary Acknowledgement of Paternity	56	7	4	49	5	1	11	133
Paternity Not Determ/Child Not Legitimated	20	20	1	14	15	2	3	75
Child Support Denied	18	3	0	19	2	0	4	46
Request for Medical Treatment Denied	3	0	0	0	0	0	0	3
Consent to Marry Granted	1	0	1	1	0	0	0	3
Consent to Marry Denied	0	0	0	0	0	0	0	(
Totals	23,769	5,272	997	17,441	3,850	832	3,059	55,220
Other Outcome Codes								
Other	15,667	9,939	700	10,344	5,939	530	2,817	45,936
Totals	15,667	9,939	700	10,344	5,939	530	2,817	45,936
All Outcome Totals	111,007	44,380	4,195	67,447	23,880	3,134	10,275	264,318



Tennessee Council of Juvenile & Family Court Judges Administrative Office of the Courts

# Individual Court Information



# Child, Case, and Referral Counts

		Children			Cases		F	Referrals	
Court	2009	2010	+/- %	2009	2010	+/- %	2009	2010	+/- %
Anderson	1,275	674	-47.1%	1,462	759	-48.1%	1,614	838	-48.1%
Bedford	321	306	-4.7%	407	385	-5.4%	618	627	+1.5%
Benton	281	280	-0.4%	324	342	+5.6%	345	350	+1.4%
Bledsoe	119	141	+18.5%	163	154	-5.5%	203	227	+11.8%
Blount	2,767	2,825	+2.1%	4,956	6,721	+35.6%	6,790	8,027	+18.2%
Bradley	489	810	+65.6%	702	2,849	+305.8	918	3,155	+243.7
Bristol	789	717	-9.1%	1,220	1,091	-10.6%	1,352	1,173	-13.2%
Campbell	555	510	-8.1%	565	513	-9.2%	565	513	-9.2%
Cannon	172	174	+1.2%	231	271	+17.3%	231	277	+19.9%
Carroll	190	191	+0.5%	201	201	0.0%	299	315	+5.4%
Carter	869	719	-17.3%	1,457	1,155	-20.7%	1,589	1,270	-20.1%
Cheatham	731	619	-17.3%	1,437	1,002	-19.4%	1,320	1,091	-20.1%
	329	302	-15.3%	444		+5.0%	523	509	
Chester					466				-2.7%
Claiborne	159	308	+93.7%	177	344	+94.4%	194	401	+106.7
Clay	128	170	+32.8%	268	347	+29.5%	384	431	+12.2%
Cocke	1,050	975	-7.1%	1,823	1,748	-4.1%	1,879	1,812	-3.6%
Coffee	288	178	-38.2%	339	207	-38.9%	468	281	-40.0%
Crockett	106	93	-12.3%	202	190	-5.9%	226	218	-3.5%
Cumberland	299	332	+11.0%	359	417	+16.2%	402	451	+12.2%
Davidson	8,034	6,687	-16.8%	12,610	10,395	-17.6%	14,608	12,247	-16.2%
Decatur	145	132	-9.0%	216	214	-0.9%	230	222	-3.5%
DeKalb	157	170	+8.3%	202	213	+5.4%	238	238	0.0%
Dickson	1,200	1,224	+2.0%	2,970	3,516	+18.4%	3,069	3,594	+17.1%
Dyer	546	519	-4.9%	967	1,022	+5.7%	1,122	1,205	+7.4%
Fayette	359	374	+4.2%	605	551	-8.9%	845	743	-12.1%
Fentress	197	147	-25.4%	272	209	-23.2%	306	224	-26.8%
Franklin	279	225	-19.4%	345	311	-9.9%	400	389	-2.8%
Gibson	1,150	1,174	+2.1%	1,562	1,739	+11.3%	1,681	1,892	+12.6%
Giles	312	309	-1.0%	506	416	-17.8%	662	532	-19.6%
Grainger	824	788	-4.4%	836	791	-5.4%	843	801	-5.0%
Greene	668	742	+11.1%	1,072	1,224	+14.2%	1,143	1,299	+13.6%
Grundy	304	226	-25.7%	602	522	-13.3%	685	609	-11.1%
Hamblen	887	927	+4.5%	2,253	2,567	+13.9%	2,518	2,809	+11.6%
Hamilton	4,932	4,191	-15.0%	8,181	6,887	-15.8%	9,249	7,635	-17.5%
Hancock	22	16	-27.3%	25	23	-8.0%	25	25	0.0%
Hardeman	655	1,036	+58.2%	833	1,485	+78.3%	1,062	1,758	+65.5%
Hardin	262	213	-18.7%	448	424	-5.4%	505	501	-0.8%
Hawkins	1,042	992	-4.8%	1,445	1,427	-1.2%	1,628	1,748	+7.4%
Haywood	1,090	838	-23.1%	1,807	1,216	-32.7%	2,020	1,384	-31.5%
Henderson	531	546	+2.8%	846	865	+2.2%	1,155	1,064	-7.9%
Henry	456	365	-20.0%	914	678	-25.8%	1,075	772	-28.2%
Hickman	398	408	+2.5%	489	530	+8.4%	521	572	+9.8%
Houston	75	64	-14.7%	164	135	-17.7%	225	177	-21.3%
Humphreys	390	424	+8.7%	985	973	-1.2%	1,347	1,186	-12.0%
Jackson	179	134	-25.1%	303	264	-15.1%	315	266	-15.6%
Jefferson	1,233	1,166	-5.4%	3,203	3,228	+0.8%	3,498	3,798	+8.6%
Johnson	440	418	-5.0%	1,138	3,228 1,106	-2.8%	1,457	1,404	-3.6%
Johnson City	1,456	1,618	+11.1%	2,131	2,569	+20.6%	2,438	2,884	+18.3%
Knox	5,299	4,597	-13.2%	9,200	7,704	-16.3%	11,145	9,168	-17.7%
Lake	118	137	+16.1%	375	346	-7.7%	399	377	-5.5%



# Child, Case, and Referral Counts

		Children			Cases			Referrals	
Court	2009	2010	+/- %	2009	2010	+/- %	2009	2010	+/- %
Lauderdale	937	1,151	+22.8%	1,352	1,663	+23.0%	1,434	1,740	+21.3%
Lawrence	827	626	-24.3%	999	1,243	+24.4%	1,179	1,763	+49.5%
Lewis	163	115	-29.4%	208	155	-25.5%	285	239	-16.1%
Lincoln	504	504	0.0%	701	716	+2.1%	794	808	+1.8%
Loudon	687	592	-13.8%	1,168	945	-19.1%	1,290	1,008	-21.9%
Macon	365	500	+37.0%	841	874	+3.9%	946	1,029	+8.8%
Madison	853	823	-3.5%	9,731	10,306	+5.9%	10,096	10,607	+5.1%
Marion	283	262	-7.4%	283	316	+11.7%	320	341	+6.6%
Marshall	441	374	-15.2%	552	506	-8.3%	727	689	-5.2%
Maury	1,381	1,256	-9.1%	2,470	2,261	-8.5%	2,676	2,460	-8.1%
McMinn	613	579	-5.5%	3,240	2,838	-12.4%	3,497	3,116	-10.9%
McNairy	217	172	-20.7%	289	209	-27.7%	326	231	-29.1%
Meigs	277	339	+22.4%	277	341	+23.1%	286	349	+22.0%
Monroe	779	874	+12.2%	1,271	1,574	+23.8%	1,330	1,645	+23.7%
Montgomery	2,361	1,962	-16.9%	3,797	2,602	-31.5%	5,260	3,461	-34.2%
Moore	70	73	+4.3%	79	80	+1.3%	93	95	+2.2%
Morgan	278	305	+9.7%	447	512	+14.5%	457	514	+12.5%
Obion	281	221	-21.4%	342	270	-21.1%	453	372	-17.9%
Overton	210	230	+9.5%	301	341	+13.3%	323	362	+12.1%
Perry	37	29	-21.6%	38	32	-15.8%	39	32	-17.9%
Pickett	33	46	+39.4%	46	56	+21.7%	46	61	+32.6%
Polk	132	70	-47.0%	146	71	-51.4%	171	98	-42.7%
Putnam	1,104	916	-17.0%	1,825	1,428	-21.8%	2,184	1,826	-16.4%
Rhea	84	72	-14.3%	89	76	-14.6%	96	78	-18.8%
Roane	296	374	+26.4%	421	523	+24.2%	500	598	+19.6%
Robertson	1,367	1,225	-10.4%	2,459	2,071	-15.8%	2,736	2,351	-14.1%
Rutherford	1,706	1,426	-16.4%	2,469	1,943	-21.3%	3,058	2,519	-17.6%
Scott	1,700	1,420	+32.7%	168	1,943	+18.5%	168	2,319	+26.2%
Sequatchie	158	135	+11.4%	234	253	+8.1%	280	272	-0.4%
Sevier	1,644	1,661	+11.4%	3,400	3,594	+5.7%	3,686	4,146	+12.5%
	13,206	12,792	-3.1%	17,522	17,276	-1.4%	21,851	21,683	-0.8%
Shelby									
Smith	172	177	+2.9%	331	473	+42.9%	349	497	+42.4%
Stewart	228	250	+9.6%	874	952	+8.9%	1,058	1,074	+1.5%
Sullivan Div I	811	882	+8.8%	1,178	1,362	+15.6%	1,372	1,501	+9.4%
Sullivan Div II	1,505	1,422	-5.5%	2,403	2,240	-6.8%	2,562	2,353	-8.2%
Sumner	2,375	2,279	-4.0%	4,130	3,722	-9.9%	4,812	4,280	-11.1%
Tipton	684	680	-0.6%	935	1,002	+7.2%	1,109	1,182	+6.6%
Trousdale	171	208	+21.6%	289	342	+18.3%	346	396	+14.5%
Unicoi	254	254	0.0%	372	345	-7.3%	442	425	-3.8%
Union	421	353	-16.2%	678	634	-6.5%	692	654	-5.5%
Van Buren	56	63	+12.5%	65	72	+10.8%	71	84	+18.3%
Warren	572	527	-7.9%	771	714	-7.4%	965	975	+1.0%
Washington	777	659	-15.2%	1,276	948	-25.7%	1,366	1,005	-26.4%
Wayne	337	326	-3.3%	585	571	-2.4%	675	740	+9.6%
Weakley	279	414	+48.4%	366	532	+45.4%	418	614	+46.9%
White	184	180	-2.2%	222	209	-5.9%	250	230	-8.0%
Williamson	2,464	2,111	-14.3%	4,287	3,319	-22.6%	5,448	4,179	-23.3%
Wilson	2,188	2,315	+5.8%	5,331	5,810	+9.0%	5,576	6,081	+9.1%
	89,479	84,175	-5.9%	155,314	151,233	-2.6%	180,432	174,471	-3.3%



# Children Referred to Juvenile Court

								(by (	Jourty										
WM	= White Male	е				AA	M = Afri	can Amei	ican Ma	le			N	AM =	Native A	Americ	an Male		
AM	= Asian Male	e				MR	M = Mix	ed Race	Male				U	M =	Unknow	/n Rac	e Male		
WF	= White Ferr	nale				AA	F = Afri	can Amei	ican Fe	male			N	AF =	Native A	Americ	an Fem	ale	
AF	= Asian Fem	ale				MR	F = Mix	ed Race	Female				U	F =	Unknow	n Rac	e Fema	le	
WU	= White Unk	nown Sex	x			AAI	U = Afri	can Amei	ican Un	knowr	n Sex		N	AU =	Native A	Americ	an Unkı	nown Se	ЭХ
AU	<ul> <li>Asian Unk</li> </ul>	nown Sex	<			MR	U = Mix	ed Race	Unknow	n Sex			U	U =	Unknow	/n Rac	e Unkno	own Sex	C
Court	WM	AAM	NAM	AM	MRM	UM	WF	AAF	NAF	AF	MRF	UF	WU	AAU	NAU	AU	MRU	UU	Total
Anderson	345	39	1	2	4	19	221	12	0	1	4	21	2	0	0	0	0	3	674
Bedford	170	20	0	0	2	5	86	20	1	0	0	2	0	0	0	0	0	0	306
Benton	146	8	0	0	0	0	117	7	0	0	1	1	0	0	0	0	0	0	280
Bledsoe	73	11	0	0	2	0	47	1	0	0	7	0	0	0	0	0	0	0	141
Blount	1,340	108	3	3	40	0	1,183	100	4	4	37	3	0	0	0	0	0	0	2,825
Bradley	448	46	0	0	15	21	236	22	0	0	7	14	0	0	0	0	0	1	810
Bristol	387	28	0	0	7	2	271	13	2	1	5	0	0	0	0	0	0	1	717
Campbell	330	3	0	0	0	0	177	0	0	0	0	0	0	0	0	0	0	0	510
Cannon Carroll	111 96	1 13	0	0	1 3	0	60 61	0 16	0	0	1	0	0	0	0	0	0 0	0	174
Carter	96 402	5	0	0 0	3 0	0	61 310	10	0	0	2 0	1	0	0 0	0 0	0	0	0 0	191 719
Cheatham	331	5	2	1	10	21	219	2	0	0	5	20	1	0	0	0	0	1	619
Chester	130	31	0	0	8	0	84	42	0	0	7	0	0	0	0	0	0	0	302
Claiborne	163	2	0	0	2	3	133	2	0	0	1	2	0	0	0	0	0	0	308
Clay	99	1	1	0	0	2	64	0	0	0	1	0	0	0	0	0	0	2	170
Cocke	482	18	1	0	15	16	414	9	1	1	10	5	0	0	0	0	0	3	975
Coffee	110	5	0	0	0	0	54	9	0	0	0	0	0	0	0	0	0	0	178
Crockett	50	14	0	0	9	0	11	7	0	0	2	0	0	0	0	0	0	0	93
Cumberlan	<b>d</b> 204	0	0	0	1	10	113	0	0	0	0	4	0	0	0	0	0	0	332
Davidson	944	2,153	2	35	102	594	722	1,523	2	21	78	406	5	12	0	1	2	85	6,687
Decatur	71	3	0	0	6	0	44	4	0	0	4	0	0	0	0	0	0	0	132
DeKalb	119	2	0	0	0	0	47	2	0	0	0	0	0	0	0	0	0	0	170
Dickson Dyer	460 228	51 105	1 0	0 1	19 0	127 3	332 124	40 52	0	0	26 2	141 4	2 0	3 0	0 0	0	0 0	22 0	1,224 519
Fayette	122	91	0	0	4	5	64	78	3	0	1	2	0	0	0	0	0	4	374
Fentress	91	3	0	0	0	0	53	0	0	0	0	0	0	0	0	0	0	0	147
Franklin	130	12	0	0	1	0	75	7	0	0	0	0	0	0	0	0	0	0	225
Gibson	332	307	0	0	24	1	226	251	1	0	23	0	1	5	0	0	0	3	1,174
Giles	155	31	1	0	11	0	92	13	0	0	6	0	0	0	0	0	0	0	309
Grainger	429	3	0	0	4	0	344	1	0	0	7	0	0	0	0	0	0	0	788
Greene	327	17	0	0	3	111	164	4	1	2	0	88	0	0	0	0	0	25	742
Grundy	136	2	0	0	3	0	83	1	0	0	1	0	0	0	0	0	0	0	226
Hamblen	451	49	0	1	5	4	374	33	0	0	8	2	0	0	0	0	0	0	927
Hamilton	1,107	1,216	1	5	31	30	828	917	1	0	34	17	0	1	0	0	0	3	4,191
Hancock Hardeman	8 117	0 312	0	0 2	0 3	0 41	8 78	0 223	0 0	0	0 5	0 49	0 3	0 140	0 0	0	0	0 61	16 1,036
Hardeman	135	512	0	2	3 0	41	78 64	223 5	1	0	5 0	49 2	3 0	140	0	0	0	0	213
Hawkins	565	6	0	0	1	1	412	4	0	0	1	1	1	0	0	0	0	0	992
Haywood	76	340	1	0	9	0	82	320	0	0	9	1	0	0	0	0	0	0	838
Henderson		39	0	1	21	0	168	14	0	0	16	1	0	0	0	0	0	0	546
Henry	165	29	0	0	5	28	96	10	1	0	1	22	1	0	0	0	0	7	365
Hickman	210	1	0	0	9	1	176	5	0	0	5	1	0	0	0	0	0	0	408
Houston	42	2	0	0	2	0	16	1	0	0	1	0	0	0	0	0	0	0	64
Humphreys		10	0	1	16	4	150	10	1	0	13	3	0	0	0	0	0	1	424
Jackson	89	0	0	0	0	0	45	0	0	0	0	0	0	0	0	0	0	0	134
Jefferson	594	13	0	0	13	46	435	8	0	0	3	29	2	0	0	0	0	23	1,166
Johnson	255	1	0	1	0	4	150	1	0	0	1	3	1	0	0	0	0	1	418
Johnson C	-	103	0	3	61 72	15 264	524	77 270	0	3	62 67	21 220	0	0	0	0	0	6 61	1,618
Knox Lake	1,705 49	489 19	2 0	8 0	73 7	264 0	1,314 36	379 18	2 0	7 0	67 5	220	3 0	2 0	0	0	1 0	61 2	4,597 137
Lake	49	19	0	0	1	0	30	10	0	0	Э	1	0	0	0	0	0	2	13/



#### Children Referred to Juvenile Court (by Court)

Wilson	1,111	335	1	3	8	114	570	130	1	3	7	27	2	2	0	0	0	1	2,315
Williamson	1,109	115	1	9	27	48	640	67	0	4	19	48	12	2	0	0	1	9	2,111
White	117	3	0	0	5	0	55	0	0	0	0	0	0	0	0	0	0	0	180
Weakley	173	38	0	0	5	6	163	24	0	0	1	4	0	0	0	0	0	0	414
Wayne	170	3	0	0	6	0	141	1	0	1	4	0	0	0	0	0	0	0	326
Washington	400	2	0	0	7	0	242	2	0	1	5	0	0	0	0	0	0	0	659
Warren	330	10	0	0	9	0	159	15	0	0	4	0	0	0	0	0	0	0	527
Van Buren	42	1	0	0	0	0	20	0	0	0	0	0	0	0	0	0	0	0	63
Union	194	5	0	0	0	0	152	1	0	1	0	0	0	0	0	0	0	0	353
Unicoi	130	0	0	0	1	4	115	1	0	0	1	2	0	0	0	0	0	0	254
Trousdale	100	16	0	0	3	1	69	11	0	0	6	1	1	0	0	0	0	0	208
Tipton	282	145	0	3	3	0	167	78	0	2	20	0	0	0	0	0	0	0	680
Sumner	1,149	181	1	8	48	50	665	116	1	0	26	22	0	0	0	0	0	12	2,279
Sullivan Div I	490 548	44	1	0	4	193	443	33	2	0	5	151	0	0	0	0	0	0	1,422
Stewart Sullivan Div I	496	0	0	0	4	1	375	2	0	0	3	1	0	0	0	0	0	0	882
Stewart	07 152	9	1	0	0 10	2	56 74	2	0	0	3	3 0	0	0	0	0	0	0	250
Shelby Smith	1,241 87	6,430 9	3 0	22 0	80 8	8 2	839 56	4,063 3	4	12 0	84 9	6 3	0	0	0	0	0 0	0 0	12,792 177
Sevier Sholby	870	18 6 430	1	1	22	28	672 820	7	5 4	0	17 94	19	0	0	0	0	0	1	1,661
Sequatchie	102	0	2	0	4	1	65	0	0	0	2	0	0	0	0	0	0	0	176
Scott	129	0	0	0	0	0	70	0	0	0	0	0	0	0	0	0	0	0	199
Rutherford	566	277	0	27	13	12	363	135	0	16	8	7	0	0	0	2	0	0	1,426
Robertson	503	182	0	1	6	161	218	46	0	0	4	100	1	0	0	0	0	3	1,225
Roane	218	10	0	0	7	0	133	5	0	0	1	0	0	0	0	0	0	0	374
Rhea	26	4	0	0	1	0	37	3	0	0	1	0	0	0	0	0	0	0	72
Putnam	488	18	0	0	8	29	349	10	0	1	4	8	1	0	0	0	0	0	916
Polk	50	0	0	0	0	0	20	0	0	0	0	0	0	0	0	0	0	0	70
Pickett	25	0	0	0	3	0	17	0	0	0	1	0	0	0	0	0	0	0	46
Perry	20	3	0	0	1	0	5	0	0	0	0	0	0	0	0	0	0	0	29
Overton	127	1	0	0	2	0	97	3	0	0	0	0	0	0	0	0	0	0	230
Obion	125	19	0	0	1	0	62	11	0	0	3	0	0	0	0	0	0	0	221
Morgan	190	0	0	0	1	0	111	0	0	0	3	0	0	0	0	0	0	0	305
Moore	46	1	0	0	5	0	20	1	0	0	0	0	0	0	0	0	0	0	73
Montgomery	644	331	5	7	86	29	498	273	1	5	67	12	0	0	0	0	0	4	1,962
Monroe	492	11	0	0	14	2	333	9	0	0	12	1	0	0	0	0	0	0	874
Meigs	176	2	0	0	5	0	152	2	0	0	1	1	0	0	0	0	0	0	339
McNairy	103	11	0	0	3	1	52	2	0	0	0	0	0	0	0	0	0	0	172
McMinn	336	34	0	1	14		163	16	0	3	12	0	0	0	0	0	0	0	579
Marshall Maury	502	135	0	2	26	49	353	104	0	0	22	31	8	4	0	0	0	20	1,256
Marion Marshall	149	6 26	0	0	4	0	94 123	5 16	0	0	1	1	0	0	0	0	0	0	374
Madison Marion	146 149	364 6	0	0	1	0	89 94	223 5	0 1	0	0	0 1	0	0	0	0	0	0	823 262
Macon Madison	278	4	0	0	2	0	210	0	0	0	1	0	2	0	0	0	0	3	500
Loudon	342	10	0	0	4	0	228	8	0	0	0	0	0	0	0	0	0	0	592
Lincoln	286	39	0	0	0	0	156	23	0	0	0	0	0	0	0	0	0	0	504
Lewis	72	2	0	0	0	0	40	1	0	0	0	0	0	0	0	0	0	0	115
Lawrence	348	16	0	1	7	0	241	9	0	0	4	0	0	0	0	0	0	0	626
Lauderdale	292	323	0	0	14	8	222	273	2	0	10	7	0	0	0	0	0	0	1,151
Court	WM	AAM	NAM	AM	MRM	UM	WF		NAF	AF	MR	- UF	WU	AAU	NAU	AU	MRU	00	Total
_		nown Sex				MF	-						U	-	Unknow				
		nown Sex				AA	-	ican Amer			n Sex				Native A				
	sian Ferr	nale				MF	RF = Mix	ed Race I	emale				U	F =	Unknow	n Rac	e Fema	le	
AF = A	· · -																		
	/hite Fen					AA	F = Afri	ican Amer	ican Fei	male			Ν	AF =	Native A	America	an Ferr	ale	



#### **Children Transferred to Adult Court**

Hamilton       1       19       0       0       0       0       1       16       5.7         Davidson       2       13       0       0       0       1       16       5.7         Summer       8       3       1       0       0       0       10       3.2         Wilson       6       2       0       0       0       0       8       2.2         Gibson       3       2       0       0       0       0       5       1.8         Mortgomery       1       3       0       0       1       0       0       4       1.4         Lawrence       4       0       0       0       0       0       4       1.4         Carroll       1       0       1       0       0       0       3       1.1         Johnson City       3       0       0       0       0       0       2       0.7         Hawkins       2       0       0       0       0       2       0.7       1.4         Hawkins       2       0       0       0       0       2       0.7       1.4	Court	White Male	African American Male	Other Race Male	White Female	African American Female	Other Race Female	Unknown Race or Sex	Total	% of Total
Hamilton       1       19       0       0       0       0       10       20       7.1         Davidson       2       13       0       0       0       0       1       16       5.7         Sumner       8       3       1       0       0       0       10       3.2         Wilson       6       2       0       0       0       0       8       2.2         Gibson       3       2       0       0       0       0       5       1.5         Dyer       0       4       0       0       0       0       4       1.4         Robertson       2       1       0       1       0       0       3       1.1         Johnson City       3       0       0       0       0       0       3       1.1         Cheatham       2       0       0       0       0       0       2       0.7         Hawkins       2       0       0       0       0       2       0.7         Hawkins       2       0       0       0       0       2       0.7         Hawkins       2<	Shelby	7	137	0	0	3	1	1	149	52.7%
Sumner         8         3         1         0         0         1         13         4.6           Maury         4         5         0         1         0         0         10         35         15           Gibson         3         2         0         0         0         0         0         5         15           Dyer         0         4         0         0         0         0         0         4         14           Dyer         0         4         0         0         0         0         4         14           Robertson         2         1         0         1         0         0         0         4         14           Johnson City         3         0         0         0         0         0         3         1.1           Johnson City         3         0         0         0         0         2         0.7           Hawkins         2         0         0         0         0         2         0.7           Hawcod         0         2         0         0         0         0         2         0.7           Hawcod		1	19	0		0	0	0	20	7.1%
Maury       4       5       0       1       0       0       0       10       3.5         Wilson       6       2       0       0       0       0       0       3       2.0         Montgomery       1       3       0       0       1       0       0       5       1.5         Dyer       0       4       0       0       0       0       4       1.4         Robertson       2       1       0       1       0       0       4       1.4         Carroll       1       0       1       1       0       0       3       1.1         Dohnson City       3       0       0       0       0       0       3       1.1         Cheatham       2       0       0       0       0       0       2       0.7         Hawkins       2       0       0       0       0       2       0.7       7         Hawkins       2       0       0       0       0       2       0.7       7         Hawkins       2       0       0       0       0       2       0.7       7 <td>Davidson</td> <td>2</td> <td>13</td> <td>0</td> <td>0</td> <td>0</td> <td>0</td> <td>1</td> <td>16</td> <td>5.7%</td>	Davidson	2	13	0	0	0	0	1	16	5.7%
Wilson         6         2         0         0         0         0         8         2.8           Gibson         3         2         0         0         0         0         5         1.8           Dyer         0         4         0         0         0         0         4         1.4           Robertson         2         1         0         1         0         0         4         1.4           Carroll         1         0         1         1         0         0         3         1.1           Johnson City         3         0         0         0         0         0         3         1.1           Cheatham         2         0         0         0         0         0         2         0.7           Hawkins         2         0         0         0         0         2         0.7           Lauderdale         0         1         0         0         0         2         0.7           Hawkins         2         0         0         0         0         0         2         0.7           Hawcond         0         2         0	Sumner	8	3	1	0	0	0	1	13	4.6%
Gibson       3       2       0       0       0       0       5       1.8         Montgomery       1       3       0       0       1       0       0       5       1.8         Dyer       0       4       0       0       0       0       0       4       1.4         Robertson       2       1       0       1       0       0       4       1.4         Carroll       1       0       1       1       0       0       3       1.1         Johnson City       3       0       0       0       0       0       3       1.1         Johnson City       3       0       0       0       0       0       2       0.7         Hawkins       2       0       0       0       0       2       0.7         Hawkins       2       0       0       0       0       2       0.7         Hawkins       2       0       0       0       0       2       0.7         More       0       1       0       0       0       0       2       0.7         Materson       0       1 </td <td></td> <td>4</td> <td>5</td> <td>0</td> <td>1</td> <td>0</td> <td>0</td> <td>0</td> <td>10</td> <td>3.5%</td>		4	5	0	1	0	0	0	10	3.5%
Montgomery         1         3         0         1         0         0         5         1.8           Dyer         0         4         0         0         0         0         4         1.4           Lawrence         4         0         0         0         0         0         4         1.4           Lawrence         2         1         0         1         0         0         4         1.4           Robertson         2         1         0         1         0         0         3         1.1           McMinn         3         0         0         0         0         0         3         1.1           Cheatham         2         0         0         0         0         0         2         0.7           Hawkins         2         0         0         0         0         2         0.7           Haywood         0         2         0         0         0         0         2         0.7           Lauderdale         0         1         0         0         0         0         0         0         0         0         0         0		6	2	0	0	0	0	0	8	2.8%
Dyer         0         4         0         0         0         0         4         1.4           Lawrence         4         0         0         0         0         0         4         1.4           Robertson         2         1         0         1         0         0         0         3         1.1           Johnson City         3         0         0         0         0         0         3         1.1           Cheatham         2         0         0         0         0         0         2         0.7           Grainger         1         0         0         1         0         0         2         0.7           Hawkins         2         0         0         0         0         2         0.7           Hawcod         0         2         0         0         0         0         2         0.7           Hawcod         0         2         0         0         0         0         2         0.7           More         0         0         0         0         0         0         0         0         0.7           Anderson		3				0				1.8%
Lawrence         4         0         0         0         0         0         4         1.4           Robertson         2         1         0         1         0         0         0         4         1.4           Carroll         1         0         1         1         0         0         3         1.1           Johnson City         3         0         0         0         0         0         3         1.1           Johnson City         3         0         0         0         0         0         3         1.1           McMinn         3         0         0         0         0         0         2         0.7           Grainger         1         0         0         0         0         2         0.7           Hawkins         2         0         0         0         0         2         0.7           Lauderdale         0         1         0         0         0         0         2         0.7           Marren         2         0         0         0         0         0         1         0.4           Bedford         1         0 </td <td></td> <td></td> <td></td> <td></td> <td></td> <td></td> <td></td> <td></td> <td></td> <td>1.8%</td>										1.8%
Robertson         2         1         0         1         0         0         4         1.4           Carroll         1         0         1         1         0         0         3         1.1           Johnson City         3         0         0         0         0         0         3         1.1           Johnson City         3         0         0         0         0         0         3         1.1           McMinn         3         0         0         0         0         0         2         0.7           Grainger         1         0         0         0         0         2         0.7           Hawkins         2         0         0         0         0         2         0.7           Hawcod         0         2         0         0         0         0         2         0.7           More         0         0         0         0         0         0         2         0.7           Marten         2         0         0         0         0         0         0         1         0.4           Bedford         1         0	-									1.4%
Carroll       1       0       1       1       0       0       0       3       1.1         Johnson City       3       0       0       0       0       0       3       1.1         McMinn       3       0       0       0       0       0       0       3       1.1         McMinn       3       0       0       0       0       0       0       2       0.7         Grainger       1       0       0       0       0       0       2       0.7         Hawkins       2       0       0       0       0       2       0.7         Haywood       0       2       0       0       0       0       2       0.7         Moore       0       0       2       0       0       0       0       2       0.7         Moreren       2       0       0       0       0       0       2       0.7         Moreren       2       0       0       0       0       0       2       0.7         Mareren       2       0       0       0       0       0       1       0.7										1.4%
Johnson City         3         0         0         0         0         0         0         3         1.1           McMinn         3         0         0         0         0         0         0         3         1.1           Cheatham         2         0         0         0         0         0         2         0.7           Grainger         1         0         0         1         0         0         2         0.7           Hawkins         2         0         0         0         0         2         0.7           Haywood         0         2         0         0         0         0         2         0.7           Moore         0         0         2         0         0         0         2         0.7           Putnam         2         0         0         0         0         0         2         0.7           Maren         2         0         0         0         0         0         2         0.7           Maren         2         0         0         0         0         0         1         0.7           Bedford										1.4%
McMinn       3       0       0       0       0       0       0       3       1.1         Cheatham       2       0       0       0       0       0       0       2       0.7         Grainger       1       0       0       1       0       0       0       2       0.7         Hawkins       2       0       0       0       0       0       2       0.7         Hawkod       0       2       0       0       0       0       0       2       0.7         Hawkod       0       2       0       0       0       0       0       2       0.7         Lauderdale       0       1       0       1       0       0       0       2       0.7         More       0       0       0       0       0       0       0       2       0.7         Anderson       0       1       0       0       0       0       0       1       0.4         Bedford       1       0       0       0       0       0       1       0.4         Cannon       1       0       0       0										1.1%
Cheatham         2         0         0         0         0         0         2         0.7.           Grainger         1         0         0         1         0         0         2         0.7.           Hawkins         2         0         0         0         0         0         2         0.7.           Haywood         0         2         0         0         0         0         2         0.7.           Lauderdale         0         1         0         1         0         0         2         0.7.           More         0         0         2         0         0         0         2         0.7.           More         0         0         2         0         0         0         2         0.7.           Maren         2         0         0         0         0         0         2         0.7.           Anderson         0         1         0										1.1%
Grainger       1       0       0       1       0       0       0       2       0.7.7         Hawkins       2       0       0       0       0       0       2       0.7.7         Haywood       0       2       0       0       0       0       2       0.7.7         Lauderdale       0       1       0       1       0       0       0       2       0.7.7         Moore       0       0       2       0       0       0       0       2       0.7.7         Moore       0       0       2       0       0       0       0       2       0.7.7         Warren       2       0       0       0       0       0       2       0.7.7         Aderson       0       1       0       0       0       0       0       1       0.4         Bedford       1       0       0       0       0       0       1       0.4         Cannon       1       0       0       0       0       0       1       0.4         Coffee       1       0       0       0       0       0										
Hawkins       2       0       0       0       0       0       2       0.7         Haywood       0       2       0       0       0       0       2       0.7         Lauderdale       0       1       0       1       0       0       2       0.7         Moore       0       0       2       0       0       0       2       0.7         Putnam       2       0       0       0       0       2       0.7         Warren       2       0       0       0       0       2       0.7         Maderson       0       1       0       0       0       0       2       0.7         Maderson       1       0       0       0       0       0       2       0.7         Bedford       1       0       0       0       0       0       1       0.4         Cannon       1       0       0       0       0       0       1       0.4         Coffee       1       0       0       0       0       0       1       0.4         Hamblen       1       0       0										
Haywood       0       2       0       0       0       0       2       0.7         Lauderdale       0       1       0       1       0       0       2       0.7         Moore       0       0       2       0       0       0       0       2       0.7         Putnam       2       0       0       0       0       0       2       0.7         Warren       2       0       0       0       0       0       2       0.7         Anderson       0       1       0       0       0       0       0       2       0.7         Bedford       1       0       0       0       0       0       0       1       0.4         Cannon       1       0       0       0       0       0       1       0.4         Coke       1       0       0       0       0       0       1       0.4         Coke       1       0       0       0       0       0       1       0.4         Cannon       1       0       0       0       0       0       1       0.4	-									
Lauderdale         0         1         0         1         0         0         2         0.7           Moore         0         0         2         0         0         0         2         0.7           Putnam         2         0         0         0         0         0         2         0.7           Warren         2         0         0         0         0         0         2         0.7           Anderson         0         1         0         0         0         0         0         2         0.7           Bedford         1         0         0         0         0         0         0         1         0.4           Bedsoe         1         0         0         0         0         0         1         0.4           Cannon         1         0         0         0         0         0         1         0.4           Coke         1         0         0         0         0         0         1         0.4           Cumberland         1         0         0         0         0         1         0.4           Hancock         1										
Moore         0         0         2         0         0         0         2         0.7           Putnam         2         0         0         0         0         0         0         2         0.7           Warren         2         0         0         0         0         0         0         2         0.7           Anderson         0         1         0         0         0         0         0         1         0.4           Bedford         1         0         0         0         0         0         1         0.4           Bedsoe         1         0         0         0         0         0         1         0.4           Cannon         1         0         0         0         0         0         1         0.4           Cake         1         0         0         0         0         0         1         0.4           Coffee         0         1         0         0         0         0         1         0.4           Handben         1         0         0         0         0         0         1         0.4	•									0.7%
Putnam         2         0         0         0         0         0         2         0.7           Warren         2         0         0         0         0         0         0         2         0.7           Anderson         0         1         0         0         0         0         0         1         0.4           Bedford         1         0         0         0         0         0         1         0.4           Bledsoe         1         0         0         0         0         0         1         0.4           Cannon         1         0         0         0         0         0         1         0.4           Cocke         1         0         0         0         0         0         1         0.4           Cocke         1         0         0         0         0         0         1         0.4           Cocke         1         0         0         0         0         0         1         0.4           Hamblen         1         0         0         0         0         0         1         0.4           Hardin										0.7%
Warren         2         0         0         0         0         0         0         1         0         0         0         0         1         0         0         0         0         1         0         0         0         0         0         1         0         0         0         0         0         1         0         0         0         0         0         1         0         0         0         0         0         0         1         0         0         0         0         0         0         0         1         0         0         0         0         0         0         1         0         0         0         0         0         0         1         0         0         0         0         0         1         0         0         0         0         0         1         0         0         0         1         0         0         0         0         0         1         0         0         0         0         0         1         0         0         0         0         0         0         0         0         1         0         0         0         0 <td></td> <td></td> <td></td> <td></td> <td></td> <td></td> <td></td> <td></td> <td></td> <td>0.7%</td>										0.7%
Anderson       0       1       0       0       0       0       0       1       0.4         Bedford       1       0       0       0       0       0       0       1       0.4         Bledsoe       1       0       0       0       0       0       0       1       0.4         Cannon       1       0       0       0       0       0       0       1       0.4         Calaborne       1       0       0       0       0       0       0       1       0.4         Coke       1       0       0       0       0       0       1       0.4         Coffee       0       1       0       0       0       0       0       1       0.4         Decatur       1       0       0       0       0       0       1       0.4         Handin       1       0       0       0       0       0       1       0.4         Henderson       1       0       0       0       0       0       1       0.4         Henderson       1       0       0       0       0       0 <td></td> <td></td> <td></td> <td></td> <td></td> <td></td> <td></td> <td></td> <td></td> <td>0.7%</td>										0.7%
Bedford       1       0       0       0       0       0       1       0.4         Bledsoe       1       0       0       0       0       0       0       1       0.4         Cannon       1       0       0       0       0       0       0       1       0.4         Claiborne       1       0       0       0       0       0       1       0.4         Cocke       1       0       0       0       0       0       1       0.4         Coffee       0       1       0       0       0       0       0       1       0.4         Cumberland       1       0       0       0       0       0       1       0.4         Decatur       1       0       0       0       0       0       1       0.4         Hancock       1       0       0       0       0       0       1       0.4         Henderson       1       0       0       0       0       0       1       0.4         Isefferson       1       0       0       0       0       1       0.4      Itake<										0.4%
Bledsoe       1       0       0       0       0       0       1       0.4         Cannon       1       0       0       0       0       0       0       1       0.4         Claiborne       1       0       0       0       0       0       0       1       0.4         Cocke       1       0       0       0       0       0       1       0.4         Cocke       1       0       0       0       0       0       1       0.4         Coffee       0       1       0       0       0       0       0       1       0.4         Cumberland       1       0       0       0       0       0       1       0.4         Decatur       1       0       0       0       0       0       1       0.4         Hamblen       0       1       0       0       0       0       0       1       0.4         Hardin       1       0       0       0       0       0       1       0.4         Henderson       1       0       0       0       0       0       1       0.4 </td <td></td> <td></td> <td></td> <td></td> <td></td> <td></td> <td></td> <td></td> <td></td> <td>0.4%</td>										0.4%
Cannon         1         0         0         0         0         0         0         1         0.4           Claiborne         1         0         0         0         0         0         0         0         1         0.4           Cocke         1         0         0         0         0         0         0         0         1         0.4           Coffee         0         1         0         0         0         0         0         0         1         0.4           Cumberland         1         0         0         0         0         0         0         0         1         0.4           Decatur         1         0         0         0         0         0         0         1         0.4           Hamblen         0         1         0         0         0         0         0         0         1         0.4           Hardin         1         0         0         0         0         0         0         1         0.4           Henderson         1         0         0         0         0         0         0         0         0										0.4%
Cocke       1       0       0       0       0       0       1       0.4         Coffee       0       1       0       0       0       0       0       1       0.4         Cumberland       1       0       0       0       0       0       0       1       0.4         Decatur       1       0       0       0       0       0       0       1       0.4         Hamblen       0       1       0       0       0       0       0       1       0.4         Hancock       1       0       0       0       0       0       1       0.4         Hardin       1       0       0       0       0       0       1       0.4         Henderson       1       0       0       0       0       0       1       0.4         Humphreys       0       1       0       0       0       0       0       1       0.4         Lake       0       1       0       0       0       0       0       1       0.4         Marshall       1       0       0       0       0       0 <td>Cannon</td> <td>1</td> <td>0</td> <td>0</td> <td></td> <td>0</td> <td>0</td> <td></td> <td>1</td> <td>0.4%</td>	Cannon	1	0	0		0	0		1	0.4%
Coffee         0         1         0         0         0         0         1         0.4           Cumberland         1         0         0         0         0         0         0         1         0.4           Decatur         1         0         0         0         0         0         0         1         0.4           Hamblen         0         1         0         0         0         0         0         1         0.4           Hamblen         0         1         0         0         0         0         0         1         0.4           Hancock         1         0         0         0         0         0         1         0.4           Hardin         1         0         0         0         0         0         1         0.4           Henderson         1         0         0         0         0         1         0.4           Jefferson         1         0         0         0         0         0         1         0.4           Lake         0         1         0         0         0         0         0         1         0.4 </td <td>Claiborne</td> <td>1</td> <td>0</td> <td>0</td> <td>0</td> <td>0</td> <td>0</td> <td>0</td> <td>1</td> <td>0.4%</td>	Claiborne	1	0	0	0	0	0	0	1	0.4%
Cumberland       1       0       0       0       0       0       1       0.4         Decatur       1       0       0       0       0       0       0       1       0.4         Hamblen       0       1       0       0       0       0       0       1       0.4         Hancock       1       0       0       0       0       0       1       0.4         Hardin       1       0       0       0       0       0       1       0.4         Henderson       1       0       0       0       0       0       1       0.4         Humphreys       0       1       0       0       0       0       0       1       0.4         Jefferson       1       0       0       0       0       0       1       0.4         Lake       0       1       0       0       0       0       0       1       0.4         Marshall       1       0       0       0       0       0       0       1       0.4         Williamson       1       0       0       0       0       0	Cocke	1	0	0	0	0	0	0	1	0.4%
Decatur         1         0         0         0         0         0         0         1         0.4           Hamblen         0         1         0         0         0         0         0         1         0.4           Hancock         1         0         0         0         0         0         1         0.4           Hardin         1         0         0         0         0         0         1         0.4           Henderson         1         0         0         0         0         0         1         0.4           Humphreys         0         1         0         0         0         0         0         1         0.4           Jefferson         1         0         0         0         0         0         1         0.4           Knox         1         0         0         0         0         0         1         0.4           Marshall         1         0         0         0         0         0         1         0.4           Williamson         1         0         0         0         0         0         0         1         0	Coffee	0	1	0	0	0	0	0	1	0.4%
Hamblen010000010.4Hancock100000010.4Hardin100000010.4Henderson100000010.4Humphreys010000010.4Jefferson100000010.4Knox100000010.4Lake010000010.4Marshall100000010.4Williamson100000010.4	Cumberland	1	0	0	0	0	0	0	1	0.4%
Hancock100000010.4Hardin100000010.4Henderson100000010.4Humphreys010000010.4Jefferson100000010.4Knox100000010.4Lake010000010.4Marshall100000010.4Williamson100000010.4	Decatur	1	0	0	0	0	0	0	1	0.4%
Hardin100000010.4Henderson100000010.4Humphreys010000010.4Jefferson100000010.4Knox100000010.4Lake010000010.4Marshall100000010.4Williamson100000010.4		0	1			0				0.4%
Henderson100000010.4Humphreys010000010.4Jefferson100000010.4Knox100000010.4Lake010000010.4Marshall100000010.4Williamson100000010.4										0.4%
Humphreys010000010.4Jefferson100000010.4Knox100000010.4Lake010000010.4Marshall100000010.4McNairy100000010.4Williamson100000010.4		-								0.4%
Jefferson         1         0         0         0         0         0         0         1         0.4           Knox         1         0         0         0         0         0         0         1         0.4           Lake         0         1         0         0         0         0         0         1         0.4           Marshall         1         0         0         0         0         0         1         0.4           McNairy         1         0         0         0         0         0         1         0.4           Williamson         1         0         0         0         0         0         1         0.4										0.4%
Knox100000010.4Lake010000010.4Marshall100000010.4McNairy100000010.4Williamson100000010.4										0.4%
Lake010000010.4Marshall100000010.4McNairy100000010.4Williamson100000010.4										0.4%
Marshall         1         0         0         0         0         0         0         1         0.4           McNairy         1         0         0         0         0         0         0         1         0.4           Williamson         1         0         0         0         0         0         0         1         0.4		-								0.4%
McNairy         1         0         0         0         0         0         0         1         0.4           Williamson         1         0         0         0         0         0         0         1         0.4										0.4%
Williamson 1 0 0 0 0 0 0 <b>1 0.</b> 4		-								0.4%
	•									0.4%
Totals 69 197 4 5 4 1 3 283	Williamson Totals	1 69	0 197	0 4	0 5	0 4		0 3	1 283	0.4%



#### **Cases Transferred to Adult Court**

Court	White Male	African American Male	Other Race Male	White Female	African American Female	Other Race Female	Unknown Race or Sex	Total	% of Total
Chalby	11	188	0	0	2	4	1	204	49.8%
Shelby Hamilton		28	0	0	3	1		204	49.8% 7.1%
Davidson	1	20	0	0	0	0	0	29 26	6.3%
	4 15		0 2	0		0		26 25	6.3% 6.1%
Sumner Wilson	15	7	0	0 0	0	0	1 0	25 18	4.4%
Maury	7	9	0	1	0	0 0	0	17	4.4%
Robertson	10	9	0	1	0	0	0	12	4.1% 2.9%
Gibson	3	2	0	0	0	0	0	5	1.2%
Johnson City	5	0	0	0	0	0	0	5	1.2%
Lawrence	5	0	0	0	0	0	0	5	1.2%
Montgomery	1	3	0	0	1	0	0	5	1.2%
Claiborne	4	0	0	0	0	0	0	4	1.0%
Dyer	0	4	0	0	0	0	0	4	1.0%
Putnam	4	4	0	0	0	0	0	4	1.0%
Carroll	1	0	1	1	0	0	0	3	0.7%
Cheatham	3	0	0	0	0	0	0	3	0.7%
Hardin	3	0	0	0	0	0	0	3	0.7%
Haywood	0	3	0	0	0	0	0	3	0.7%
Lauderdale	0	1	0	2	0	0	0	3	0.7%
McMinn	3	0	0	0	0	0	0	3	0.7%
Grainger	1	0	0	1	0	0	0	2	0.5%
Hamblen	0	2	0	0	0	0	0	2	0.5%
Hawkins	2	0	0	0	0	0	0	2	0.5%
Humphreys	0	2	0	0	0	0	0	2	0.5%
Knox	2	0	0	0	0	0	0	2	0.5%
Moore	0	0	2	0	0	0	0	2	0.5%
Warren	2	0	0	0	0	0	0	2	0.5%
Anderson	0	1	0	0	0	0	0	-	0.2%
Bedford	1	0	0	0	0	0	0	1	0.2%
Bledsoe	1	0	0	0	0	0	0	1	0.2%
Cannon	1	0	0	0	0	0	0	1	0.2%
Cocke	1	0	0	0	0	0	0	1	0.2%
Coffee	0	1	0	0	0	0	0	1	0.2%
Cumberland	1	0	0	0	0	0	0	1	0.2%
Decatur	1	0	0	0	0	0	0	1	0.2%
Hancock	1	0	0	0	0	0	0	1	0.2%
Henderson	1	0	0	0	0	0	0	1	0.2%
Jefferson	1	0	0	0	0	0	0	1	0.2%
Lake	0	1	0	0	0	0	0	1	0.2%
Marshall	1	0	0	0	0	0	0	1	0.2%
McNairy	1	0	0	0	0	0	0	1	0.2%
Williamson	1	0	0	0	0	0	0	1	0.2%
Totals	113	278	5	6	4	1	3	410	



# **Referral and Court Counts**

	Referral Count	% of All Referrals	Court Count	% of All Court
enses Against Persons				
Criminal Homicide	12	0.01%	11	11.2%
1st Degree Murder	22	0.01%	11	11.2%
2nd Degree Murder	2	0.00%	2	2.0%
Aggravated Rape	8	0.00%	6	6.1%
Rape of a Child	232	0.13%	50	51.0%
Aggravated Vehicular Homicide	4	0.00%	4	4.1%
Esp. Aggravated Robbery	35	0.02%	15	15.3%
Esp. Aggravated Kidnapping	12	0.01%	5	5.1%
Aggravated Robbery	439	0.25%	30	30.6%
Aggravated Kidnapping	22	0.01%	12	12.2%
Aggravated Child Abuse / Neglect	13	0.01%	6	6.1%
Aggravated Sexual Battery	163	0.09%	41	41.8%
Rape	74	0.04%	18	18.4%
Voluntary Manslaughter	1	0.00%	1	1.0%
Vehicular Homicide	11	0.01%	5	5.1%
Sexual Abuse of a Child	16	0.01%	5	5.1%
Other Sexual Offenses	300	0.17%	59	60.2%
Aggravated Assault	1,008	0.58%	77	78.6%
Robbery	207	0.12%	22	22.4%
Attempted Crime Against a Person	63	0.04%	19	19.4%
Assault	7,110	4.08%	97	99.0%
Reckless Endangerment	307	0.18%	60	61.2%
Tota	l 10,061	5.77%		
enses Against Property				
Aggravated Arson	38	0.02%	11	11.2%
Arson	98	0.06%	33	33.7%
Aggravated Burglary	1,347	0.77%	70	71.4%
Theft of Property	7,057	4.04%	96	98.0%
Vandalism	2,850	1.63%	93	94.9%
Forgery	74	0.04%	26	26.5%
Worthless Checks	7	0.00%	5	5.1%
Illegal Poss/Use of Credit/Debit Cards	80	0.05%	23	23.5%
Burglary	1,195	0.68%	88	89.8%
Unauthorized Use of a Vehicle	197	0.11%	40	40.8%
Cruelty to Animals	27	0.02%	13	13.3%
Tota	l 12,970	7.42%		



# **Referral and Court Counts**

	Referral Count	% of All Referrals	Court Count	% of All Cour
al Conduct				
Sale of Controlled Substances	380	0.22%	40	40.8%
Other Drug Offenses	1,682	0.96%	81	82.7%
Possession of Controlled Substances	3,159	1.81%	94	95.9%
Criminal Attempt	200	0.11%	16	16.3%
Carrying Weapons on School Property	480	0.28%	57	58.2%
Unlawful Carrying / Poss of a Weapon	659	0.38%	61	62.2%
Evading Arrest	795	0.46%	68	69.4%
Escape	219	0.13%	27	27.6%
Driving Under Influence (DUI)	188	0.11%	60	61.2%
Possession/Consumption of Alcohol	2,049	1.17%	91	92.9%
Resist Stop/Frisk/Halt/Arrest/Search	704	0.40%	58	59.2%
Aggravated Criminal Trespass	108	0.06%	22	22.4%
Harassment	326	0.19%	66	67.3%
Failure to Appear	304	0.17%	29	29.6%
Filing a False Police Report	183	0.10%	49	50.0%
Criminal Impersonation	224	0.13%	37	37.8%
Disorderly Conduct	5,358	3.07%	85	86.7%
Criminal Trespass	1,699	0.97%	73	74.5%
Public Intoxication	540	0.31%	63	64.3%
Gambling	133	0.08%	7	7.1%
Traffic	14,022	8.04%	97	99.0%
Local Ordinances	157	0.09%	29	29.6%
Violation of Wildlife Regulations	116	0.07%	36	36.7%
Contempt of Court	3,539	2.03%	44	44.9%
Violation of Probation	4,676	2.68%	90	91.8%
Violation of Aftercare	362	0.21%	43	43.9%
Total	42,262	24.23%		
us Offenses				
Unruly Behavior	4,258	2.44%	97	99.0%
Truancy	8,327	4.77%	96	98.0%
In-State Runaway	2,092	1.20%	81	82.7%
Out-of-State Runaway	42	0.02%	21	21.4%
Possession of Tobacco Products	3,416	1.96%	90	91.8%
Violation of a Valid Court Order	1,067	0.61%	51	52.0%
Violation of Curfew	2,811	1.61%	65	66.3%
Total	22,013	12.61%		00.070
endency/Neglect				
Sexually Abused Child	21	0.01%	8	8.2%
Physically Abused Child	50	0.03%	14	14.3%
Dependency / Neglect	12,643	7.25%	79	80.6%
Termination of Parental Rights	696	0.40%	44	44.9%
rommation of ratemativitying	030	0.7070	-1-1	



# **Referral and Court Counts**

	F	Referral Count	% of All Referrals	Court Count	% of All Court
ther Violation Proceedings					
Violation of Pretrial Diversion		239	0.14%	19	19.4%
Violation of Informal Adjustment		90	0.05%	17	17.3%
	Total	329	0.19%		
arentage					
Custody		7,587	4.35%	71	72.4%
Visitation		1,884	1.08%	61	62.2%
Paternity / Legitimation		1,888	1.08%	55	56.1%
Child Support		12,186	6.98%	46	46.9%
	Total	23,545	13.49%		
pecial Proceedings					
Judicial Review		19,164	10.98%	63	64.3%
Administrative Review		14,913	8.55%	28	28.6%
Foster Care Review		2,825	1.62%	31	31.6%
Request for Medical Treatment		205	0.12%	6	6.1%
Consent to Marry		2	0.00%	2	2.0%
	Total	37,109	21.27%		
II Other Referrals					
Other		12,772	7.32%	76	77.6%
	Total	12,772	7.32%		
Grand To	otals	174,471	100.00%		

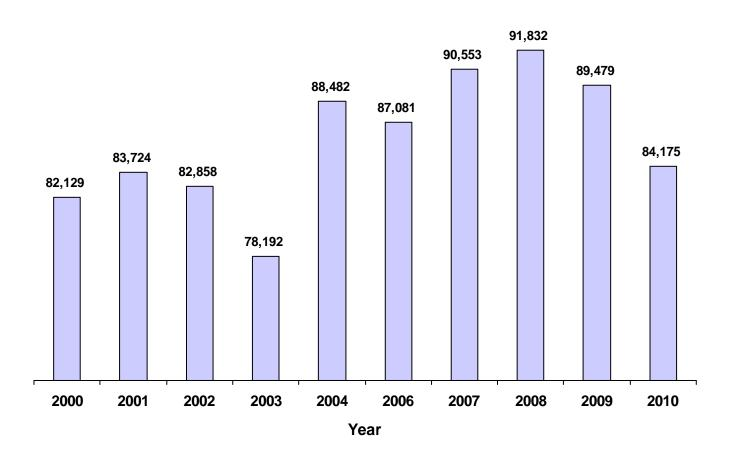


# Trends



Trends Over Time for Calendar Years 2000 - 2010

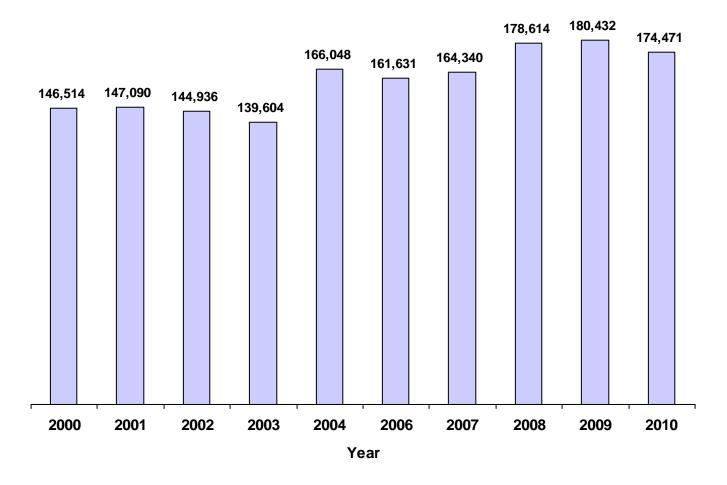
**Children Referred to Tennessee Juvenile Courts** 



Note: Calendar Year 2005 data has been omitted because not all data was available.



Trends Over Time for Calendar Years 2000 - 2010

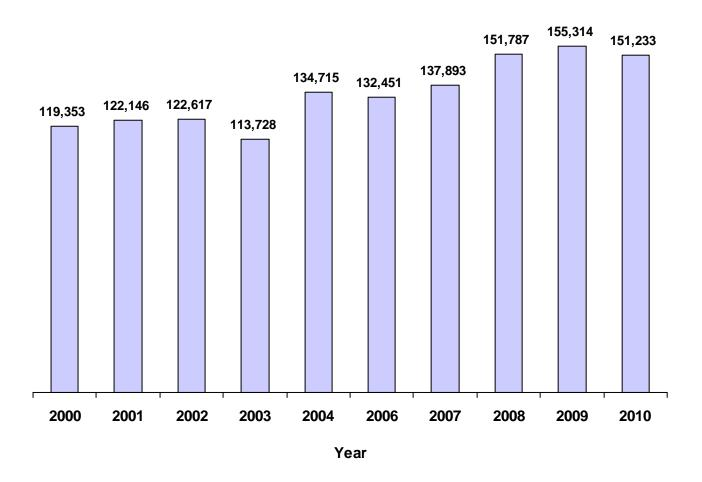


# **Referrals to Juvenile Court**

Note: Calendar Year 2005 data has been omitted because not all data was available.



Trends Over Time for Calendar Years 2000 - 2010

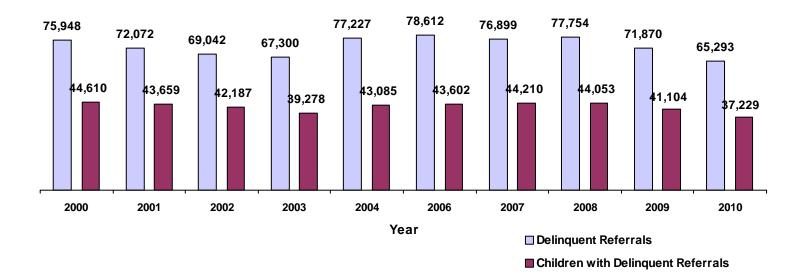


**Cases in Juvenile Court** 

Note: Calendar Year 2005 data has been omitted because not all data was available.

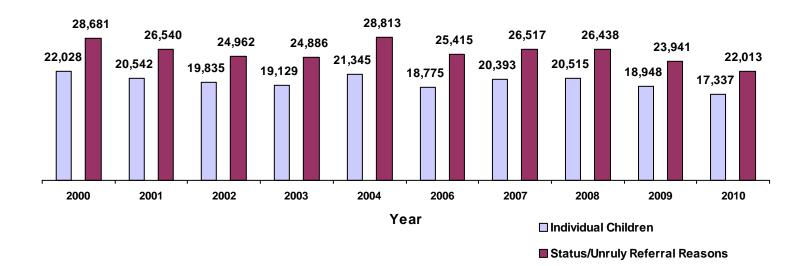


# Trends Over Time for Calendar Years 2000 - 2010



### Delinquent Referral Reasons and Individual Children Referred

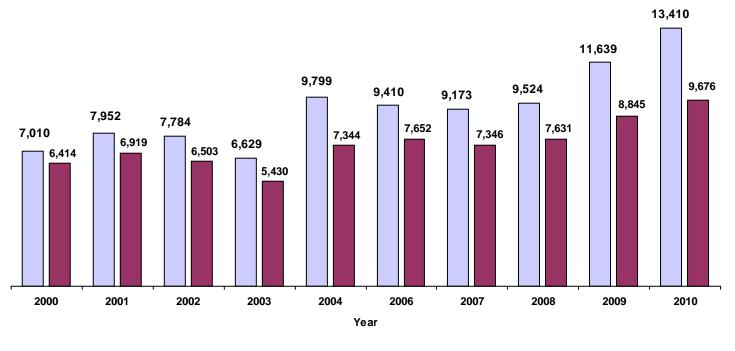
### Status/Unruly Referral Reasons and Individual Children Referred



Note: Calendar Year 2005 data has been omitted because not all data was available.



Trends Over Time for Calendar Years 2000 - 2010



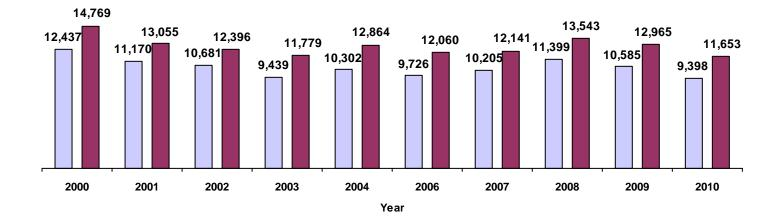
# Neglected, Dependent and Abused Referrals and Individual Children Referred

 Dependency and Neglect Referral Reasons
 Individual Children

Note: Calendar Year 2005 data has been omitted because not all data was available.

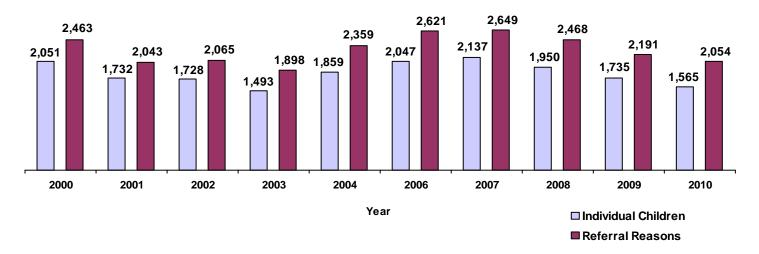


#### Trends Over Time for Calendar Years 2000 - 2010



Crime Index by Individual Children and Referrals (Homicide, Robbery, Aggravated Assault, Rape, Larceny, and Burglary)

Violent Crime Index by Individual Children and Referrals (Homicide, Robbery, Aggravated Assault, and Rape)

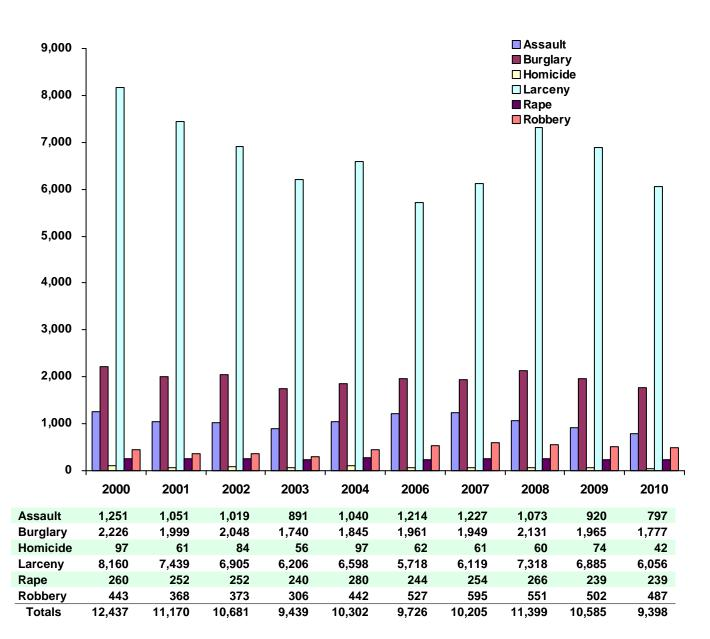


Homicide includes: Criminal Homicide, First and Second Degree Murder, Aggravated Vehicular Homicide, Vehicular Homicide
 Robbery includes: Especially Aggravated Robbery, Aggravated Robbery and Robbery
 Rape includes: Aggravated Rape, Rape of a Child and Rape
 Larceny includes: Theft of Property
 Burglary includes: Aggravated Burglary and Burglary

Note: CY 2005 data has been omitted because not all data was available.



#### Trends Over Time for Calendar Years 2000 - 2010



Children Referred for Aggravated Assault, Burglary, Homicide, Larceny, Rape, Robbery

Burglary includes: Aggravated Burglary and Burglary

Homicide includes: Criminal Homicide, First and Second Degree Murder, Aggravated Vehicular Homicide, Vehicular Homicide Larceny includes: Theft of Property

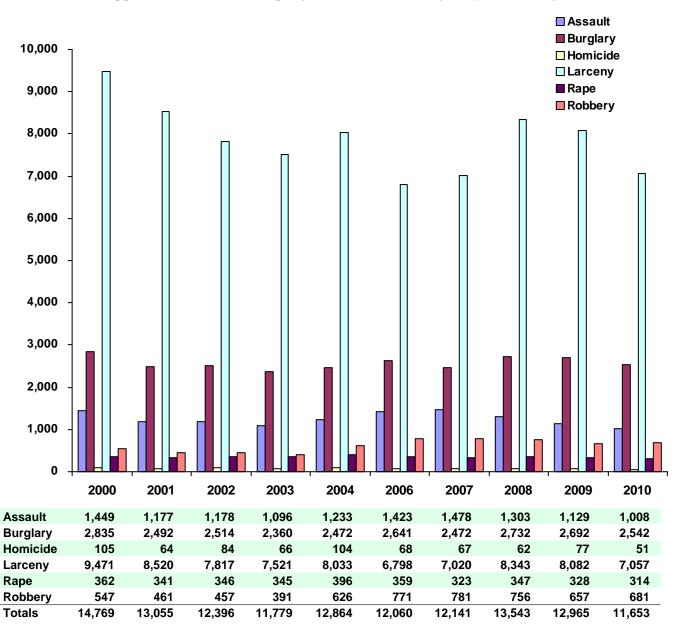
Rape includes: Aggravated Rape, Rape of a Child and Rape

Robbery includes: Especially Aggravated Robbery, Aggravated Robbery and Robbery

Note: CY 2005 data has been omitted because not all data was available.



#### Trends Over Time for Calendar Years 2000 - 2010





Burglary includes: Aggravated Burglary and Burglary

Homicide includes: Criminal Homicide, First and Second Degree Murder, Aggravated Vehicular Homicide, Vehicular Homicide Larceny includes: Theft of Property


Rape includes: Aggravated Rape, Rape of a Child and Rape

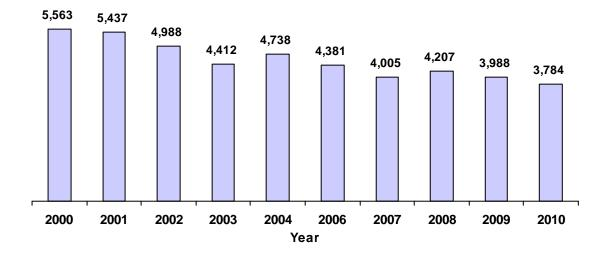
Robbery includes: Especially Aggravated Robbery, Aggravated Robbery and Robbery

Note: CY 2005 data has been omitted because not all data was available.

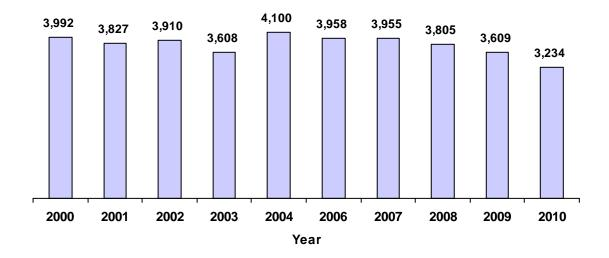


Trends Over Time for Calendar Years 2000 - 2010





Children Referred to Juvenile Court with Violation of Probation or Violation of Aftercare



Note: CY 2005 data has been omitted because not all data was available.



# Appendix



#### Top 4 Referral Reasons

(by Sex, Race, and Type)

Sex	Race	Referral Type	Referral Reason	Tota
Male	White	Delinquent	1. Traffic	7,52
Male	WINE	Demiquent	2. Violation of Probation	2,39
			3. Theft of Property	
				2,25
		Otatua	4. Assault	2,17
		Status	1. Truancy	3,19
			2. Possession of Tobacco Products	2,37
			3. Unruly Behavior	1,78
			4. Violation of Curfew	89
		Dependency and Neglect	<ol> <li>Dependency / Neglect</li> </ol>	4,38
			2. Termination of Parental Rights	24
			<ol><li>Physically Abused Child</li></ol>	2
			<ol><li>Sexually Abused Child</li></ol>	
		Other Court Action Violations	1. Violation of Pretrial Diversion	12
			2. Violation of Informal Adjustment	3
		Special Proceedings	1. Judicial Review	9,57
			2. Child Support	3,58
			3. Administrative Review	3,34
			4. Custody	2,62
		Other	1. Other	4,31
N 4 - 1 -				
Male	African American	Delinquent	1. Disorderly Conduct	2,19
			2. Assault	2,15
			3. Theft of Property	1,87
			4. Traffic	1,55
		Status	1. Truancy	1,25
			2. Violation of Curfew	97
			3. Unruly Behavior	66
			4. In-State Runaway	33
		Dependency and Neglect	1. Dependency / Neglect	1,29
			2. Termination of Parental Rights	3
			3. Physically Abused Child	
			4. Sexually Abused Child	
		Other Court Action Violations	1. Violation of Pretrial Diversion	
			2. Violation of Informal Adjustment	
		Special Proceedings	1. Administrative Review	5,15
		Opecial Troceculings	2. Child Support	2,05
			3. Judicial Review	
				1,53
		Other	4. Custody	85
		Other	1. Other	2,36
Male	Other Race	Delinquent	1. Traffic	14
			2. Theft of Property	ç
			3. Violation of Probation	ę
			4. Assault	9
		Status	1. Truancy	8
			2. Unruly Behavior	į
			3. Possession of Tobacco Products	3
			4. Violation of Curfew	3
		Dependency and Neglect	1. Dependency / Neglect	25
			2. Termination of Parental Rights	2
		Other Court Action Violations	1. Violation of Pretrial Diversion	4
		One sight Day and the set	2. Violation of Informal Adjustment	
		Special Proceedings	1. Judicial Review	37
			2. Child Support	10
			3. Custody	15
			4. Administrative Review	12
		Other	1. Other	27



#### **Top 4 Referral Reasons**

(by Sex, Race, and Type)

Sex	Race	Referral Type	Referral Reason	Tota
Female	White	Delinquent	1. Traffic	3,70
		·	2. Theft of Property	1,52
			3. Assault	1,11
			4. Contempt of Court	1,04
		Status	1. Truancy	2,72
			2. Unruly Behavior	1,25
			3. In-State Runaway	71
			4. Possession of Tobacco Products	57
		Dependency and Neglect	1. Dependency / Neglect	4,47
		Dependency and Region	2. Termination of Parental Rights	25
			3. Physically Abused Child	2
			4. Sexually Abused Child	- 1
		Other Court Action Violations	1. Violation of Pretrial Diversion	8
		Other Court Action Violations	2. Violation of Informal Adjustment	4
		Special Proceedings	1. Judicial Review	5,64
		Special Proceedings		
			2. Child Support	2,87
			3. Custody	2,49
		0.1	4. Administrative Review	2,41
		Other	1. Other	2,96
emale	African American	Delinquent	1. Assault	1,45
			2. Disorderly Conduct	1,43
			3. Theft of Property	1,14
			4. Traffic	58
		Status	1. Truancy	74
			2. Violation of Curfew	37
			3. Unruly Behavior	34
			4. In-State Runaway	28
		Dependency and Neglect	1. Dependency / Neglect	1,29
		, , ,	2. Termination of Parental Rights	
		Other Court Action Violations	1. Violation of Pretrial Diversion	
			2. Violation of Informal Adjustment	
		Special Proceedings	1. Administrative Review	3,59
		g-	2. Child Support	1,60
			3. Custody	8
			4. Judicial Review	67
		Other	1. Other	1,44
	04 5			
emale	Other Race	Delinquent	1. Traffic	9
			2. Theft of Property	-
			3. Contempt of Court	
		-	4. Violation of Probation	4
		Status	1. Truancy	7
			2. Unruly Behavior	:
			3. In-State Runaway	3
			4. Violation of Curfew	:
		Dependency and Neglect	<ol> <li>Dependency / Neglect</li> </ol>	2
			2. Termination of Parental Rights	:
		Other Court Action Violations	1. Violation of Pretrial Diversion	
			2. Violation of Informal Adjustment	
		Special Proceedings	1. Judicial Review	35
			2. Custody	10
			3. Administrative Review	14
			4. Child Support	12
		Other	1. Other	23



#### **Top 4 Referral Reasons**

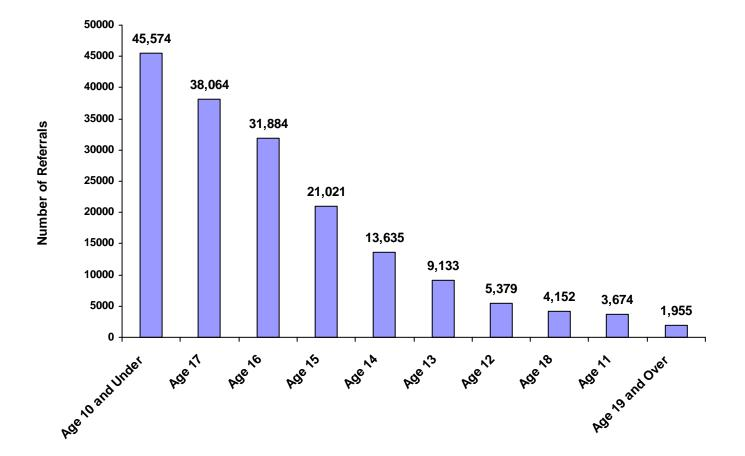
(by Sex, Race, and Type)

Sex	Race	Referral Type	Referral Reason	Total
Unknown	Unknown	Delinquent	1. Traffic	422
			2. Contempt of Court	247
			3. Violation of Probation	82
			4. Theft of Property	<b>8</b> 1
		Status	1. Truancy	256
			2. Unruly Behavior	88
			3. Violation of Curfew	71
			4. Possession of Tobacco Products	51
		Dependency and Neglect	<ol> <li>Dependency / Neglect</li> </ol>	686
			2. Termination of Parental Rights	82
			3. Physically Abused Child	1
		Other Court Action Violations	1. Violation of Pretrial Diversion	4
		Special Proceedings	1. Child Support	1,776
			2. Judicial Review	1,006
			3. Custody	483
			4. Paternity / Legitimation	235
		Other	1. Other	1,178



Referrals

(by Age)											
	White Male	African American Male	Other Race Male	White Female	African American Female	Other Race Female	Unknown Race or Sex	Total	% of Total Referrals		
Age 10 and Under	15,570	5,583	931	13,485	4,436	970	4,599	45,574	26.12%		
Age 11	1,349	619	59	966	416	47	218	3,674	2.11%		
Age 12	1,998	1,043	112	1,247	688	46	245	5,379	3.08%		
Age 13	3,018	2,280	146	2,014	1,335	95	245	9,133	5.23%		
Age 14	4,965	3,374	196	2,841	1,836	124	299	13,635	7.82%		
Age 15	7,991	5,612	251	4,240	2,271	191	465	21,021	12.05%		
Age 16	12,662	7,588	432	6,748	3,550	271	633	31,884	18.27%		
Age 17	17,042	7,975	515	7,904	3,536	274	818	38,064	21.82%		
Age 18	2,077	750	48	845	305	33	94	4,152	2.38%		
Age 19 and Over	767	417	16	360	178	8	209	1,955	1.12%		
Totals	67,439	35,241	2,706	40,650	18,551	2,059	7,825	174,471			





#### Referrals

(by Type and Age)

		White Male	African American Male	Other Race Male	White Female	African American Female	Other Race Female	Unknown Race or Sex	Total	% of Total Referrals
Delinquent										
Age 10 and Under		1,114	514	58	755	243	61	138	2,883	1.65%
Age 11		298	246	8	102	116	2	18	790	0.45%
Age 12		615	583	31	214	272	14	37	1,766	1.01%
Age 13		1,155	1,169	61	451	554	22	67	3,479	1.99%
Age 14		2,212	1,881	82	825	807	46	91	5,944	3.41%
Age 15		3,618	3,070	117	1,376	1,156	64	189	9,590	5.50%
Age 16		7,017	4,330	219	3,134	1,509	107	325	16,641	9.54%
Age 17		10,342	5,203	316	4,149	1,717	135	488	22,350	12.81%
Age 18		787	311	22	256	97	6	19	1,498	0.86%
Age 19 and Over		148	67	0	56	48	1	32	352	0.20%
	Total	27,306	17,374	914	11,318	6,519	458	1,404	65,293	37.42%
Status										
Age 10 and Under		637	182	18	565	169	13	43	1,627	0.93%
Age 11		208	58	8	122	44	4	10	454	0.26%
Age 12		352	88	16	262	68	4	18	808	0.46%
Age 13		579	226	19	450	126	12	21	1,433	0.82%
Age 14		1,083	398	24	699	225	24	52	2,505	1.44%
Age 15		1,735	661	43	1,117	303	38	93	3,990	2.29%
Age 16		2,273	1,007	76	1,371	455	52	142	5,376	3.08%
Age 17		2,458	1,002	68	1,408	451	41	154	5,582	3.20%
Age 18		86	69	4	42	16	1	8	226	0.13%
Age 19 and Over		4	4	0	2	2	0	0	12	0.01%
	Total	9,415	3,695	276	6,038	1,859	189	541	22,013	12.62%
Dependency and	Neglect									
Age 10 and Under		3,466	934	224	3,395	883	227	626	9,755	5.59%
Age 11		198	39	8	192	60	11	27	535	0.31%
Age 12		205	65	10	173	69	7	37	566	0.32%
Age 13		171	53	6	222	65	6	17	540	0.31%
Age 14		170	67	11	182	58	7	22	517	0.30%
Age 15		169	67	5	200	58	4	13	516	0.30%
Age 16		143	65	9	222	74	9	15	537	0.31%
Age 17		133	41	9	170	64	2	12	431	0.25%
Age 18		4	2	0	5	0	0	0	11	0.01%
Age 19 and Over		0	0	0	1	1	0	0	2	0.00%
	Total	4,659	1,333	282	4,762	1,332	273	769	13,410	7.69%

\* Age calculated at time of referral



#### Referrals

(by Type and Age)

		White Male	African American Male	Other Race Male	White Female	African American Female	Other Race Female	Unknown Race or Sex	Total	% of Total Referrals
Other Court Action	Violatio	ons								
Age 10 and Under		2	0	0	2	0	0	0	4	0.00%
Age 11		1	0	0	0	0	0	0	1	0.00%
Age 12		3	1	1	1	0	0	0	6	0.00%
Age 13		13	1	0	3	1	0	0	18	0.01%
Age 14		24	5	3	25	0	1	0	58	0.03%
Age 15		31	2	4	15	2	1	3	58	0.03%
Age 16		34	4	0	29	1	1	1	70	0.04%
Age 17		37	3	1	47	4	2	0	94	0.05%
Age 18		9	0	0	11	0	0	0	20	0.01%
Age 19 and Over		0	0	0	0	0	0	0	0	0.00%
	Total	154	16	9	133	8	5	4	329	0.19%
Special Proceeding	gs									
Age 10 and Under		8,907	3,273	504	7,416	2,561	515	2,991	26,167	15.00%
Age 11		533	219	28	453	160	24	124	1,541	0.88%
Age 12		681	234	50	498	236	18	112	1,829	1.05%
Age 13		923	727	53	761	491	50	101	3,106	1.78%
Age 14		1,226	850	57	936	625	36	90	3,820	2.19%
Age 15		2,061	1,555	59	1,256	613	69	120	5,733	3.29%
Age 16		2,634	1,764	102	1,693	1,350	84	102	7,729	4.43%
Age 17		3,289	1,332	84	1,781	1,114	73	99	7,772	4.45%
Age 18		879	260	10	435	152	23	36	1,795	1.03%
Age 19 and Over		460	243	6	206	88	5	154	1,162	0.67%
	Total	21,593	10,457	953	15,435	7,390	897	3,929	60,654	34.76%
All Other Referrals										
Age 10 and Under		1,444	680	127	1,352	580	154	801	5,138	2.94%
Age 11		111	57	7	97	36	6	39	353	0.20%
Age 12		142	72	4	99	43	3	41	404	0.23%
Age 13		177	104	7	127	98	5	39	557	0.32%
Age 14		250	173	19	174	121	10	44	791	0.45%
Age 15		377	257	23	276	139	15	47	1,134	0.65%
Age 16		561	418	26	299	161	18	48	1,531	0.88%
Age 17		783	394	37	349	186	21	65	1,835	1.05%
Age 18		312	108	12	96	40	3	31	602	0.35%
Age 19 and Over		155	103	10	95	39	2	23	427	0.24%
	Total	4,312	2,366	272	2,964	1,443	237	1,178	12,772	7.32%
Grand	Total	67,439	35,241	2,706	40,650	18,551	2,059	7,825	174,471	100.00%

\* Age calculated at time of referral



#### Children Under Age 18 at Time of Referral (by Court)

								()	oouny										
WM =	White Male	e				AAI	M = Afri	can Ame	rican Ma	le			N	AM =	Native A	Americ	an Male		
AM =	Asian Male	Э				MR	M = Mix	ed Race	Male				U	M =	Unknow	n Rac	e Male		
WF =	White Ferr	nale				AA	F = Afri	can Ame	rican Fe	male			N	AF =	Native A	Americ	an Fem	ale	
AF =	Asian Ferr	nale				MR	F = Mix	ed Race	Female				U	F =	Unknow	n Rac	e Fema	le	
WU =	= White Unk	nown Se	х			AA	U = Afri	can Ame	rican Un	knowr	n Sex		N	AU =	Native A	Americ	an Unkr	nown S	эх
AU =	Asian Unk	nown Sex	ĸ			MR	U = Mix	ed Race	Unknow	n Sex			U	U =	Unknow	n Rac	e Unkno	wn Se	<
Court	WM	AAM	NAM	AM	MRM	UM	WF	AAF	NAF	AF	MRF	UF	WU	AAU	NAU	AU	MRU	UU	Total
Anderson	246	13	0	2	3	8	154	9	0	1	3	16	2	0	0	0	0	1	458
Bedford	170	19	0	0	2	5	85	19	1	0	0	2	0	0	0	0	0	0	303
Benton	145	8	0	0	0	0	116	6	0	0	1	1	0	0	0	0	0	0	277
Bledsoe	72	11	0	0	1	0	47	1	0	0	7	0	0	0	0	0	0	0	139
Blount	1,293	96	3	3	40	0	1,137	96	4	4	35	3	0	0	0	0	0	0	2,714
Bradley	422	43	0	0	14	21	223	22	0	0	7	14	0	0	0	0	0	1	767
Bristol	385	28	0	0	7	2	270	13	2	1	5	0	0	0	0	0	0	1	714
Campbell	317	3	0	0	0	0	177	0	0	0	0	0	0	0	0	0	0	0	497
Cannon	110	1	0	0	1	0	60	0	0	0	1	0	0	0	0	0	0	0	173
Carroll	95	13	0	0	2	0	61	16	0	0	2	0	0	0	0	0	0	0	189
Carter	401	5	0	0	0	0	310	1	0	0	0	1	0	0	0	0	0	0	718
Cheatham	327	6	2	1	10	21	218	2	0	0	5	20	1	0	0	0	0	1	614
Chester	130	30	0	0	8	0	84	42	0	0	7	0	0	0	0	0	0	0	301
Claiborne	161	2	0	0	2	3	132	2	0	0	1	2	0	0	0	0	0	0	305
Clay	93	1	1	0	0	2	59	0	0	0	1	0	0	0	0	0	0	2	159
Cocke	463	17	1	0	15	15	400	9	1	1	10	5	0	0	0	0	0	3	940
Coffee	110	5	0	0	0	0	54	9	0	0	0	0	0	0	0	0	0	0	178
Crockett	44	13	0	0	8	0	10	6	0	0	2	0	0	0	0	0	0	0	83
Cumberland		0	0	0	1	10	111	0	0	0	0	4	0	0	0	0	0	0	321
Davidson	873	1,995	2	29	98	570	692	1,465	2	20	74	397	5	12	0	1	2	83	6,320
Decatur	70	3	0	0	6	0	44	4	0	0	4	0	0	0	0	0	0	0	131
DeKalb	116	2	0	0	0	0	46	2	0	0	0	0	0	0	0	0	0	0	166
Dickson	430	43	1	0	18	120	315	37	0	0	26	137	2	3	0	0	0	21	1,153
Dyer	224	104	0	1	0	3	123	52	0	0	2	4	0	0	0	0	0	0	513
Fayette	118 90	87	0	0	4	5 0	63 52	77 0	3	0	1 0	2	0	0	0	0	0	4	364 145
Fentress Franklin	90 128	3 11	0 0	0	0 1	0	52 72	7	0	0	0	0	0	0 0	0	0	0	0 0	219
Gibson	324	284	0	0	23	1	221	227	0	0	23	0	1	5	0	0	0	2	1,111
Giles	151	31	1	0	23 11	0	90	13	0	0	23 6	0	0	0	0	0	0	2	303
Grainger	421	3	0	0	4	0	334	1	0	0	7	0	0	0	0	0	0	0	770
Greene	302	17	0	0	3	110	142	3	1	2	0	87	0	0	0	0	0	25	692
Grundy	134	2	0	0	3	0	83	1	0	0	1	0	0	0	0	0	0	0	224
Hamblen	438	46	0	1	5	4	362	31	0	0	8	2	0	0	0	0	0	0	897
Hamilton	1,101	1,204	0	5	30	30	827	910	1	0	34	17	0	1	0	0	0	3	4,163
Hancock	8	0	0	0	0	0	8	0	0	0	0	0	0	0	0	0	0	0	16
Hardeman	115	283	1	2	3	38	69	201	0	1	5	43	3	131	0	0	0	59	954
Hardin	135	6	0	0	0	0	64	5	1	0	0	2	0	0	0	0	0	0	213
Hawkins	544	5	0	0	1	1	401	4	0	0	1	1	1	0	0	0	0	0	959
Haywood	70	318	1	0	9	0	77	290	0	0	8	1	0	0	0	0	0	0	774
Henderson	284	39	0	1	21	0	167	14	0	0	16	1	0	0	0	0	0	0	543
Henry	165	27	0	0	5	28	95	10	1	0	1	22	1	0	0	0	0	7	362
Hickman	205	1	0	0	9	1	173	4	0	0	5	1	0	0	0	0	0	0	399
Houston	42	2	0	0	2	0	15	1	0	0	1	0	0	0	0	0	0	0	63
Humphreys	202	8	0	1	15	4	142	5	1	0	11	3	0	0	0	0	0	1	393
Jackson	87	0	0	0	0	0	43	0	0	0	0	0	0	0	0	0	0	0	130
Jefferson	582	11	0	0	13	44	429	7	0	0	3	29	2	0	0	0	0	23	1,143
Johnson	242	1	0	1	0	4	143	1	0	0	1	3	1	0	0	0	0	1	398
Johnson Ci	•	97	0	3	59	15	514	72	0	3	62	21	0	0	0	0	0	6	1,575
Knox	1,678	473	2	8	73	261	1,293	376	2	7	67	220	3	2	0	0	1	60	4,526
Lake	49	19	0	0	7	0	36	18	0	0	5	1	0	0	0	0	0	2	137



#### Children Under Age 18 at Time of Referral (by Court)

WA         * Vinte Male         AAM         A AM									()	,										
MAF         = Athran         Athran         = Athran         Athran         Termate         NAF         = Athran         Athra         Athran         Athra </th <th>WM =</th> <th>White Ma</th> <th>le</th> <th></th> <th></th> <th></th> <th>AA</th> <th>AM = Afri</th> <th>can Amer</th> <th>ican Ma</th> <th>le</th> <th></th> <th></th> <th>N</th> <th>AM =</th> <th>Native A</th> <th>Americ</th> <th>an Mal</th> <th>е</th> <th></th>	WM =	White Ma	le				AA	AM = Afri	can Amer	ican Ma	le			N	AM =	Native A	Americ	an Mal	е	
AF         - A tain Fermite         MME         ME         ME         ME         UN         AAU         AAU         MAU         MU         ME         ME         ME         UN         MAU         MU         MU         ME         ME         ME         ME         ME         ME         MIME         MIME </th <th>AM =</th> <th>Asian Mal</th> <th>е</th> <th></th> <th></th> <th></th> <th>M</th> <th>RM = Mix</th> <th>ed Race I</th> <th>Male</th> <th></th> <th></th> <th></th> <th>U</th> <th></th> <th></th> <th></th> <th></th> <th></th> <th></th>	AM =	Asian Mal	е				M	RM = Mix	ed Race I	Male				U						
W1         - Attract Ametican Uniforma Sex         XAU         - Attract Ametican Uniforma Sex         XAU         - Natherasch Uniforma Sex           Corr         W1         AAM         MA         M         MR         UM         Vert of AA         N R         A         R R         A         R R         V         V         U.         Not on the second Secon		White Fer	nale				AA	AF = Afri	can Amer	ican Fe	male					Native A	Americ	an Fen	nale	
AU         = Asian Unknown         Sum         IMU         = Aktiona Have Unknown Sex         UU         = Unknown Reset Unknown Sex           Court         WM         AAM         NAM         MRM         UM         WM         AA         IS         IS         IS         UF         UF         WJ         AAU         AU RU         UU         Total           Lawerence         220         510         0	AF =	Asian Fer	nale						ed Race I	Female				U	F =	Unknow	/n Rac	e Fema	ale	
Court         WM         AAM         NAM         AM         MRM         UM         WF         AAF         NAF         AF         MRF         UF         WU         AAU         AU         MU         UU         Total           Lauderdale         290         310         0         0         1         7         0<	-											n Sex								
Lauderdale         290         310         0         0         14         8         215         258         2         0         10         7         0	AU =	Asian Unl	known Sex	C			M	RU = Mix	ed Race	Unknow	n Sex			U	U =	Unknow	/n Rac	e Unkn	own Se	ex
Lawrence32516017023590040000000113Lincoln28539000 <t< th=""><th>Court</th><th>WM</th><th>AAM</th><th>NAM</th><th>AM</th><th>MRM</th><th>UM UM</th><th>WF</th><th>AAF</th><th>NAF</th><th>AF</th><th>MRF</th><th>= UF</th><th>WU</th><th>AAU</th><th>NAU</th><th>AU</th><th>MRU</th><th>UU</th><th>Total</th></t<>	Court	WM	AAM	NAM	AM	MRM	UM UM	WF	AAF	NAF	AF	MRF	= UF	WU	AAU	NAU	AU	MRU	UU	Total
Lawrence32516017023590040000000113Lincoln28539000 <t< th=""><th></th><th></th><th></th><th></th><th></th><th></th><th></th><th></th><th></th><th></th><th></th><th></th><th></th><th></th><th></th><th></th><th></th><th></th><th></th><th></th></t<>																				
Lewis71200 <th>Lauderdale</th> <td>290</td> <td>310</td> <td>0</td> <td>0</td> <td>14</td> <td>8</td> <td>215</td> <td>258</td> <td>2</td> <td>0</td> <td>10</td> <td>7</td> <td>0</td> <td>0</td> <td>0</td> <td>0</td> <td>0</td> <td>0</td> <td>1,114</td>	Lauderdale	290	310	0	0	14	8	215	258	2	0	10	7	0	0	0	0	0	0	1,114
Linecin         283         39         0         0         0         155         23         0         <	Lawrence	325	16	0	1	7	0	235	9	0	0	4	0	0	0	0	0	0	0	597
Loudon3341000440223800	Lewis	71	2	0	0	0	0	39	1	0	0	0	0	0	0	0	0	0	0	113
Nacon         273         4         0         0         2         0         0         1         0         2         0 </th <th>Lincoln</th> <th>285</th> <th>39</th> <th>0</th> <th>0</th> <th>0</th> <th>0</th> <th>155</th> <th>23</th> <th>0</th> <th>502</th>	Lincoln	285	39	0	0	0	0	155	23	0	0	0	0	0	0	0	0	0	0	502
Nadison         142         364         0         0         1         0         80         221         0        <	Loudon	334	10	0	0		0	223	8	0	0	0	0		0	0	0	0	0	579
Marion         148         6         0         0         4         1         90         5         1         0	Macon	273	4	0	0	2	0	209	0	0	0	1	0	2	0	0	0	0	3	494
Marshall165250040119160081000<																				
Marry         496         135         0         2         26         49         353         104         0         0         22         31         8         4         0     <		-		-					-		-			-				-		
Inc         Media         1         1         1         1         1         1         1         1         1         1         1         1         1         1         1         1         1         1         1         0         0         1         1         0 </th <th></th> <th>-</th> <th></th> <th></th> <th></th> <th></th> <th></th> <th></th>														-						
McNairy103110031522000				-									-							-
Meigs         172         2         0         0         5         0         152         2         0         0         1         1         0																				
Monroe         476         11         0         0         14         2         320         8         0         0         11         1         0         <	-										-		-							
Montgomery62732457862948827215671200000031,926Morgan18700001100 <th< th=""><th></th><td></td><td></td><td></td><td></td><td></td><td></td><td></td><td></td><td></td><td></td><td></td><td></td><td></td><td></td><td></td><td></td><td></td><td></td><td></td></th<>																				
Moore         45         0         0         0         20         1         0 </th <th></th> <th>-</th> <th></th> <th>-</th> <th>-</th> <th></th> <th></th> <th></th> <th></th> <th></th> <th>-</th> <th></th> <th></th> <th>-</th> <th></th> <th></th> <th></th> <th></th> <th></th> <th></th>		-		-	-						-			-						
Morgan         187         0         0         0         1         0         111         0         0         3         0	0,																			
Obion         123         18         0         0         1         0         62         11         0         0         3         0			-								-		-	-						
Overton         125         1         0         0         2         0         95         3         0	-																			
Perry         18         3         0         0         0         5         0 <th></th> <th>-</th> <th>-</th> <th></th> <th></th> <th></th> <th>-</th> <th>-</th> <th></th> <th></th> <th>-</th> <th></th> <th>-</th> <th>-</th> <th></th> <th></th> <th></th> <th>-</th> <th></th> <th></th>		-	-				-	-			-		-	-				-		
Pickett         24         0         0         3         0         17         0         0         1         0	Perry		3	0	0		0			0	0	0	0	0		0	0	0	0	
Putnam         472         16         0         0         8         10         336         10         0         1         4         6         1         0         <		24	0	0	0	3	0	17	0	0	0	1	0	0	0	0	0	0	0	45
Rhea         26         4         0         0         1         0         37         3         0         0         1         0 <th>Polk</th> <th>50</th> <th>0</th> <th>0</th> <th>0</th> <th>0</th> <th>0</th> <th>19</th> <th>0</th> <th>69</th>	Polk	50	0	0	0	0	0	19	0	0	0	0	0	0	0	0	0	0	0	69
Roane         214         9         0         6         0         131         5         0         0         1         0	Putnam	472	16	0	0	8	10	336	10	0	1	4	6	1	0	0	0	0	0	864
Robertson         494         170         0         1         6         158         214         41         0         0         4         99         1         0         0         0         3         1,191           Rutherford         557         269         0         27         13         12         363         135         0         16         8         7         0         0         0         2         0         0         1,409           Scott         127         0	Rhea	26	4	0	0	1	0	37	3	0	0	1	0	0	0	0	0	0	0	72
Rutherford         557         269         0         27         13         12         363         135         0         16         8         7         0         0         0         2         0         0         1409           Scott         127         0 </th <th>Roane</th> <th>214</th> <th>9</th> <th>0</th> <th>0</th> <th>6</th> <th>0</th> <th>131</th> <th>5</th> <th>0</th> <th>0</th> <th>1</th> <th>0</th> <th>0</th> <th>0</th> <th>0</th> <th>0</th> <th>0</th> <th>0</th> <th></th>	Roane	214	9	0	0	6	0	131	5	0	0	1	0	0	0	0	0	0	0	
Scott       127       0 </th <th></th> <th></th> <th></th> <th></th> <th></th> <th></th> <th></th> <th></th> <th></th> <th>-</th> <th></th>										-										
Sequatchie         101         0         2         0         4         1         65         0         0         2         0         1         1,601           Shelby         1,218         6,352         3         22         80         8         827         4,032         4         12         84         6         0         0         0         0         0         1         1,601           Stewart         142         8         0         0         1         0         74         2         0         3         1         0         0         0         0         0         0         0         0         0         0         0         0         0         0         0         0         0         0         0         3         1         0         0         0         0         0         0         0         0         0         0         0																				
Sevier         832         17         1         1         20         27         656         7         5         0         16         18         0         0         0         0         1         1,601           Shelby         1,218         6,352         3         22         80         8         827         4,032         4         12         84         6         0         0         0         0         0         12,648           Smith         86         9         0         0         8         2         56         3         0         9         3         0         3         1         0         0         3         0         166         78         0         2         0         0         0         0         0         0         0         0         0         0         0         0         0         0			-	-		-	-		-		-		-	-		-		-		
Shelby       1,218       6,352       3       22       80       8       827       4,032       4       12       84       6       0       0       0       0       0       12,648         Smith       86       9       0       0       8       2       56       3       0       0       9       3       0																				
Smith       86       9       0       0       8       2       56       3       0       9       3       0 </th <th></th>																				
Stewart       142       8       0       0       10       0       74       2       0       0       3       0 <th< th=""><th>-</th><th></th><th>,</th><th></th><th></th><th></th><th></th><th></th><th>,</th><th></th><th></th><th>-</th><th></th><th></th><th></th><th></th><th></th><th></th><th></th><th></th></th<>	-		,						,			-								
Sullivan Div I       468       0       0       0       4       1       362       2       0       0       3       1       0       1       1       1       0       2       144       0       3       3       0       166       78       0       2       0 <th></th> <th></th> <th>-</th> <th>-</th> <th>-</th> <th>-</th> <th></th> <th></th> <th></th> <th></th> <th>-</th> <th>-</th> <th>-</th> <th>-</th> <th>-</th> <th>-</th> <th>-</th> <th>-</th> <th></th> <th></th>			-	-	-	-					-	-	-	-	-	-	-	-		
Sullivan Div II       530       41       1       0       2       188       423       32       2       0       5       147       0       0       0       0       0       0       1,371         Sumner       1,061       170       1       7       48       48       647       106       1       0       26       22       0       0       0       0       0       12       2,149         Tipton       281       144       0       3       3       0       166       78       0       2       0																				
Sumner         1,061         170         1         7         48         48         647         106         1         0         26         22         0         0         0         0         12         2,149           Tipton         281         144         0         3         3         0         166         78         0         2         0			-		-						-							-		
Tipton       281       144       0       3       3       0       166       78       0       2       0       <																				
Unicoi       130       0       0       1       4       115       1       0       0       1       2       0       0       0       0       0       254         Union       191       5       0       0       0       150       1       0       1       0 <th>Tipton</th> <th></th> <th>144</th> <th>0</th> <th>3</th> <th>3</th> <th>0</th> <th>166</th> <th>78</th> <th>0</th> <th>2</th> <th>0</th> <th>0</th> <th>0</th> <th>0</th> <th>0</th> <th>0</th> <th>0</th> <th>0</th> <th></th>	Tipton		144	0	3	3	0	166	78	0	2	0	0	0	0	0	0	0	0	
Union       191       5       0       0       0       150       1       0       1       0	Trousdale	91	15	0	0	3	1	61	9	0	0	6	1	1	0	0	0	0	0	188
Van Buren       42       1       0       0       0       20       0 <th< th=""><th></th><th>130</th><th>0</th><th>0</th><th>0</th><th>1</th><th>4</th><th>115</th><th>1</th><th>0</th><th>0</th><th>1</th><th>2</th><th>0</th><th>0</th><th>0</th><th>0</th><th>0</th><th>0</th><th>254</th></th<>		130	0	0	0	1	4	115	1	0	0	1	2	0	0	0	0	0	0	254
Warren       320       10       0       0       9       0       155       14       0       0       4       0 <t< th=""><th>Union</th><th>191</th><th>5</th><th>0</th><th>0</th><th>0</th><th>0</th><th>150</th><th>1</th><th>0</th><th>1</th><th>0</th><th>0</th><th>0</th><th>0</th><th>0</th><th>0</th><th>0</th><th>0</th><th>348</th></t<>	Union	191	5	0	0	0	0	150	1	0	1	0	0	0	0	0	0	0	0	348
Washington       382       2       0       0       6       0       236       2       0       1       4       0       0       0       0       0       0       0       6       633         Wayne       170       3       0       0       6       0       139       1       0       1       4       0       0       0       0       0       0       324         Weakley       171       38       0       0       5       6       163       24       0       0       1       4       0       0       0       0       0       412         Weakley       171       38       0       0       5       6       163       24       0       0       1       4       0       0       0       0       0       412         White       114       3       0       0       5       0       55       0       0       0       0       0       0       0       0       0       177         Williamson       1,038       108       0       9       26       45       615       63       0       4       17       4																				
Wayne       170       3       0       0       6       0       139       1       0       1       4       0       0       0       0       0       0       324         Weakley       171       38       0       0       5       6       163       24       0       0       1       4       0       0       0       0       0       412         White       114       3       0       0       5       0       55       0       1       0       0       0       0       1       0       1       0			-		-	-				-	-		-	-				-	-	
Weakley         171         38         0         0         5         6         163         24         0         0         1         4         0         0         0         0         0         412           White         114         3         0         0         5         0         55         0         1         0         0         0         0         0	-																			
White         114         3         0         0         5         0         55         0         1         0         0         0         0         1,966           Willson         941         269         1         2         8         73         516         120         1         3         7         23         1         1         0         0         0         0         1,966	•		-		-	-							-							
Williamson         1,038         108         0         9         26         45         615         63         0         4         17         47         12         2         0         0         1         9         1,996           Wilson         941         269         1         2         8         73         516         120         1         3         7         23         1         1         0         0         0         0         1,966																				
Wilson         941         269         1         2         8         73         516         120         1         3         7         23         1         1         0         0         0         0         1,966											-									
Totals 30,251 14,415 29 141 1,015 2,000 20,721 9,741 37 89 813 1,502 48 161 0 3 4 357 81,327																				
	Totals	30,251	14,415	29	141	1,015	2,000	20,721	9,741	37	89	813	1,502	48	161	0	3	4	357	81,327



#### Children Under Age 18 Transferred to Adult Court

(by Court)

Court	White Male	African American Male	Other Race Male	White Female	African American Female	Other Race Female	Unknown Race or Sex	Total	% of Total
Shelby	2	110	0	0	3	1	1	117	60.0%
Hamilton	0	14	0	0	0	0	0	14	7.2%
Davidson	1	11	0	0	0	0	0	12	6.2%
Maury	3	3	0	0	0	0	0	6	3.1%
Sumner	4	1	1	0	0	0	0	6	3.1%
Dyer	0	4	0	0	0	0	0	4	2.1%
Gibson	2	2	0	0	0	0	0	4	2.1%
Montgomery	0	2	0	0	1	0	0	3	1.5%
Haywood	0	2	0	0	0	0	0	2	1.0%
Lawrence	2	0	0	0	0	0	0	2	1.0%
McMinn	2	0	0	0	0	0	0	2	1.0%
Moore	0	0	2	0	0	0	0	2	1.0%
Robertson	1	1	0	0	0	0	0	2	1.0%
Wilson	1	1	0	0	0	0	0	2	1.0%
Anderson	0	1	0	0	0	0	0	1	0.5%
Bledsoe	1	0	0	0	0	0	0	1	0.5%
Cannon	1	0	0	0	0	0	0	1	0.5%
Carroll	0	0	0	1	0	0	0	1	0.5%
Cheatham	1	0	0	0	0	0	0	1	0.5%
Coffee	0	1	0	0	0	0	0	1	0.5%
Grainger	0	0	0	1	0	0	0	1	0.5%
Hamblen	0	1	0	0	0	0	0	1	0.5%
Hardin	1	0	0	0	0	0	0	1	0.5%
Humphreys	0	1	0	0	0	0	0	1	0.5%
Jefferson	1	0	0	0	0	0	0	1	0.5%
Lake	0	1	0	0	0	0	0	1	0.5%
Lauderdale	0	0	0	1	0	0	0	1	0.5%
Marshall	1	0	0	0	0	0	0	1	0.5%
McNairy	1	0	0	0	0	0	0	1	0.5%
Putnam	1	0	0	0	0	0	0	1	0.5%
Warren	1	0	0	0	0	0	0	1	0.5%
Totals	27	156	3	3	4	1	1	195	

\* Based on age at time of case disposition



#### Cases for Children Under Age 18 Transferred to Adult Court

Court	White Male	African American Male	Other Race Male	White Female	African American Female	Other Race Female	Unknown Race or Sex	Total	% of Total
Shelby	3	150	0	0	3	1	1	158	57.7%
Hamilton	0	23	0	0	0	0	0	23	8.4%
Davidson	1	19	0	0	0	0	0	20	7.3%
Maury	5	7	0	0	0	0	0	12	4.4%
Sumner	6	2	2	0	0	0	0	10	3.6%
Wilson	2	3	0	0	0	0	0	5	1.8%
Dyer	0	4	0	0	0	0	0	4	1.5%
Gibson	2	2	0	0	0	0	0	4	1.5%
Hardin	3	0	0	0	0	0	0	3	1.1%
Haywood	0	3	0	0	0	0	0	3	1.1%
Montgomery	0	2	0	0	1	0	0	3	1.1%
Putnam	3	0	0	0	0	0	0	3	1.1%
Hamblen	0	2	0	0	0	0	0	2	0.7%
Humphreys	0	2	0	0	0	0	0	2	0.7%
Lauderdale	0	0	0	2	0	0	0	2	0.7%
Lawrence	2	0	0	0	0	0	0	2	0.7%
McMinn	2	0	0	0	0	0	0	2	0.7%
Moore	0	0	2	0	0	0	0	2	0.7%
Robertson	1	1	0	0	0	0	0	2	0.7%
Anderson	0	1	0	0	0	0	0	1	0.4%
Bledsoe	1	0	0	0	0	0	0	1	0.4%
Cannon	1	0	0	0	0	0	0	1	0.4%
Carroll	0	0	0	1	0	0	0	1	0.4%
Cheatham	1	0	0	0	0	0	0	1	0.4%
Coffee	0	1	0	0	0	0	0	1	0.4%
Grainger	0	0	0	1	0	0	0	1	0.4%
Jefferson	1	0	0	0	0	0	0	1	0.4%
Lake	0	1	0	0	0	0	0	1	0.4%
Marshall	1	0	0	0	0	0	0	1	0.4%
McNairy	1	0	0	0	0	0	0	1	0.4%
Warren	1	0	0	0	0	0	0	1	0.4%
Totals	37	223	4	4	4	1	1	274	

\* Based on age at time of case disposition



# Glossary



Abuse	When a child is suffering from, has sustained, or may be in immediate danger of suffering from or sustaining a wound; injury; disability; or physical or mental condition caused by brutality, neglect, or other action or inaction of a parent, relative, guardian, or caretaker.
Adoptive Parent	"Adoptive parent(s)" means the person(s) who have been made the legal parents of a child by the entry of an order of adoption under this part or under the provisions of the laws of any state, territory or foreign country. T.C.A. § 36-1-102(7).
Adjudication	Judicial fact finding determination (judgment) of a case (e.g., guilty or not guilty).
Aftercare	The supervision given to a child for a limited period of time after they are released from commitment to a state agency.
Biological Parent	Person, either man or woman, who physically or genetically conceived the child who is the subject of an adoption or termination proceedings.
Burglary	The unlawful entry of a structure to commit a felony or a theft.
CASA	Court Appointed Special Advocate (usually volunteers) who serve to ensure that the needs and interests of a child in child protection judicial proceedings are fully protected.
CSA	Community Service Agency (CSA): Quasi- governmental agencies which contract with the Department of Children's Services to provide needed services to families and children within the community. Each region within the Department of Children's Services is served by a different CSA.
Case	All Referral Reasons/Charges reported to the court (via complaint, petition, motion, etc.) on a given day for a given child.



Child(ren)	"Child" or "children" means any person or persons under eighteen (18) years of age. T.C.A. § 36-1- 102(13). A person 18 years or older may not be committed to or remain in the custody of the Department of Children's Services by virtue of being adjudicated dependent and neglected or unruly. T.C.A. § 37-1-102(4)(C).
Commitment	A decision by the judge that a child should be sent to a state agency for monitoring or care of the child.
Contempt of Court	A willful disobedience of a court order or willful interference with the administration of justice.
Court	Chancery, circuit, or general sessions court, including juvenile, probate and criminal court. Often the term court is used interchangeably with judge or magistrate, as in the statement, "The lawyer presented evidence to the Court".
Crime Index	Includes homicide, robbery, aggravated assault, rape, larceny and burglary.
Custody	Control and actual physical care of the child; includes the right and responsibility to provide for physical, mental, moral and emotional well being of the child. Custody does not exist by virtue of mere physical possession of the child. T.C.A. § 37-1-102(8).
DCS	The Tennessee Department of Children's Services.
Delinquency	Acts or conduct in violation of criminal law.
Delinquent Act	An act committed by a juvenile that, if committed by an adult, would require prosecution in a criminal court. Because the act is committed by a juvenile it falls within the jurisdiction of the juvenile court.
Dependency Case	Those cases covering neglect or inadequate care on the part of a parent or guardian, such as abandonment or desertion; abuse or cruel treatment; improper or inadequate conditions in the home; and insufficient care or support resulting from death, absence, or physical or mental incapacity of the parent(s).



Detention	The placement of youth in a restrictive facility between referral to court and the first court hearing (Detention Hearing). Also, a youth may be placed in a detention facility at different points as a case progresses through the juvenile justice system.
Disposition	Definitive action taken or treatment plan decided upon regarding a particular case. (e.g., a course of treatment and rehabilitation).
Disposition Date	The date that the disposition (outcome) or the informal adjustment of each referral took place. This is the date on which all reports produced by TCJFCJ are based.
Foster Care	The temporary placement of a child in the custody of the Department of Children's Services or any agency or institution, whether public or private, for care outside the home of a parent or relative, by blood or marriage, of the child, whether the placement is by court order, voluntary placement agreement, surrender of parental rights or otherwise. T.C.A. § 37-1-102 (b)(15).
Forest Care Review Board	A board of citizen volunteers appointed by the juvenile court to periodically review foster care cases. The board serves the quasi-judicial function of advising the court concerning the status of the permanency process of each child in foster care. Depending on the jurisdiction, the board may review the cases of a delinquent or status offender in addition to abused and neglected children.
Foster Parent	"Foster parent" means, for purposes other than Kinship Foster Care Program as defined in T.C.A. § 37-2-414, a person who has been trained and approved by the department or licensed child-placing agency to provide full-time temporary out-of-home care at a private residence for a child or children who have been placed in foster care, or in the case of a child or children placed for adoption, a person who has provided care for the child or children for a period of six (6) months or longer in the absence of a power of attorney or court order. T.C.A. § 37-1-102(b)(16).



Guardian	"Guardian(s)" or "co-guardian(s)" means a person or persons or an entity, other than the parent of a child, appointed by a court or defined by law specifically as "guardian" or "co-guardian" or "conservator" to provide supervision, protection for and care for the person or property, or both, of a child or adult. T.C.A. § 36-1- 102(24)(A).
Guardian Ad Litem	In juvenile court, an attorney appointed by the court to represent the best interests of a child. See Tennessee Supreme Court Rule 40.
Informal Adjustment	A non-judicial procedure whereby the juvenile court staff, subject to court approval, makes the decision to attempt to remedy the situation alleged in the referral by giving counsel and advice to the parent(s) and child. This is a voluntary agreement in which no official finding of fact is made. Informal adjustments may be initiated with or without a petition.
Institution	Juvenile correctional or rehabilitation center.
Intake	Initial processing department that screens all referred cases. The intake department may decide to dismiss the case for lack of legal sufficiency or to resolve the matter formally or informally.
Judge	An elected or appointed person/individual presiding over the juvenile court proceedings.
Jurisdiction	The power and authority of a court to hear a case or controversy, and the power to render a decision or judgment.
Juvenile	Any individual under the chronological age of eighteen (18) who has not been previously transferred to adult court.
Juvenile Court	Court dealing with juveniles, includes general sessions courts and some chancery courts in Tennessee except in those counties and municipalities in which special juvenile courts are provided by law.
Larceny/Theft	The unlawful taking, carrying, leading, or riding away of property from the possession of another.



Magistrate	An individual, licensed to practice law in Tennessee, who is appointed by the judge to hear cases. A magistrate has the same authority as the judge to issue any and all process. The magistrate in the conduct of the proceedings has the powers of a trial judge. T.C.A. § 37-1-107.
Motion	Oral or written request made before, during, or after court hearings on which a court issues a ruling or order.
Paternity	Determination of who is the father of a child.
Petition	A document filed in a juvenile court alleging that a juvenile is a delinquent or status offender, or on the child's behalf and asking that the court assume jurisdiction over the juvenile, or juvenile's case.
Pretrial Diversion	A procedure similar in nature to informal adjustment, with no official finding as to guilt, except that a judge or magistrate must approve any agreement.
Probation	Supervision of the child to monitor behavior after finding of guilt.
Referee/Magistrate	An individual, licensed to practice law in Tennessee, who is appointed by the judge to hear cases. A referee/magistrate has the same authority and powers as the judge to issue process and conduct proceedings.
Referral Date	The date the child was referred to the court on the current referral reason/charges.
Referral Source	The agency or individual filing a complaint with intake that initiates court proceedings.
Retired or Nolle Prosequi	When a case is retired after having remained open due to some condition, or the prosecuting attorney makes a formal entry on record that he/she will not prosecute the case further (nolle prosequi means unwilling to pursue).
Review Hearing	Held by the juvenile court to review dispositions and to determine the need to maintain placement in out-of-home care and/or jurisdiction of a child.



Robbery	The taking or attempting to take anything of value from the care, custody, or control of a person or persons by force or threat of force or violence and/or by putting the victim in fear.
Status/Unruly Offenses	Includes acts or types of conduct that are offenses only when committed or engaged in by a juvenile; these can only be adjudicated by a juvenile court.
Termination of Parental Rights	A legal proceeding forever severing all legal rights and obligations of the parent so that others may adopt the child.
Truant	A child who willfully and unjustifiably fails to attend school when attendance is required by law.
Violent Crime Index	Includes referrals for homicide, robbery, forcible rape and aggravated assault.
YSO	Youth Services Officer. An official of the court whose duties include, but are not limited to, juvenile court intake, pre-hearing investigations, referral, supervision, detention screenings, counseling, and/or record keeping.

